60th

Annual Report

2022 - 2023

Regd. Office: Manipal House, Manipal – 576 104, Karnataka



Directors: Registered Office:

Sri T. ASHOK PAI MANIPAL HOUSE MANIPAL - 576 104 Sri T. RAJESH PAI (KARNATAKA STATE) Sri NAGARAJ ACHAR

CIN: U45201KA1961PLC001430 Sri KRISHNARAJ RAO Phone: 0820-2575949 Fax: 2575910 Email: milmanipal@msn.com

www.manipalindustries.in

Technical Director

Units: Sri T HARISH PAI

GENERAL CONSTRUCTION COMPANY

WESTERN ROADWAYS MARKETING DIVISION

Registrar and Share Transfer Agent:

NSDL Database Management Ltd. 4th Floor, Trade World,

A Wing, Kamala Mills Compound Senapati Bapat Marg,

Lower Parel, Mumbai - 400 013

ISIN	ISIN Description
IN90BKI01018	PARTLY PAID-UP EQUITY SHARES

INE0BKI01010 | FULLY PAID-UP **EQUITY SHARES**

Branches:

MANGALORE UDUPI

Bankers:

CANARA BANK HDFC BANK LTD. MANIPAL CO-OPERATIVE BANK LTD. AXIS BANK LTD. KARNATAKA BANK LTD.

Auditors:

M/s PAI NAYAK & ASSOCIATES **Chartered Accountants** Raai Towers Near City Bus Stand UDUPI - 576 101

NOTICE

NOTICE is hereby given that the 60th ANNUAL GENERAL MEETING of the members of MANIPAL INDUSTRIES LTD, will be held on Friday, the 29th September, 2023 at 4.00 p.m. at the Company's Regd. Office: "Manipal House", Manipal – 576 104 Udupi District, Karnataka to transact the following business:

ORDINARY BUSINESS

- To receive, consider and adopt the Audited Balance Sheet as at March 31, 2023 and Statement of Profit and Loss for the year ended on that date and the Reports of the Board of Directors and Auditors thereon.
- To appoint a Director in place of Sri T Ashok Pai (DIN: 00104379) Director who retires by rotation and being eligible, offers himself reappointment.
- To appoint a Director in place of Sri Krishnaraj Rao (DIN: 02677442) Director who retires by rotation and being eligible, offers himself for reappointment.

SPECIAL BUSINESS

4. To consider and, if thought fit, to pass with or without modification, the following resolution, as a Ordinary Resolution:

"RESOLVED THAT in partial modification of resolution passed in this regard by the members of the Company at 57th Annual General Meeting held on 30th September, 2020 and pursuant to the provisions of Section 196, 197, 198 read with Schedule V and other applicable provisions, if any, of the Companies Act, 2013 and the Companies (Appointment and Remuneration of Managerial Personnel) Rules, 2014 ('the Act'), the consent of the members be and is hereby accorded for revision in remuneration of Mr. T Harish Pai, (DIN: 00332817) Whole Time Director in the designation of "Technical Director" with effect from 1st April, 2023 for the remaining period of his tenure ending on 31st December, 2024.

RESOLVED FURTHER THAT the remuneration payable to Mr. T Harish Pai, Whole-time Director with effect from 1st April, 2023 shall be as under:

Salary: ₹1,50,000/- p.m. with effect from 1st April, 2023 and annual/periodical increments will be subject to the approval of the Board of Directors.

RESOLVED FURTHER THAT except for the aforesaid revision in salary, all other terms and conditions of his appointment as Whole Time Director of the Company, as approved by the resolution passed at the 57th Annual General Meeting of the Company held on 30th September, 2020 shall remain unchanged.

RESOLVED FURTHER THAT the Board of Directors be and are hereby authorised to do all such acts, deeds and things, to enter into such agreement(s), deed(s) of amendment(s) or any such document(s), as the Board may, in its absolute discretion, consider necessary, expedient or desirable including power to sub-delegate, in order to give effect to this resolution."

By Order of the Board

Registered Office: 'Manipal House' Manipal 576 104 28th August, 2023 Sd/-(T. Harish Pai) Technical Director DIN: 00332817

NOTES:

- Pursuant to MCA Circular No.14/2020 dated April 08, 2020, the facility to appoint proxy to attend and cast vote for the members is not available for this AGM. However, in pursuance of Section 112 and Section 113 of the Companies Act, 2013, representatives of the members such as the President of India or the Governor of a State or body corporate can attend the AGM
- The Register of Members and Share Transfer Books of the Company will remain closed from 23.09.2023 to 29.09.2023 (both the days inclusive).
- 3. Corporate Members intending to send their authorised representatives to attend the Meeting pursuant to Section 113 of the Companies Act, 2013 are requested to send to the Company, a certified copy of the relevant Board Resolution together with their respective specimen signatures authorising their representative(s) to attend and vote on their behalf at the Meeting.
- 4. The Ministry of Corporate Affairs ('MCA') has notified provisions relating to unpaid / unclaimed dividend under Sections 124 and 125 of Companies Act, 2013 and Investor Education and Protection Fund (Accounting, Audit, Transfer and Refund) Rules, 2016. As per these Rules, dividends which are not encashed/claimed by the shareholder for a period of seven consecutive years shall be transferred to the Investor Education and Protection Fund (IEPF) Authority. The new IEPF Rules mandate the companies to transfer the shares of shareholders whose dividends remain unpaid/unclaimed for a period of seven consecutive years to the demat account of IEPF Authority. Hence, the Company urges all the shareholders to encash/claim their respective dividend during the prescribed period. The details of the unpaid/unclaimed dividend amounts lying with the Company as on September 30, 2022 are available on Ministry of Corporate Affairs' website. The shareholders whose dividend / shares as transferred / may transfer to the IEPF Authority can claim their shares from the Authority by following the Refund Procedure as detailed at the website of IEPF Authority http://iepf.gov.in/IEPFA/refund.html. Members

who have not encashed their dividend pertaining to Financial Year 2015-16 onwards are requested to write to the Company immediately claiming dividends declared by the Company. Members are requested to contact the Company at its Registered Office Address to encash the unclaimed dividend.

5. Members seeking any information with regard to the Accounts are requested to write to the Company at an early date, so as to enable the Management to keep the information ready at the meeting.

The instructions for shareholders voting electronically are as under:

- (i) The voting period begins on 26.09.2023 at 9.30 a.m. and ends on 28.09.2023 at 5.00 p.m. During this period shareholders' of the Company, holding shares either in physical form or in dematerialised form, as on the cut-off date (record date) of 22.09.2023 may cast their vote electronically. The e-voting module shall be disabled by CDSL for voting thereafter.
- (ii) Shareholders who have already voted prior to the meeting date would not be entitled to vote at the meeting venue.
- (iii) The shareholders should log on to the e-voting website www.evotingindia.com.
- (iv) Click on Shareholders.
- (v) Now Enter your User ID
 - a. For CDSL: 16 digits beneficiary ID,
 - b. For NSDL: 8 Character DP ID followed by 8 Digits Client ID.
 - c. Members holding shares in Physical Form should enter Folio Number registered with the Company.
- (vi) Next enter the Image Verification as displayed and Click on Login.
- (vii) If you are holding shares in demat form and had logged on to www.evotingindia.com and voted on an earlier voting of any company, then your existing password is to be used.
- (viii) If you are a first time user follow the steps given below:

For Members holding shares in Demat Form and Physical Form
Enter your 10 digit alpha-numeric PAN issued by Income Tax Department (Applicable for both demat shareholders as well as physical shareholders) Members who have not updated their PAN with the Company/Depository Participant are requested to use the first two letters of their name and the 8 digits of the sequence number in the PAN field. In case the sequence number is less than 8 digits enter the applicable number of 0's before the number after the first two characters of the name in CAPITAL letters. Eg. If your name is Ramesh Kumar with sequence number 1 then enter RA00000001 in the PAN field.
Enter the Dividend Bank Details or Date of Birth (in dd/mm/yyyy format) as recorded in your demat account or in the company records in order to login. If both the details are not recorded with the depository or company please enter the member id / folio number in the Dividend Bank details field as mentioned in instruction (iv).

- (ix) After entering these details appropriately, click on "SUBMIT" tab.
- (x) Members holding shares in physical form will then directly reach the Company selection screen. However, members holding shares in demat form will now reach 'Password Creation' menu wherein they are required to mandatorily enter their login password in the new password field. Kindly note that this password is to be also used by the demat holders for voting for resolutions of any other company on which they are eligible to vote, provided that company opts for e-voting through CDSL platform. It is strongly recommended not to share your password with any other person and take utmost care to keep your password confidential.
- (xi) For Members holding shares in physical form, the details can be used only for e-voting on the resolutions contained in this Notice.
- (xii) Click on the EVSN for the relevant < Company Name > on which you choose to vote.
- (xiii) On the voting page, you will see "RESOLUTION DESCRIPTION" and against the same the option "YES/NO" for voting. Select the option YES or NO as desired. The option YES implies that you assent to the Resolution and option NO implies that you dissent to the Resolution.
- (xiv) Click on the "RESOLUTIONS FILE LINK" if you wish to view the entire Resolution details.
- (xv) After selecting the resolution you have decided to vote on, click on "SUBMIT". A confirmation box will be displayed. If you wish to confirm your vote, click on "OK", else to change your vote, click on "CANCEL" and accordingly modify your vote.
- (xvi) Once you "CONFIRM" your vote on the resolution, you will not be allowed to modify your vote.
- (xvii) You can also take a print of the votes cast by clicking on "Click here to print" option on the Voting page.
- (xviii) If a demat account holder has forgotten the login password then Enter the User ID and the image verification code and click on Forgot Password & enter the details as prompted by the system.
- (xix) Shareholders can also cast their vote using CDSL's mobile app m-Voting available for android based mobiles. The m-Voting app can be downloaded from Google Play Store. Apple and Windows phone users can download the app from the App Store and the Windows Phone Store respectively. Please follow the instructions as prompted by the mobile app while voting on your mobile.
- (xx) Note for Non-Individual Shareholders and Custodians
 - Non-Individual shareholders (i.e. other than Individuals, HUF, NRI etc.) and Custodian are required to log on to www.evotingindia.
 com and register themselves as Corporates.

- A scanned copy of the Registration Form bearing the stamp and sign of the entity should be emailed to helpdesk.evoting@cdslindia.com
- After receiving the login details a Compliance User should be created using the admin login and password. The Compliance User would be able to link the account(s) for which they wish to vote on.
- The list of accounts linked in the login should be mailed to helpdesk.evoting@cdslindia.com and on approval of the accounts they
 would be able to cast their vote.
- A scanned copy of the Board Resolution and Power of Attorney (POA) which they have issued in favour of the Custodian, if any, should be uploaded in PDF format in the system for the scrutinizer to verify the same.
- (xxi) In case you have any queries or issues regarding e-voting, you may refer the Frequently Asked Questions ("FAQs") and e-voting manual available at www.evotingindia.com, under help section or write an email to helpdesk.evoting@cdslindia.com.
- Members holding shares in single name and in physical form are advised to make a nomination in Form SH-13 in respect of their shareholding in the Company.

Explanatory Note pursuant to Section 102(1) of the Companies Act, 2013. Item No. 4

The following Explanatory Statements, as required under Section 102 of the Companies Act, 2013, set out all material facts relating to the business under Item No. 4 of the accompanying Notice dated 28.08.2023.

Mr. T Harish Pai, (DIN: 00332817) was appointed as Whole-time Director of the Company in the designation of Technical Director with effect from 01.01.2020 for a period of 5 years at the 57th Annual General Meeting of the shareholders held on 30th September, 2020.

Taking into consideration the increased business activities of the Company coupled with higher responsibilities cast on Mr. T Harish Pai, the Board of Directors of the Company, at its meeting held on 15th March, 2023, has approved the proposal to increase the salary of Mr. T Harish Pai, Whole-time Director, subject to the approval of shareholders, as set out in the resolution being item No. 4 of the accompanying notice w.e.f. 01st April, 2023 for the remaining period of his tenure i.e. upto 31st December, 2024.

Minimum Remuneration: Where in any financial year, during the currency of the tenure of Mr. T Harish Pai as Whole-time Director, the Company has no profits or its profits are inadequate, the Company will pay remuneration to him by way of salary, perquisites and allowances as specified in the resolution being item No. 4 of the accompanying notice as minimum remuneration, subject to the limits and conditions as prescribed under Schedule V of the Companies Act, 2013, as may be amended from time to time.

Out of abundant caution and in view of the relevant extant provisions of law relating to managerial remuneration, the Company is complying with the provisions of Section II of Part II of Schedule V of the Companies Act, 2013 which prescribes that in case of no profits or inadequate profits, the remuneration can be paid by the Company to its managerial personnel as minimum remuneration within the limits arrived at in accordance with the requirements of the said section II, subject to the following:

- (i) The payment of remuneration is approved by a resolution passed by the Board of Directors.
- (ii) There is no default in repayment of any of its debts or interest payable thereon.

The Board of Directors at its meeting held on 15th March, 2023 has already approved the above remuneration payable to Mr. T Harish Pai, Whole-time Director of the Company. Further, the Company has not made any default in repayment of any of its debts or interest payable thereon.

The proposed revision in remuneration above is well in conformity with the relevant provisions of the Companies Act, 2013, read with Schedule V to the said Act and hence approval of Central Government is not required for the above revision in remuneration.

Except for the aforesaid revision in salary, all other terms and conditions of his appointment as Whole-time Director of the Company as approved by the members of the Company shall remain unchanged.

The Board recommends the Ordinary Resolution set out at Item No. 4 of the accompanying Notice for the approval by the Members.

Sri T Harish Pai, Technical Director is concerned/interested in the resolution in so far as it entitles him to salary, commission and other perquisites referred to in the resolution.

Sri T Rajesh Pai, brother of Sri T Harish Pai is also deemed to be concerned/interested in the resolution.

By Order of the Board

Registered Office: 'Manipal House' Manipal 576 104 28th August, 2023

Sd/-(T. Harish Pai) Technical Director DIN: 00332817

BOARD'S REPORT

To,

The Members.

Your Directors have pleasure in presenting their 60th Annual Report on the business and operations of the Company and the accounts for the Financial Year ended March 31, 2023.

1. Financial summary or highlights/Performance of the Company

A. The following table brings out the standalone financial performance of the Company during the F.Y. 2022-23:.

(₹ in Hundreds)

Particulars	2022-23	2021-22
Total Revenue	5593836.86	4136113.63
Profit before Finance Costs and Depreciation	89720.38	75981.74
Finance Costs	11587.26	6464.38
Depreciation	8682.48	7031.11
Net Profit before Tax	69450.64	62486.25
Provision for Current Tax & Deferred Tax	17285.15	20231.90
Net Profit after Tax	52165.49	42254.35
Balance of Profit brought forward	871919.57	829665.23
Balance available for appropriation	924085.06	871919.57
Dividend paid on Equity Shares	0	0
Surplus carried to Balance Sheet	924085.06	871919.57

B. The following table brings out the consolidated financial performance of the Company during the F.Y. 2022-23:. (₹ in Hundreds)

Particulars	2022-23	2021-22
Total Revenue	5593836.86	4136113.64
Profit before Finance Costs and Depreciation	89683.30	75938.04
Finance Costs	11587.26	6464.39
Depreciation	8682.48	7031.11
Net Profit before Tax	69413.56	62442.54
Provision for Current Tax & Deferred Tax	17285.15	20231.90
Net Profit ater Tax	52128.41	42210.64
Profit (Loss) from Associate Company	344.73	(1752.07)
Profit for the year (consolidated)	52473.14	40458.57
Balance of Profit brought forward	888629.96	848171.39
Balance available for appropriation	941103.10	888629.96
Dividend paid on Equity Shares	0	0
Surplus carried to Balance Sheet	941103.10	888629.96

2. Brief description of the Company's working during the year/State of Company's affair:

Standalone:

The divisions have not generated expected quantum of profit during the year under report due to competition in the market and increase in expenditure and also due to exceptional expenditure during the year. The Profit before Exceptional and Extra-ordinary Items, Tax and provisions is ₹69450.64 Hundreds in comparison with ₹79332.54 Hundreds in the immediate previous year.

Consolidated:

As per the Consolidated financial statements the Profit before Tax is ₹69413.56 Hundreds in comparison with ₹62442.54 Hundreds in the immediate previous year.

3. Change in the nature of business, if any:

The Company's nature of business is not changed.

4. Dividend:

Your directors have not recommended any dividend this year also in order to strengthen the reserves of the Company.

5. Share Capital:

The paid up Share Capital as on 31st March, 2023 was ₹174219.60 Hundreds. Further, the Company has not issued any shares and also no shares have been issued with differential voting rights. It has neither issued employee stock options nor sweat equity shares and does not have any scheme to fund its employees to purchase the shares of the Company.

6. Dematerialisation of Shares

Your Company's ISIN Number(s) for extending the shareholders an option of holding their investment in the Company through Demat form are INE0BKI01010 (for fully paid shares) and IN90BKI01018 (for partly paid shares). The Company has also appointed M/s NSDL Database Management Limited (NDML), as Share transfer Agents for electronic segment. The Shareholders are advised to approach the Depository Participants (DPs) which is linked to National Securities Depository Limited (NSDL) to convert their shares into Demat form. As on the date of this report, 4,56,430 Equity Shares forming 20.36% of the share capital of the company stands dematerialised

7. Change of Name:

The Company has not changed its name.

8. Directors and Key Managerial Personnel:

Sri T Ashok Pai (DIN: 00104379) and Sri Krishnaraj Rao (DIN: 02677442) Directors retire by rotation at the forthcoming Annual General Meeting and being eligible, offer themselves for reappointment. Details of remuneration paid to the Directors and Key Managerial Personnel are given in Form MGT-7 which is available on the Company's website www.manipalindustries.in (link: www.manipalindustries.in/Annual Return2023).

The Board of Directors, at its meeting held on 15th March, 2023 has approved the proposal to increase the salary of Mr. T Harish Pai, Whole Time Director, subject to the approval of shareholders, as set out in the resolution being item No. 4 of the accompanying notice w.e.f. 01st April, 2023 except for the aforesaid revision in salary, all other terms and conditions of his appointment as Whole Time Director of the Company, as approved by the resolution passed at the 57th Annual General Meeting of the Company held on 30th September, 2020 shall remain unchanged.

9. Particulars of Employees

During the year under review, the Company had no employees whose remuneration exceeded the limit prescribed pursuant to the Companies (Appointment and Remuneration of Managerial Personnel) Rules, 2014. Particulars of top ten employees of the Company, in terms of remuneration drawn during the year 2022-23 presented as an Annexure to the Director's Report during the Board meeting is preserved separately and the same will be furnished to any shareholder on request made to the Company in writing.

10. Meetings

A calendar of Meetings is prepared and circulated in advance to the Directors. During the year four Board Meetings were convened and held on 18.06.2022, 29.08.2022, 15.12.2022 and 15.03.2023. The intervening gap between the Meetings was within the period prescribed under the Companies Act, 2013.

11. Declaration by an Independent Director(s) and re-appointment, if any

The Provisions of Section 149 pertaining to appointment of Independent Directors do not apply to our Company.

12. Details of Subsidiary/Joint Ventures/Associate Companies

The Consolidated Financial Statements of the Company and its subsidiary and associate, prepared in accordance with Accounting Standard 21 and 23 of Companies (Accounting Standards) Rules 2006, form part of the Annual Report and are reflected in the Consolidated Financial Statements of the Company.

The Annual Accounts of the subsidiary / associate and related detailed information will be kept at the Registered Office of the Company, as also at the registered offices of the respective subsidiary / associate companies and will be available to investors seeking information at any time.

Salient features of financial statements of subsidiary M/s T V P Consultants Ltd. and associate company M/s Sri Ramakrishna Theatre Limited pursuant to Section 129(3) of the Companies Act, 2013 have been covered in the Financial Statements in Form AOC-1 Part A and B.

13 Auditors:

M/s. Pai Nayak & Associates, Chartered Accountants, Udupi (Firm Regn. No. 009090S), was appointed as Statutory Auditors of the Company for the period of five years commencing from the conclusion of 56th Annual General Meeting held on 30.09.2019 till the conclusion of 61st Annual General Meeting of the Company to be held in the year 2024.

14. Auditors' Report:

The Independent Auditors' Report (both on Standalone and consolidated financial statements) does not contain any qualification/observations except for the observations made by the statutory auditors under the paragraph "Emphasis of Matter/Other Matters" of Consolidated financial statements is self-explanatory, read with Note to respective financial statements mentioned therein.

15. Risk management :

Your Company recognises that risk is an integral part of business and is committed to managing the risks in a proactive and efficient manner.

Your Company through its risk management process strives to contain impact and likelihood of the risks from time to time.

16. Extract of Annual Return:

As required pursuant to section 92(3) of the Companies Act, 2013 and rule 12(1) of the Companies (Management and Administration) Rules, 2014, an copy of annual return in MGT-7 is available on the Company's website www. manipalindustries.in (link: www.manipalindustries.in/Annual Return2023). As per provisions of Section 134(3) (a) of the Companies Act, 2013 the Annual return for financial year 2022-23 is placed on website of the company i.e. www.manipalindustries.in.

17. Related party transactions:

All related party transactions that were entered into were on an arm's length basis, in the ordinary course of business and were in compliance with the applicable provisions of Companies Act, 2013 ("the Act"). There were no materially significant Related Party Transactions made by the Company during the year that would have required.

Form AOC-2 pursuant to clause (h) of sub-section (3) of Section 134 of the Act and Rule 8(2) of the Companies (Accounts) Rules, 2014 is annexed herewith.

18. Conservation of energy, technology absorption and foreign exchange earnings and outgo:

The company did not have any activity in relation to conservation of energy or technology absorption. The company had no foreign exchange earnings or outgoings during the year under report.

19. Corporate Social Responsibility (CSR):

The Company has not developed and implemented any Corporate Social Responsibility initiatives as the said provisions are not applicable.

20. Directors' Responsibility Statement:

Your Directors hereby report in terms of clause (c) of sub-section (3) of Section 134 of the Companies Act, 2013, that-

- (a) In the preparation of the annual accounts, the applicable accounting standards have been followed along with proper explanation relating to material departures:
- (b) The directors have selected such accounting policies and applied them consistently and made judgments and estimates that are reasonable and prudent so as to give a true and fair view of the state of affairs of the company at the end of the financial year and of the profit and loss of the company for that period;
- (c) The directors have taken proper and sufficient care for the maintenance of adequate accounting records in accordance with the provisions of this Act for safeguarding the assets of the company and for preventing and detecting fraud and other irregularities:
- (d) The directors have prepared the annual accounts on a going concern basis; and
- (e) The directors have devised proper systems to ensure compliance with the provisions of all applicable laws and that such systems were adequate and operating effectively.

21. Transfer of Amounts to Investor Education and Protection Fund:

In accordance to the applicable provisions of Section 124 and 125 of the Companies Act, 2013 (the Act) and Investor Education and Protection Fund Authority (Accounting, Audit, Transfer and Refund) Rules, 2016 and amendments hereof, the relevant dividend amounts which remain unpaid and unclaimed for a period of seven years have been transferred to the Investor Education and Protection Fund. Further shares in respect of which dividend has not been encashed by the Members during the last seven years, from the date of transfer to the unpaid dividend account of the Company, has been transferred to the designated Suspense Account as prescribed by the IEPF Authority during the year.

Pursuant to the provisions of the Investor Education Protection Fund (Uploading of information regarding unpaid and unclaimed amounts lying with companies) Rules, 2012, the Company has already filed the necessary form and uploaded the details of unpaid and unclaimed amounts lying with the Company, as on the date of last AGM (i.e. 30.09.2022), with the Ministry of Corporate Affairs.

22. Particulars of Loans, Guarantees, Securities or Investments under Section 186:

Particulars of Investments and Ioan made by the Company are provided in the financial statements vide Note Nos.9A and 13 read with sub-notes therein respectively.

The Company has not given guarantee or provided any securities as covered under the provisions of Section 186 of the Companies Act, 2013.

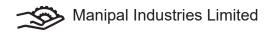
23. General:

Your Directors state that no disclosure or reporting is required in respect of the following items as there were no transactions on these items during the year under review:

- 1. Details relating to deposits covered under Chapter V of the Act.
- 2. Issue of equity shares with differential rights as to dividend, voting or otherwise.
- 3. Issue of shares (including sweat equity shares) to employees of the Company under any scheme
- 4. loans, guarantees or investments under section 186
- 5. Whole-Time Director of the Company did not receive any remuneration or commission from its subsidiaries.
- No significant or material orders were passed by the Regulators or Courts or Tribunals which impact the going concern status and company's operations in future
- 7. Your Directors further state that during the year under review there were no cases filed pursuant to the Sexual Harassment of Women at Workplace (Prevention, Prohibition and Redressal) Act, 2013.

24. Conservation of Energy, Technology Absorption : Nil

25. Foreign exchange earnings and out go: Nil



26. Acknowledgements

Place: Manipal

Your Directors wish to place on record their appreciation and deep sense of gratitude to the Shareholders, Bankers, Customers and Government Departments for the support and co-operation extended to the Company. The Directors also wish to place on record their deep sense of appreciation for the wholehearted and committed efforts put in by members of staff at all level for their valuable co-operation, dedication and loyalty during the year under review.

Sd/- Sd/-

T. Harish Pai T. Ashok Pai
Technical Director Director

Date : 28.08.2023 DIN: 00332817 DIN: 00104379

Salient features of financial statements of Subsidiary/Associate Companies as per Companies Act, 2013

(₹ in Hundreds)

SI. No.	Name, place and state of the Subsidiary/Associates	Financial Year ending on	Share Capital	Share Warrants	Share Application money	Reserves and Surplus	Total Assets	Total Liabilities	(Ex	cept in o	estments case of ubsidiaries)	Turnover (incl. of other income)	Profit (loss) before Tax	Provision for Current & Deferred Tax		Proposed Dividend
									Shares	Mutual	Total of Investments					
1	TVP Consultants Ltd. (Subsidiary) Chennai, Tamilnadu CIN: U74210TN1989PLC017726	31.03.2023	24530	Nil	Nil	(115141.67)	58.59	90670.26	Nil- *		Nil		(37.08)	0	(37.08)	0
2	Sri Ramakrishna Theatre Ltd. (Associate) Udupi, Karnataka CIN: U09214KA1941PLC001222	31.03.2023	45000	Nil	Nil	430401.11	477480.48	2079.37	2,640	Nil	2,640	0	1503.69	390.96	1112.73	0

*Note: Investments made ₹133977.37 hundreds is not disclosed since the company has made full provision for the diminution in the value.

FORM NO. AOC-2

(Pursuant to clause (h) of sub-section (3) of section 134 of the Act and Rule 8(2) of the Companies (Accounts) Rules, 2014)

Form for Disclosure of particulars of contracts/arrangements entered into by the company with related parties referred to in sub section (1) of section 188 of the Companies Act, 2013 including certain arms length transaction under third proviso thereto.

- 1. Details of contracts or arrangements or transactions not at Arm's length basis: Nil
- Details of contracts or arrangements or transactions at Arm's length basis: All related party transactions as covered u/s 188 of the Act were entered into during the period prior to 01.04.2015. Therefore making any further disclosures in Form AOC-2 does not arise.

Sd/- Sd/-

 Place
 : Manipal
 Technical Director
 Director

 Date
 : 28.08.2023
 DIN : 00332817
 DIN : 00104379

INDEPENDENT AUDITORS' REPORT

TO THE MEMBERS OF MANIPAL INDUSTRIES LIMITED

Report on the audit of the Standalone Financial Statements

Opinion

We have audited the Standalone Financial Statements of MANIPAL INDUSTRIES LIMITED (CIN: U45201KA1961PLC001430) ("the Company"), which comprise the Standalone Balance Sheet as at March 31, 2023, and the Standalone Statement of Profit and Loss, the Standalone Statement of Cash Flows for the year ended on that date, Notes to the Financial Statements and a summary of the significant accounting policies and other explanatory information. In our opinion and to the best of our information and according to the explanations given to us, the aforesaid Standalone financial statements give the information required by the Companies Act, 2013 (the "Act") in the manner so required and give a true and fair view in conformity with the Companies Accounting Standards Rules prescribed under section 133 of the Act read with the Companies (Accounting Standards) Rules, 2021, as amended (if any), ("AS") and other accounting principles generally accepted in India, of the state of affairs of the Company as at March 31, 2023, the profit and its cash flows for the year ended on that date.

Basis for Opinion

We conducted our audit of the standalone financial statements in accordance with the Standards on Auditing (SAs) specified under section 143(10) of the Companies Act, 2013. Our responsibilities under those Standards are further described in the Auditor's Responsibilities for the Audit of the Standalone Financial Statements section of our report. We are independent of the Company in accordance with the Code of Ethics issued by the Institute of Chartered Accountants of India (ICAI') together with the ethical requirements that are relevant to our audit of the standalone financial statements under the provisions of the Companies Act, 2013 and the Rules thereunder, and we have fulfilled our other ethical responsibilities in accordance with these requirements and the Code of Ethics. We believe that the audit evidence we have obtained is sufficient and appropriate to provide a basis for our opinion on the standalone financial statements.

Other Information (Other than the Standalone Financial Statements and Auditor's Report Thereon)

The Company's Board of Directors is responsible for the other information. The other information comprises the information included in the Board's Report including Annexures to Board's Report but does not include the Standalone Financial Statements and our auditors' report thereon. The Board's Report including Annexures to Board's Report is expected to be made available to us after the date of this auditors' report.

Our opinion on the Standalone Financial Statements does not cover the other information and we will not express any form of assurance conclusion thereon. In connection with our audit of the Standalone Financial Statements, our responsibility is to read the other information identified above when it becomes available and, in doing so, consider whether the other information is materially inconsistent with the Standalone Financial Statements or our knowledge obtained in the audit or otherwise appears to be materially misstated.

When we read the Board's Report including Annexures to Board's Report, if we conclude that there is a material misstatement therein, we are required to communicate the matter to those charged with governance.

Management's Responsibility for the Standalone Financial Statements

The Company's Board of Directors is responsible for the matters stated in section 134(5) of the Companies Act, 2013 ("the Act") with respect to the preparation of these Standalone Financial Statements that give a true and fair view of the financial position, financial performance and cash flows of the Company in accordance with the AS and other accounting principles generally accepted in India. This responsibility also includes maintenance of adequate accounting records in accordance with the provisions of the Act for safeguarding of the assets of the Company and for preventing and detecting frauds and other irregularities; selection and application of appropriate accounting policies; making judgments and estimates that are reasonable and prudent; and design, implementation and maintenance of adequate internal financial controls, that were operating effectively for ensuring the accuracy and completeness of the accounting records, relevant to the preparation and presentation of the standalone financial statements that give a true and fair view and are free from material misstatement, whether due to fraud or error.

In preparing the standalone financial statements, the Board of Directors is responsible for assessing the Company's ability to continue as a going concern, disclosing, as applicable, matters related to going concern and using the going concern basis of accounting unless the Board of Directors either intends to liquidate the Company or to cease operations, or has no realistic alternative but to do so.

The Board of Directors are also responsible for overseeing the company's financial reporting process.

Auditor's Responsibilities for the Audit of the Standalone Financial Statements

Our objectives are to obtain reasonable assurance about whether the standalone financial statements as a whole are free from material misstatement, whether due to fraud or error, and to issue an auditor's report that includes our opinion. Reasonable assurance is a high level of assurance, but is not a guarantee that an audit conducted in accordance with SAs will always detect a material misstatement when it exists. Misstatements can arise from fraud or error and are considered material if, individually or in the aggregate, they could reasonably be expected to influence the economic decisions of users taken on the basis of these standalone financial statements.

As part of an audit in accordance with SAs, we exercise professional judgment and maintain professional skepticism throughout the audit. We also:

Identify and assess the risks of material misstatements of the Standalone Financial Statements, whether due to fraud or error, design and perform audit procedures responsive to those risks, and obtain audit evidence that is sufficient and appropriate to provide basis for our opinion. The risk of not detecting a material misstatement resulting from fraud is higher than for one resulting from error, as fraud may involve collusion, forgery, intentional omissions, misrepresentations, or the override of internal control.

Obtain an understanding of internal controls relevant to the audit in order to design audit procedures that are appropriate in the circumstances. Under section 143(3)(i) of the Act, we are also responsible for expressing our opinion on whether the Company has adequate internal financial controls system in place and the operating effectiveness of such controls.

Evaluate the appropriateness of accounting policies used and the reasonableness of accounting estimates and related disclosures made by management. Conclude on the appropriateness of management's use of the going concern basis of accounting and, based on the audit evidence obtained, whether a material uncertainty exists related to events or conditions that may cast significant doubt on the Company's ability to continue as a going concern. If we conclude that a material uncertainty exists, we are required to draw attention in our auditors' report to the related disclosures in the Standalone Financial

Statements or, if such disclosures are inadequate, to modify our opinion. Our conclusions are based on the audit evidence obtained up to the date of our auditors' report. However, future events or conditions may cause the Company to cease to continue as a going concern.

Evaluate the overall presentation, structure and content of the Standalone Financial Statements, including the disclosures, and whether the Standalone Financial Statements represent the underlying transactions and events in a manner that achieves fair presentation.

Materiality is the magnitude of misstatements in the Standalone Financial Statements that, individually or in aggregate, makes it probable that the economic decisions of a reasonably knowledgeable user of the Standalone Financial Statements may be influenced. We consider quantitative materiality and qualitative factors in (i) planning the scope of our audit work and in evaluating the results of our work; and (ii) to evaluate the effect of any identified misstatements in the Standalone Financial Statements.

We communicate with those charged with governance regarding, among other matters, the planned scope and timing of the audit and significant audit findings, including any significant deficiencies in internal control that we identify during our audit.

We also provide those charged with governance with a statement that we have complied with relevant ethical requirements regarding the independence, and to communicate with them all relationships and other matters that may reasonably be thought to bear on our independence, and where, applicable, related safeguards.

Report on other Legal and Regulatory Requirements

- As required by the Companies (Auditor's Report) Order, 2020 ("the Order"), issued by the Central Government of India in terms of sub-section (11) of Section 143 of the Companies Act, 2013, on the basis of examination of books of accounts and according the information and explanations given to us by the management of the Company, we give in the "Annexure A" a statement on the matters specified in paragraphs 3 and 4 of the Order, to the extent applicable.
- 2. As required by Section 143(3) of the Act, we report that:
 - a) We have sought and obtained all the information and explanations which to the best of our knowledge and belief were necessary for the purposes of our audit.
 - b) In our opinion proper books of account as required by law have been kept by the Company so far as it appears from our examination of those books.
 - c) The Standalone Balance Sheet, the Standalone Statement of Profit and Loss and the Standalone Cash Flow Statement dealt with by this Report are in agreement with the books of account.
 - d) In our opinion, the aforesaid standalone financial statements comply with the Accounting Standards specified under Section 133 of the Act, read with Rule 7 of the Companies (Accounts) Rules, 2014.
 - e) On the basis of written representations received from the directors as on 31st March, 2023, taken on record by the Board of Directors, none of the directors is disqualified as on 31st March, 2023, from being appointed as a director in terms of Section 164(2) of the Act.
 - f) With respect to adequacy of Internal Financial Control over Financial Reporting of the company and the operating effectiveness of such control, refer to our separate report in "Annexure B"
 - g) With respect to the other matters to be included in Auditors' Report in accordance with the requirements of section 197(16) of the Act, as amended: In our opinion and to the best of our information and according to the explanations given to us, the remuneration paid by the Company to its directors during the year is in accordance with the provisions of section 197 of the Act.
 - h) With respect to the other matters to be included in the Auditor's Report in accordance with Rule 11 of the Companies (Audit and Auditors) Rules, 2014, in our opinion and to the best of our information and according to the explanations given to us:
 - i. The Company does not have any pending litigations which would impact its financial position.
 - ii. The Company did not have any long-term contracts including derivatives contracts for which there were any material foreseeable losses.
 - iii. There were no amounts which were required to be transferred to Investor Education and Protection Fund by the Company, except for unclaimed divided of ₹1435.33 hundreds which has been remitted to the aforesaid Fund by the Company without any delay, as detailed in Note 26.17 of Financial Statement.
 - iv. a) The management has represented that, to the best of its knowledge and belief, other than as disclosed in notes to accounts (if any), no funds have been advanced or loaned or invested (either from borrowed funds or share premium or any other sources or kind of funds) by the Company to or in any other persons or entities, including foreign entities ("Intermediaries"), with the understanding, whether recorded in writing or otherwise, that the Intermediary shall, whether directly or indirectly lend or invest in other persons or entities identified in any manner whatsoever ("Ultimate Beneficiaries") by or on behalf of the Company or provide any guarantee, security or the like to or on behalf of the Illtimate Beneficiaries
 - b) The management has represented that, to the best of its knowledge and belief, other than as disclosed in notes to accounts (if any), no funds have been received by the Company from any persons or entities, including foreign entities ("Funding Parties"), with the understanding, whether recorded in writing or otherwise, that the Company shall, whether directly or indirectly, lend or invest in other persons or entities identified in any manner whatsoever ("Ultimate Beneficiaries") by or on behalf of the Funding Party or provide any guarantee, security or the like from or on behalf of the Ultimate Beneficiaries; and
 - c) Based on such audit procedures as considered reasonable and appropriate in the circumstances, nothing has come to our notice that has caused us to believe that the representations under sub-clause (iv)(a) and (iv)(b) contain any material misstatement.
 - d) The Company has not declared or paid or distributed any amount as Dividend during the year and therefore the question of further reporting on this aspect does not arise.
 - e) As proviso to rule 3(1) of the Companies (Accounts) Rules 2014 is applicable for the Company only with effect from 1st April 2023, reporting
 under this clause is not applicable.

For PAI NAYAK & ASSOCIATES

Chartered Accountants

Firm's Registration No. 009090S

CA AMMUNJE VENKATESH NAYAK
Partner
Membership No. 204685
UDIN: 23204685BGVLYD3673

Place: MANIPAL Date: 28th August 2023

'ANNEXURE A' TO INDEPENDENT AUDITORS' REPORT ON STANDALONE FINANCIAL STATEMENTS

(Issued to Manipal Industries Ltd, Manipal for the year ending 31 March 2023)
(Referred to in paragraph 1 of our report of even date under the heading
"Report on Other Legal and Regulatory Requirements")

In our opinion and In terms of the information and explanations sought by us and given by the Company and the books of accounts and records examined by us in the normal course of audit and to the best of our knowledge and belief, we report as below vide paragraph 3(i) to 3(xxi) of the order

- i. a) (A) The Company has maintained proper records showing full particulars, including quantitative details and situation of its Property and Plant and Equipment.
 - (B) According to the information and explanations given to us and on the basis of our examination of the records of the company, the Company does not have any intangible assets at any time during the year. Therefore, paragraph 3(i)(a)(B) of the order is not applicable to the Company.
 - b) According to the information and explanations given to us and the records examined by us the Property and Plant and Equipment of the Company have been physically verified by the management. In our opinion, the frequency of such verification is reasonable having regard to the size of the Company and the nature of its assets. As informed to us and as evidenced by the records produced before us, no material discrepancies were noticed on such verification.
 - c) According to the information and explanations given to us and the records examined by us and based on the examination of the title deeds provided to us, we report that the title deeds, comprising all the immovable properties of land and buildings, are held in the name of the Company as at the balance sheet date.
 - d) According to the information and explanation given to us and on the basis of our examination of the records of the company, the company has not revalued Property, Plant and Equipment during the year.
 - e) According to the information and explanation given to us and on the basis of our examination of the records of the company, there are no proceedings initiated or pending against the company for holding any benami property under the Prohibition of Benami Property Transactions Act, 1988 (45 of 1988) and Rules made thereunder.
- ii. a) According to the information and explanations given to us, we are of the opinion that the inventories have been physically verified by the management at reasonable intervals and no discrepancies were noticed on verification between the physical stocks and the book records that were 10% or more in the aggregate for each class of inventory.
 - b) According to the information and explanation given to us and on the basis of our examination of the records of the company, we hereby report that the Company has not been sanctioned working capital limits in excess of ₹ Five Crores in aggregate from Banks and Financial Institutions. Accordingly, the paragraph 3(ii)(b) of the order is not applicable to the Company.
- iii. According to the information and explanations given to us, during the year the Company has not made any fresh investment, or provided guarantee or security or granted any fresh loans or advance in the nature of loans, secured or unsecured, to companies, firms, Limited Liability Partnerships or any other parties. Further except for loans to subsidiary (duly provided for) and investment there are no amounts outstanding as Loans given, advances in the nature of loans, Guarantees given or security provided, as on the date of Balance Sheet and all the Investment made (as detailed in note 9A of Financial Statement) and loans given (as per note 13 of Financial Statement) made during earlier financial year/s. Considering all the aforesaid aspects, paragraph 3(iii) of the Order is not applicable to the Company.
- iv. According to the information and explanations given to us the Company has complied with provisions of Section 185 and 186 of the Companies Act, 2013 in respect of investment already made and loan already given. The Company has not made any new Investment or granted any new loans during the year. The Company has not given any guarantee or provided any security and therefore the disclosure requirements of paragraph 3(iv) of order is not applicable in respect of aforesaid aspects.
- v. In our opinion and according to the information and explanations given to us, the Company has not accepted any deposits in terms of the provisions of Section 73 to 76 of the Companies Act 2013 and the Companies (Acceptance of Deposit) Rules, 2014. Therefore paragraph 3(v) of the order is not applicable to the Company.
- vi. The Central Government has not prescribed maintenance of cost records under Section 148(1) of the Companies Act 2013, for the Company. Therefore, the question of making any comments as required under paragraph 3(vi) of the Order does not arise.
- vii. a) According to the information and explanations given to us and on the basis of our examination of the records of the Company, the Company is generally regular in depositing undisputed statutory dues including Good and Service Tax, Provident fund, employees' state insurance, income tax, sales tax, service tax, duty of customs, duty of excise, value added tax, cess, and other material statutory dues, applicable to it, with the appropriate authorities. According to the information and explanations given to us there were no outstanding statutory dues as on the date of Balance Sheet for a period of more than six months from the date they became payable.
 - b) According to the records of the company made available to us and as per the information and explanations given to us, there are no statutory dues referred to in sub clause (a) above, which have not been deposited on account of any dispute.
- viii. According to the information and explanations given to us and on the basis of our examination of the records of the company, the company has not surrendered or disclosed any transactions, previously unrecorded as income in the books of account, in the tax assessments under the Income Tax Act, 1961 (43 of 1961) as income during the year.
- ix. a) Based on our audit procedures and on the information and explanations given by the management, we are of the opinion that, the Company has not defaulted in repayment of loans or borrowings to any lender. Accordingly, the question of making any observations as required under paragraph 3(ix) (a) of the order does not arise.
 - b) According to the information and explanations given to us and on the basis of our examination of the records of the company, the company has not been declared a wilful defaulter by any bank or financial institution or government or other lender.
 - c) According to the information and explanations given to us and on the basis of our examination of the records of the company, the company has not obtained any term loans. Accordingly, the reporting paragraph under 3(ix)(c) of the Order is not applicable.

- d) According to the information and explanations given to us and on an overall examination of the balance sheet of the Company, we report that that the Company has not utilized the funds raised on short-term basis towards long term purposes. Accordingly, paragraph 3(ix)(d) is not applicable.
- e) According to the information and explanations given to us and on an overall examination of the financial statements of the Company, we report that the Company has not taken any funds from an entity or person on account of or to meet the obligations of its subsidiaries, associates or joint ventures. Accordingly, paragraph 3(ix)(e) of the Order is not applicable.
- f) According to the information and explanations given to us and procedures performed by us, we report that the Company has not raised loans during the year on the pledge of securities held in its subsidiaries, joint ventures or associate companies. Accordingly, paragraph 3(ix)(f) of the Order is not applicable.
- x. a) According to the information and explanations given to us, no moneys were raised by the Company by way of initial public offer or further public offer (including debt instruments) during the year. Accordingly, clause 3(x)(a) of the Order is not applicable.
 - b) According to the information and explanations given to us and on the basis of our examination of the records of the Company, the company has not made any preferential allotment or private placement of shares or convertible debentures (whether fully, partially or optionally convertible) during the year. Accordingly, clause 3(x)(b) of the Order is not applicable.
- xi. a) Based on the audit procedures performed and the information and explanations given to us, we report that no fraud by the Company or any fraud on the Company has been noticed or reported during the year.
 - b) According to the information and explanations given to us, no report under sub-section (12) of Section 143 of the Companies Act, 2013 has been filed by the auditors in Form ADT-4 as prescribed under Rule 13 of Companies (Audit and Auditors) Rules, 2014 with the Central Government.
 - c) According to the information and explanations given to us, and as represented to us by the management, no whistle-blower complaints have been received during the year by the company. Accordingly, the reporting under clause 3(xi)(c) of the Order is not applicable to the Company
- xii. The Company is not a Nidhi Company. Accordingly, paragraph 3(xii) of the Order is not applicable.
- xiii. According to the information and explanations given to us and based on our examination of the records of the Company, transactions with the related parties are in compliance with Section 177 and 188 of the Act wherever applicable and the details of such transactions have been disclosed in the Standalone Financial Statements as required by the applicable Indian Accounting Standards.
- xiv. a) Based on information and explanations provided to us and our audit procedures, in our opinion, the Company does not have an internal audit system and is not required to have an internal audit system as per provisions of the Companies Act 2013. Therefore, the question of making any comments as required under paragraph 3(xiv)(a) and 3(xiv)(b) of the Order does not arise.
- xv. The Company has not entered into any non-cash transactions with its directors or persons connected with him. Accordingly, the reporting on compliance with the provisions of Section 192 of the Act under clause 3(xv) of the Order is not applicable to the Company.
- xvi. As evidenced from the records produced before us and as per information given to us, we are of the Opinion that (a) the Company is not required to be registered under section 45-IA of the Reserve Bank of India Act 1934. (b) The Company has not carried on any business of Non-Banking Financial or Housing Finance Activities. (c) The Company is not a Core Investment Company as defined under the regulations made by the Reserve Bank of India. (d) There are no Core Investment Companies in the Group.
- xvii. The company has not incurred any cash losses in the financial year or in the immediately preceding financial year.
- xviii. There has been no resignation of the statutory auditors during the year. Accordingly, clause 3(xviii) of the Order is not applicable.
- xix. According to the information and explanations given to us and on the basis of the financial ratios, ageing and expected dates of realisation of financial assets and payment of financial liabilities, other information accompanying the financial statements, our knowledge of the Board of Directors and management plans and based on our examination of the evidence supporting the assumptions, nothing has come to our attention, which causes us to believe that any material uncertainty exists as on the date of the audit report that the Company is not capable of meeting its liabilities existing at the date of balance sheet as and when they fall due within a period of one year from the balance sheet date. We, however, state that this is not an assurance as to the future viability of the Company. We further state that our reporting is based on the facts up to the date of the audit report and we neither give any guarantee nor any assurance that all liabilities falling due within a period of one year from the balance sheet date, will get discharged by the Company as and when they fall due.
- xx. The provisions of the Companies Act with regard to Corporate Social Responsibility as required under Section 135 of Companies Act read with rules framed thereunder, is not applicable to the Company. Accordingly, the reporting requirements as per paragraph 3(xx) of the order is not applicable.
- xxi. The paragraph 3(xxi) of the order is not applicable to the Company, since the financial statement covered under report is not a consolidated financial statement.

For PAI NAYAK & ASSOCIATES

Chartered Accountants

Firm's Registration No. 009090S

Place: MANIPAL
Date: 28th August 2023

CA AMMUNJE VENKATESH NAYAK

Partner
Membership No. 204685
UDIN: 23204685BGVLYD3673

ANNEXURE "B" TO INDEPENDENT AUDITOR'S REPORT

(Issued to the Members of Manipal Industries Limited)
REFERRED TO IN PARAGRAPH 3(f) UNDER THE HEADING
"REPORT ON OTHER LEGAL AND REGULATORY REQUIREMENTS" OF EVEN DATE

Report on the Internal Financial Controls under Clause (i) of Sub-section 3 of Section 143 of the Companies Act, 2013 ("the Act")

We have audited the internal financial controls over financial reporting of **Manipal Industries Limited** ("the Company") as of March 31, 2023 in conjunction with our audit of the Standalone Financial Statements of the Company for the year ended on that date.

Management's Responsibility for Internal Financial Controls

The Company's Management is responsible for establishing and maintaining internal financial controls based on the internal control over financial reporting criteria established by the Company considering the essential components of internal control stated in the Guidance Note on Audit of Internal Financial Controls over Financial Reporting issued by the Institute of Chartered Accountants of India ('ICAI'). These responsibilities include the design, implementation and maintenance of adequate internal financial controls that were operating effectively for ensuring the orderly and efficient conduct of its business, including adherence to Company's policies, the safeguarding of its assets, the prevention and detection of frauds and errors, the accuracy and completeness of the accounting records and the timely preparation of reliable financial information, as required under the Companies Act, 2013.

Auditors' Responsibility

Our responsibility is to express an opinion on the Company's internal financial controls over financial reporting based on our audit. We conducted our audit in accordance with the Guidance Note on Audit of Internal Financial Controls Over Financial Reporting (the "Guidance Note") and the Standards on Auditing, issued by ICAI and deemed to be prescribed under Section 143(10) of the Companies Act, 2013, to the extent applicable to an audit of Internal Financial Controls and, both issued by the Institute of Chartered Accountants of India. Those Standards and the Guidance Note require that we comply with ethical requirements and plan and perform the audit to obtain reasonable assurance about whether adequate internal financial controls over financial reporting was established and maintained and if such controls operated effectively in all material respects.

Our audit involves performing procedures to obtain audit evidence about the adequacy of the internal financial controls system over financial reporting and their operating effectiveness. Our audit of internal financial controls over financial reporting included obtaining an understanding of internal financial controls over financial reporting included obtaining an understanding of internal financial controls over financial reporting, assessing the risk that a material weakness exists and testing and evaluating the design and operating effectiveness of internal control based on the assessed risk. The procedures selected depend on the Auditor's judgment, including the assessment of the risks of material misstatement of the standalone financial statements, whether due to fraud or error.

We believe that the audit evidence we have obtained is sufficient and appropriate to provide a basis for our audit opinion on the Company's internal financial controls system over financial reporting.

Meaning of Internal Financial Controls over Financial Reporting

A company's internal financial control over financial reporting is a process designed to provide reasonable assurance regarding the reliability of financial reporting and the preparation of standalone financial statements for external purposes in accordance with generally accepted accounting principles. A company's internal financial control over financial reporting includes those policies and procedures that (1) pertain to the maintenance of records that, in reasonable detail, accurately and fairly reflect the transactions and dispositions of the assets of the company; (2)provide reasonable assurance that transactions are recorded as necessary to permit preparation of standalone financial statements in accordance with generally accepted accounting principles, and that receipts and expenditures of the company are being made only in accordance with authorizations of management and Directors of the company; assets that could have a material effect on the standalone financial statements.

Inherent Limitations of Internal Financial Controls over Financial Reporting

Because of the inherent limitations of internal financial controls over financial reporting, including the possibility of collusion or improper management override of controls, material misstatements due to error or fraud may occur and not be detected. Also, projections of any evaluation of the internal financial controls over financial reporting to future periods are subject to the internal financial control over financial reporting may become inadeguate because of changes in conditions, or that the degree of compliance with the policies or procedures may deteriorate.

Opinion

In our opinion, the Company has, in all material respects, an adequate internal financial controls system over financial reporting and such internal financial controls over financial reporting were operating effectively as at March 31, 2023, based on the internal control over financial reporting criteria established by the Company considering the essential components of internal control stated in the Guidance Note on Audit of Internal Financial Controls Over Financial Reporting issued by the Institute of Chartered Accountants of India.

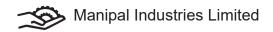
For **PAI NAYAK & ASSOCIATES**Chartered Accountants

Firm's Registration No. 009090S

Place : MANIPAL Date : 28th August 2023

CA AMMUNJE VENKATESH NAYAK
Partner

Membership No. 204685 UDIN : 23204685BGVLYD3673



CIN: U45201KA1961PLC001430 STANDALONE BALANCE SHEET AS AT 31ST MARCH, 2023

				;	₹ (in Hundreds)
Particulars	Note No.	31.03	3.2023	31.03	.2022
A. EQUITY AND LIABILITIES:					
1. Shareholders Funds					
a) Share Capital	1	1,74,219.60		1,74,219.60	
b) Reserves & Surplus	2	13,58,212.79	15,32,432.39	13,06,047.30	14,80,266.90
2. Non-Current Liabilities					
a) Deferred Tax Liability (Net)	3A		7,132.39		5,500.03
b) Long term provisions	3B		13,384.86		11,200.15
3. Current Liabilities					
 a) Short term borrowings 	4		2,84,098.86		1,35,180.03
b) Trade Payables					
 i) Total outstanding dues of Micro Enterprises and Small Enterprises (Refer Note 5.02) 		-		-	
ii) Total outstanding dues of creditors other than Micro Enterprises and Small Enterprises	5	1,50,609.43	1,50,609.43	2,22,103.41	2,22,103.41
 c) Other current liabilities 	6		1,17,029.94		91,564.72
d) Short Term Provisions	7		16,846.29		16,846.29
TOTAL			21,21,534.16		19,62,661.53
B. ASSETS:					
1. Non-Current Assets					
 a) Property, Plant & Equipment and Intangible Assets 					
Property, Plant and Equipment	8	76,348.41		74,728.69	
b) Non-current Investments	9A	2,45,277.83		2,45,277.83	
c) Long term loans & advances	9B	45,865.56		35,702.85	
d) Other Non-Current Assets	9C	60,271.33	4,27,763.13	47,447.71	4,03,157.08
2. Current Assets					
a) Inventories	10	2,24,327.47		2,56,881.89	
b) Trade Receivables	11	7,50,564.96		6,29,710.36	
c) Cash and Cash equivalents	12	1,65,707.68		1,66,509.17	
d) Other Bank Balances	12	4,91,777.34		4,83,219.09	
e) Short term Loans & Advances	13	58,868.86		19,623.24	
f) Other Current Assets	14	2,524.72	16,93,771.03	3,560.70	15,59,504.45
TOTAL			21,21,534.16		19,62,661.53
Corporate Information, Summary of Significant Accounting Policies and Other Disclosures	26				

The notes 1 to 26 are an integral part of these financial statements.

As per our Report of Even Date

For PAI NAYAK & ASSOCIATES

Chartered Accountants
Registration Number: 009090S

 Sd/ Sd/

 T. Ashok Pai
 T. Harish Pai

 Director
 Technical Director

 DIN: 00104379
 DIN: 00332817

Sd/CA AMMUNJE VENKATESH NAYAK
Partner

Partner
Membership No.: 204685

Place: MANIPAL Date: 28th August, 2023



CIN: U45201KA1961PLC001430 STANDALONE STATEMENT OF PROFIT AND LOSS FOR THE YEAR ENDED 31ST MARCH, 2023

₹ (in Hundreds)

Particulars	Note No.	202	22-23	-	1-22
I. INCOME					
Revenue from Operations	15		55,49,117.80		40,85,243.26
Other Income	16		44,719.06		50,870.37
TOTAL INCOME			55,93,836.86		41,36,113.63
II. EXPENSES					
Cost of materials consumed	17		11,63,022.82		6,25,362.56
Purchases	18		32,49,965.02		26,83,290.90
Changes in inventories of stock in trade	19		48,260.31		(63,187.28)
Employee Benefit Expenses	20		2,64,744.62		2,19,814.95
Finance Costs	21		11,587.26		6,464.38
Depreciation	22		8,682.48		7,031.11
Other Expenses	23		7,78,123.71		5,78,004.47
TOTAL			55,24,386.22		40,56,781.09
Profit before Exceptional and Extraordinary items and Tax			69,450.64		79,332.54
Exceptional Items : Income/(Expense) (Net)	24				(16,846.29)
Profit before Extraordinary items and Tax			69,450.64		62,486.25
Extraordinary items			-		-
Profit before tax			69,450.64		62,486.25
Tax Expense					
Current Income tax Income Tax – earlier year/s		14,688.38 964.41		19,431.33	
	_	15,652.79		19,431.33	
Deferred Tax Adjustment	_	1,632.36	17,285.15	800.57	20,231.90
Profit for the year			52,165.49		42,254.35
Earning Per Equity Share (Equity Share of ₹10/- each Refer Note 25.01)	25				
10,00,000 number of shares of ₹10/- each fully paid and 12,47,830 number of shares of ₹10/- each ₹6 paid					
Basic Earning per Share (₹ Ps) Diluted Earning per Share (₹ Ps)			2.98 2.32		2.42 1.88
Corporate Information, Summary of Significant					
Accounting Policies and Other Disclosures	26				

The notes 1 to 26 are an integral part of these financial statements.

As per our Report of Even Date For PAI NAYAK & ASSOCIATES Chartered Accountants Registration Number: 009090S

 Sd/ Sd/

 T. Ashok Pai
 T. Harish Pai

 Director
 Technical Director

 DIN: 00104379
 DIN: 00332817

Sd/CA AMMUNJE VENKATESH NAYAK
Partner

Membership No.: 204685

Place: MANIPAL Date: 28th August, 2023

CIN: U45201KA1961PLC001430

STANDALONE CASH FLOW STATEMENT FOR THE YEAR ENDING 31ST MARCH, 2023

		₹ (in Hundreds)
Particulars	2022-23	2021-22
A. CASH FLOW FROM OPERATING ACTIVITIES		
Profit for the year	52,165.49	42,254.36
Adjustments:		
Tax Expense	17,285.15	20,231.90
Depreciation	8,682.48	7,031.11
Interest Paid	10,482.75	5,546.62
(Profit)/Loss on Sale of Assets (Net)	-	(635.60)
Interest Income	(23,759.85)	(32,582.86)
Dividend Income	(65.02)	(65.02)
Provision for Contingencies	-	16,846.29
Income from Gratuity Fund Assets	(12,821.82)	(9,499.09)
Operating Profit before working capital changes	51,969.18	49,127.70
(Increase)/Decrease in Trade Receivables	(1,20,854.60)	(1,89,342.43)
(Increase)/Decrease in Inventories	32,554.43	(88,644.39)
(Increase)/Decrease in Loans & advances & Other Current Assets	(38,857.42)	(12,442.25)
Increase/(Decrease) in Trade payables and Other Current Liabilities	(40,960.56)	1,37,529.02
Cash generated from operations	(1,16,148.97)	(1,03,772.35)
Less : Income tax paid (Net of Refund)	26,205.50	17,408.90
Cash Flow from Operating Activities (A)	(1,42,354.47)	(1,21,181.25)
B. CASH FLOW FROM INVESTING ACTIVITIES		
Acquisition of Property, Plant and Equipment – Tangible Assets	(10,302.20)	(13,181.55)
Proceeds from sale of Property, Plant and Equipment – Tangible Assets	-	635.60
Redemption (Investment) of Bonds held as Non-Current Investment	-	(47,000.00)
Term Deposit (placed with Bank)/Encashed	(10,000.00)	1,17,000.00
Interest on Bonds held as Long Current Investment (Non-Trade)	2,350.00	1,508.45
Other Interest received	22,445.83	33,148.63
Dividends received	65.02	65.02
Net Cash Flow from Investing Activities (B)	4,558.65	92,176.15
C. CASH FLOW FROM FINANCING ACTIVITIES		00 040 40
Increase/(Decrease) in Short Term Borrowings	1,48,918.83	28,610.49
Interest Paid	(10,482.75)	(5,546.62)
Amount of unclaimed dividend remitted to Investor Education and Protection Fund	(1,435.33)	(1,759.22)
Dividend paid (earlier year/s)	(6.42)	(4.50)
Net Cash Flow from Financing Activities (C)	1,36,994.33	21,300.15
Net Increase/(Decrease) in Cash & Cash equivalents (A+B+C)	(801.49)	(7,704.95)
Cash & Cash Equivalents at the beginning of the period	1,66,509.17	1,74,214.12
Cash & Cash Equivalents at the end of the period	1,65,707.68	1,66,509.17

Notes: a) Cash Flow Statement is prepared under Indirect Method as prescribed under Accounting Standard 3.

- b) Cash Balance of Cash & Cash Equivalents does not include deposit with Scheduled Banks with maturity period beyond 3 months.
- c) Previous year's amounts have been arranged, regrouped and reclassified wherever necessary.

The notes 1 to 26 are an integral part of these financial statements.

As per our Report of Even Date For PAI NAYAK & ASSOCIATES Chartered Accountants

Registration Number: 009090S

 Sd/ Sd/

 T. Ashok Pai
 T. Harish Pai

 Director
 Technical Director

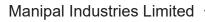
 DIN: 00104379
 DIN: 00332817

Sd/CA AMMUNJE VENKATESH NAYAK
Partner

Partner

Membership No.: 204685

Place: MANIPAL Date: 28th August, 2023





NOTES TO ACCOUNTS FORMING PART OF THE STANDALONE BALANCE SHEET AS AT 31ST MARCH, 2023

₹ (in Hundreds)

Particulars	As at 31.0	3.2023	As at 31.0	3.2022
Note 1: SHARE CAPITAL (also refer Note 1.01 to 1.04 below)				
Authorised:				
1,00,00,000 Equity Shares of ₹10/- each		10,00,000.00		10,00,000.00
20,00,000 Cumulative Redeemable Preference		2,00,000.00		2,00,000.00
Shares of ₹10/- each	_	12,00,000.00	_	12,00,000.00
Issued:				
50,00,000 (P.Y.: 50,00,000) Equity Shares of ₹10/- each	_	5,00,000.00	_	5,00,000.00
Subscribed and Paid-up:				
10,00,000 (P.Y.: 10,00,000) Equity Shares of ₹10/- each fully paid		1,00,000.00		1,00,000.00
12,47,830 (P.Y.: 12,47,830) Equity Shares of ₹10/- each ₹6/- paid	_	74,869.80	_	74,869.80
		1,74,869.80		1,74,869.80
Less: Allotment money and calls-in-arrears from persons other than Directors		(650.20)		(650.20)
	=	1,74,219.60	=	1,74,219.60
Note 1.01: Reconciliation of number of Equity Shares of ₹10/- each				
	Number of Shares	Amount (₹)	Number of Shares	Amount (₹)
Balance as at the beginning of the year (net of calls-in-arrears)				
Full paid-up	10,00,000	99,425.60	10,00,000	99,425.60
₹6 paid	12,47,830	74,794.00	12,47,830	74,794.00
	22,47,830	1,74,219.60	22,47,830	1,74,219.60
Adjustment during the year	-	-	-	-
Balance as at the end of the year (net of calls-in-arrears)				
Full paid-up	10,00,000	99,425.60	10,00,000	99,425.60
₹6 paid	12,47,830	74,794.00	12,47,830	74,794.00
_	22,47,830	1,74,219.60	22,47,830	1,74,219.60

Note 1.02: Rights, preferences and restrictions attached to shares

Equity Shares:

Equity shares have a par value of ₹10 per share. Each shareholder is eligible for one vote for each share held. The dividend proposed by the Board of Directors is subject to the approval of the shareholders in the ensuing Annual General Meeting, except in the case of interim dividend. In the event of liquidation, the equity shareholders are eligible to receive the remaining assets of the Company (after distribution of all preferential amounts) in proportion to their shareholding and also after considering the paid up value of the shares. The partly paid equity shares are entitled for the dividend at the rate as calculated on the paid up value of the shares.

Preference Shares:

Preference shares have a par value of ₹10 per share. Shares are cumulative and therefore the shareholders are entitled to carry forward the dividend of a year/s to the forth coming year/s, in case the same is not declared in a year. In the event of liquidation, such shareholders are eligible to receive the face value (after distribution of all preferential amounts) before the distribution of assets to the Equity Shareholders. However the Company has not issued the Preference shares and therefore the question of making any other disclosure does not arise.

Note 1.03: Details of shares held by shareholders holding more than 5% of the aggregate shares in the Company

		As at March 31, 2023		As at March 31, 2022		
Equity shares		Number of Shares	Percentage	Number of Shares	Percentage	
Academy of General Education, Manipal						
Equity Shares of ₹10/- each, ₹6 paid	11,65,540					
Equity Shares of ₹10/- each, fully paid-up	2,86,465	14,52,005	64.60%	14,52,005	64.60%	

NOTES TO ACCOUNTS FORMING PART OF THE STANDALONE BALANCE SHEET AS AT 31ST MARCH, 2023

Note 1.04: Details of shares held by Promoters (the information includes both fully paid-up and partly paid-up equity shares)

	As at Ma	rch 2023	As at Ma	% Change	
Name	No. of Shares	% of Shareholding	No. of Shares	% of Shareholding	During the Year & Previous Year
Sharath Investments Ltd.	12800	0.57	12800	0.57	C
Manipal Media Network Ltd	4600	0.20	4600	0.20	С
Academy of General Educaiton	1452005	64.60	1452005	64.60	С
Academy school of Music and Fine Arts	11550	0.51	11550	0.51	C
Teaching Fraternity	67230	2.99	67230	2.99	C
Dr.T M A Pai Foundation	30000	1.33	30000	1.33	(
Usha	8933	0.40	8933	0.40	С
Kusuma P Pai	15480	0.69	15480	0.69	C
Vasanti R Shenoy	14275	0.64	14275	0.64	С
Suniti P Nayak	10235	0.46	10235	0.46	C
Indumathi Bai	9150	0.41	9150	0.41	C
Asha Pai T	24250	1.08	24250	1.08	C
Mohandas Pai T	1305	0.06	1305	0.06	C
Narayan M Pai T	20595	0.92	20595	0.92	С
Rajesh Pai	6213	0.28	6213	0.28	(
Shanthi R Pai	3500	0.16	3500	0.16	C
Asha S Pai	1660	0.07	1660	0.07	C
Ashok Pai T	7475	0.33	7475	0.33	C
T Harish Pai	4173	0.19	4173	0.19	C
Jayanthi R Pai	5135	0.23	5135	0.23	С
T Ramdas Pai	3305	0.15	3305	0.15	(
Alka Pai B	80	0.00	80	0.00	C
T Vijayalaxmi N Pai	13175	0.59	13175	0.59	C
K Mohan Kamath	500	0.02	500	0.02	C
Ranjan R Pai	3985	0.18	3985	0.18	C
Sanjay N Pai	233	0.01	233	0.01	С
Neeta N Pai	233	0.01	233	0.01	С
Sunil N Pai	232	0.01	232	0.01	C
Sachin A Pai	233	0.01	233	0.01	C
Madhav A Pai	233	0.01	233	0.01	C
Vindhya Pai	232	0.01	232	0.01	C
Ranjana Shenoy Nathan	555	0.02	555	0.02	C
Indumathi B Pai	555	0.02	555	0.02	C
Asha K Pai	555	0.02	555	0.02	C
Radhika Pai T	140	0.01	140	0.01	C
T Satish U Pai	2740	0.12	2740	0.12	(
Total	1737550	77.32	1737550	77.32	C

Note: There are no changes in percentage changes of promoters shareholding either in the current year or in the previous year

₹ (in Hundreds)

Particulars	As at 31	.03.2023	As at 31.03.2022		
Note 2:					
RESERVES AND SURPLUS (also refer Note 2.01 and 2.02)					
Capital Reserve		46,955.36		46,955.36	
General Reserve					
Opening Balance	2,00,187.37		2,00,187.37		
Add: Transferred during the year		2,00,187.37	_ _	2,00,187.37	
Securities Premium		1,86,985.00		1,86,985.00	
Surplus in Statement of Profit and Loss					
Balance at the beginning of the year	8,71,919.57		8,29,665.23		
Add: Profit for the year	52,165.49		42,254.35		
	9,24,085.06		8,71,919.57		
Less: Appropriations		9,24,085.06		8,71,919.57	
		13,58,212.79		13,06,047.30	

Note 2.01: General Reserve as above, is being created from time to time by way of transfer of profits from retained earnings, without any specific purpose. Note 2.02: No dividend declared/distributed/paid/proposed out of profits of the current reporting period as well as the previous reporting period.



91,564.72

16,846.29

16,846.29

NOTES TO ACCOUNTS FORMING PART OF THE STANDALONE BALANCE SHEET AS AT 31ST MARCH, 2023

			₹ (in Hundreds)
Particulars	As at	31.03.2023	As at 31.03.2022
Note 3A: DEFERRED TAX ASSET/LIABILITY (also refer Note 3A.01 and Deferred Tax Assets:	nd 3A.02)		
On Account of Disallowances under Income Tax Act, 1961		5,376.60	4,356.17
Total	Α	5,376.60	4,356.17
Deferred Tax Liability:		0.450.00	7,000,50
On Account of Depreciation On Account of Gratuity Assets		6,459.30 6,049.69	7,033.50 2,822.70
Total	В	12,508.99	9,856.20
Deferred Tax Asset (Liability)(net)	A-B	(7,132.39)	(5,500.03)
Note 3A.01: As per accounting standard (AS-22) on Accounting differences are given in the above Note 3	BA.		_
Note 3A.02: Accordingly deferred tax adjustment charged Statement of Profit and Loss.	of ₹1632.36 Hundreds	(PY: ₹800.57 Hund	dreds) during the year in the
Note 3B: LONG TERM PROVISIONS (also refer Note 3B.01)			
Provision for Leave encashment		13,384.86	11,200.15
		13,384.86	11,200.15
Note 3B.01: The liability in respect of leave encashment: Pro involved therein is not material.	ovision is made on an es	stimated basis, consi	dering the fact that the amount
Note 4:	20)		
SHORT TERM BORROWINGS (also refer Note 4.01 and 4.0 Working Capital Loans – Secured	12)		
From Banks:			
Against of Term Deposit of Bank		2,84,098.86	1,35,180.03
Against of Territ Deposit of Bank		2,84,098.86	1,35,180.03
Note 4.01: Working Capital loans against Term Deposits	represents Overdraft		
(PY. ₹200000.00 Hundreds) against the pledge of		identify apre the in	5. 1.00000.00 1.0
Note 4.02: Interest on overdraft against term deposits is			.00% to 7.15% (P.Y. Deposit
Rate+0.75%, i.e., varying from 5.00% to 7.15%)	as on 31st March 2023		
Note 5:			
TRADE PAYABLES (also refer Note 5.01 to 5.03)			
Micro Enterprises & Small Enterprises			
a) For Goods		-	-
b) For Services Other than Micro Enterprises & Small Enterprises		<u> </u>	
Other than Micro Enterprises & Small Enterprises a) For Goods	1,34,416.	35	2,06,426.33
b) For Services	16,193.		15,677.08 2,22,103.41
,		1,50,609.43	2,22,103.41
Note 5.01: Trade payables are subject to confirmation	by vendors and reco	nciliation. The Cor	
obtaining confirmation.	,		. , .
Note 5.02: There are no outstanding dues at any time during Small Enterprises. Accordingly there are no other Instructions for preparation of Balance Sheet" of I Small Enterprises have been determined to the exby the Management. This has been relied upon by	disclosures required to Division I of Schedule II tent such parties have I	be made, as requir I to Companies Act	ed under Para FA to "General 2013. The status of Micro and
Note 5.03: Ageing for Trade Payables outstanding as on Ma no unbilled trade payables.		31,2022 is disclose	d in Note no 26.13. There are
Note 6:			
OTHER CURRENT LIABILITIES			
Unclaimed dividends		6,777.16	8,219.09
Other payables		745.00	1.045.00
Dealership Deposits Statutory Dues payable		745.00 81.402.92	1,045.00 58,026.91
Employee Benefits payable		28,104.86	24,273.72
• •		1 17 029 94	91 564 72

Note 7.01: The Company has made the provision as above in relation to amount due towards refund of Income Tax (paid during earlier years). The Company has already taken the steps to get the amount refunded. However the provision is being done as a matter of prudence.

1,17,029.94

16,846.29

16,846.29

Provision for Contingencies

SHORT TERM PROVISIONS (Refer Note 7.01 below)



NOTES TO ACCOUNTS FORMING PART OF THE STANDALONE BALANCE SHEET AS AT 31ST MARCH, 2023

Note 8 : PROPERTY, PLANT & EQUIPMENT (Tangible Assets) (also refer Note 8.01 to 8.05) (Previous Year figures have been given in separate table)

₹ (in Hundreds)

										(
		9	GROSS BLOCK			_	DEPRECIATION		NET BLOCK	OCK
Asset Description	Cost as on 31.03.2022	Additions	Deductions	Cost as on 31.03.2023	Total up to 31.03.2022	Normal Depreciation	Deductions	Total up to 31.03.2023	As on 31.03.2023	As on 31.03.2022
Land – Freehold	12,865.32	'	'	12,865.32	'	'	'		12,865.32	12,865.32
Buildings – Freehold	42,959.00	1,090.00	•	44,049.00	10,052.11	719.62	•	10,771.73	33,277.27	32,906.89
Plant & Machinery and Equipments	38,593.70	1,870.00	•	40,463.70	35,466.01	544.54	•	36,010.55	4,453.15	3,127.69
Furniture & Office Equipments	11,303.70	514.48	٠	11,818.18	9,356.08	370.79	•	9,726.87	2,091.31	1,947.62
Computers	19,860.07	6,749.16	•	26,609.23	17,374.37	2,883.20	•	20,257.57	6,351.66	2,485.70
Vehicles	45,901.17	78.56	•	45,979.73	24,505.71	4,164.33	•	28,670.04	17,309.69	21,395.46
TOTAL	1,71,482.96	10,302.20		1,81,785.16	96,754.27	8,682.48	1	1,05,436.75	76,348.41	74,728.69
Amounts for the previous year:	ious year:								₩	₹ (in Hundreds)
		9	GROSS BLOCK				DEPRECIATION		NET BLOCK	OCK
Asset Description	Cost as on 31.03.2021	Additions	Deductions	Cost as on 31.03.2022	Total up to 31.03.2021	Normal Depreciation	Deductions	Total up to 31.03.2022	As on 31.03.2022	As on 31.03.2021
Land – Freehold	12,865.32	'		12,865.32	'	'			12,865.32	12,865.32
Buildings - Freehold	42,959.00	•		42,959.00	9,385.87	666.24		10,052.11	32,906.89	33,573.13
Plant & Machinery and Equipments	38,593.70			38,593.70	34,986.42	479.59	•	35,466.01	3,127.69	3,607.28
Furniture & Office Equipments	11,185.70	118.00		11,303.70	9,066.58	289.50	•	9,356.08	1,947.62	2,119.13
Computers	18,289.15	1,570.92		19,860.07	15,966.42	1,407.95	•	17,374.37	2,485.70	2,322.73
Vehicles	38,303.67	11,492.63	3,895.13	45,901.17	24,213.00	4,187.83	3,895.13	24,505.71	21,395.46	14,090.67
TOTAL	1,62,196.54	13,181.55	3,895.13	1,71,482.96	93,618.29	7,031.11	3,895.13	96,754.27	74,728.69	68,578.26

Note 8.01: Note 26.04 relating to impairment of Assets also forms part of this note.

Building Freehold includes the part of the Building given on rent, the income of which is disclosed in Note 16. There are no other Charges on Property, Plant and Equipment.

Borrowing cost capitalised during the year to "Property, Plant and Equipment" is ₹ Nil (P.Y.: ₹ Nil). Note 8.03: Note 8.04: Note No. 26.01.C, may also be referred to for the disclosure of accounting policy on Property, Plant and Equipment i. e. measurement, depreciation method, useful life etc. Note 8.05:

The Company has not revalued the property and accordingly the question of disclosure with regard to revaluation of property does not arise. The title deeds of the immovable property as disclosed above, are being held in the name of the Company.





NOTES TO ACCOUNTS FORMING PART OF THE STANDALONE BALANCE SHEET AS AT 31ST MARCH, 2023

	As at 3	1.03.2023	As at 31	₹ (in Hundreds)
Particulars Note 9A:	Asato	1.00.2020	Asator	.03.2022
NON-CURRENT INVESTMENTS (OTHER THAN TRADE)				
(also refer Note 9A.01 to 9A.06) INVESTMENT IN SECURITIES (UNQUOTED)				
470 (P.Y. 470) Secured Non Covertible Non cumulative Redeemable Taxable				
Bonds of ₹10000 each Indian Railway Finance Corporation Limited				
Rate of interest- 5.00% p.a. (P.Y. 5.00%) (Date of Maturity: 31st August 2026)		47,000.00		47,000.00
TOTAL A		47,000.00		47,000.00
INVESTMENT IN EQUITY INSTRUMENTS AT COST (i) Quoted – Fully Paid (other than Trade Investment) MANIPAL FINANCE CORPORATION LIMITED				
12,650 (P.Y.: 12,650) Equity Shares of ₹10/- each ICDS LIMITED		2,638.80		2,638.80
48,387 (P.Y.: 48,387) Equity Shares of ₹10/- each		28,413.07		28,413.07
TOTAL B		31,051.87		31,051.87
(ii) Unquoted – Fully Paid a. In wholly owned Subsidiary Company: TVP CONSULTANTS LIMITED				
2,45,300 (P.Y.: 2,45,300) Equity Shares of ₹10/- each		24,530.00		24,530.00
b. In Associate Company: SRI RAMAKRISHNA THEATRE LIMITED				
1,39,418 (P.Y.: 1,39,418) Equity Shares of ₹10/- each		1,90,074.32		1,90,074.32
c. Others:		,,.		,,-
MANIPAL CO-OPERATIVE BANK LIMITED			0.05	
1 (P.Y.: 1) Equity Shares of ₹25/- each KARNATAKA RUBBERS LIMITED	0.25		0.25	
100 (P.Y.: 100) Equity Shares of ₹100/- each	100.00		100.00	
MANIPAL HOUSING FINANCE SYNDICATE LIMITED				
10,000 (P.Y.: 10,000) Equity Shares of ₹10/- each	1,000.00		1,000.00	
MPL ENTERPRISES LIMITED	7 400 00	0.000.54	7 400 00	0.000.54
12,096 (P.Y.: 12,096) Equity Shares of ₹10/- each	7,103.26	8,203.51	7,103.26	8,203.51
TOTAL C		2,22,807.83		2,22,807.83
(A) + (B) + (C) Less: Provision for diminution in the value of Investments)	3,00,859.70 55,581.87		3,00,859.70 55,581.87
TOTAL		2,45,277.83		2,45,277.83
	Ale e control of Ale e 1			
Note 9A.01: The Company has made due provision for the diminution in management. The management is of the opinion that the provision for the diminution in management is of the opinion that the provision for the diminution in management.				adopted by the
Quoted:		·		
A) MANIPAL FINANCE CORPORATION LTD.				
,		2,638.80		2,638.80
B) ICDS LTD.		28,413.07		28,413.07
B) ICDS LTD. Total Provisions (Quoted)		,		
B) ICDS LTD. Total Provisions (Quoted) Unquoted:		28,413.07 31,051.87		28,413.07 31,051.87
B) ICDS LTD. Total Provisions (Quoted) Unquoted: C) TVP CONSULTANTS LTD. (wholly owned subsidiary Company)		28,413.07 31,051.87 24,530.00		28,413.07 31,051.87 24,530.00
B) ICDS LTD. Total Provisions (Quoted) Unquoted: C) TVP CONSULTANTS LTD. (wholly owned subsidiary Company) Total Provisions (Unquoted)		28,413.07 31,051.87		28,413.07 31,051.87
B) ICDS LTD. Total Provisions (Quoted) Unquoted: C) TVP CONSULTANTS LTD. (wholly owned subsidiary Company) Total Provisions (Unquoted) Note 9A.02: Also refer Note 13.03 for provision for investment in wholly owned su	ubsidiary company.	28,413.07 31,051.87 24,530.00 24,530.00		28,413.07 31,051.87 24,530.00 24,530.00
B) ICDS LTD. Total Provisions (Quoted) Unquoted: C) TVP CONSULTANTS LTD. (wholly owned subsidiary Company) Total Provisions (Unquoted) Note 9A.02: Also refer Note 13.03 for provision for investment in wholly owned su	ubsidiary company.	28,413.07 31,051.87 24,530.00 24,530.00 31,051.87		28,413.07 31,051.87 24,530.00 24,530.00 31,051.87
B) ICDS LTD. Total Provisions (Quoted) Unquoted: C) TVP CONSULTANTS LTD. (wholly owned subsidiary Company) Total Provisions (Unquoted) Note 9A.02: Also refer Note 13.03 for provision for investment in wholly owned su	ubsidiary company.	28,413.07 31,051.87 24,530.00 24,530.00 31,051.87 Refer Note 9A.04		28,413.07 31,051.87 24,530.00 24,530.00 31,051.87 Refer Note 9A.04
B) ICDS LTD. Total Provisions (Quoted) Unquoted: C) TVP CONSULTANTS LTD. (wholly owned subsidiary Company) Total Provisions (Unquoted) Note 9A.02: Also refer Note 13.03 for provision for investment in wholly owned subsidiary Note 9A.03: Aggregate amount of quoted investments (before provisions) Market Value of quoted investments Aggregate amount of unquoted investments (before provisions)		28,413.07 31,051.87 24,530.00 24,530.00 31,051.87 Refer Note 9A.04 2,69,807.83		28,413.07 31,051.87 24,530.00 24,530.00
B) ICDS LTD. Total Provisions (Quoted) Unquoted: C) TVP CONSULTANTS LTD. (wholly owned subsidiary Company) Total Provisions (Unquoted) Note 9A.02: Also refer Note 13.03 for provision for investment in wholly owned su Note 9A.03: Aggregate amount of quoted investments (before provisions) Market Value of quoted investments Aggregate amount of unquoted investments (before provisions) Note 9A.04: Aggregate Market value of Quoted investment is ₹ Nil (P.Y. ₹ Nil) since they are no	28,413.07 31,051.87 24,530.00 24,530.00 31,051.87 Refer Note 9A.04 2,69,807.83		28,413.07 31,051.87 24,530.00 24,530.00 31,051.87 Refer Note 9A.04
B) ICDS LTD. Total Provisions (Quoted) Unquoted: C) TVP CONSULTANTS LTD. (wholly owned subsidiary Company) Total Provisions (Unquoted) Note 9A.02: Also refer Note 13.03 for provision for investment in wholly owned subsidiary Company) Total Provisions (Unquoted) Note 9A.03: Aggregate amount of quoted investments (before provisions) Market Value of quoted investments Aggregate amount of unquoted investments (before provisions) Note 9A.04: Aggregate Market value of Quoted investment is ₹ Nil (P.Y. ₹ Nil Note 9A.05 Refer Note 26.01.D for accounting policy on valuation of investment) since they are no nents.	28,413.07 31,051.87 24,530.00 24,530.00 31,051.87 Refer Note 9A.04 2,69,807.83 t actively traded.		28,413.07 31,051.87 24,530.00 24,530.00 31,051.87 Refer Note 9A.04 2,69,807.83
B) ICDS LTD. Total Provisions (Quoted) Unquoted: C) TVP CONSULTANTS LTD. (wholly owned subsidiary Company) Total Provisions (Unquoted) Note 9A.02: Also refer Note 13.03 for provision for investment in wholly owned subsidiary Company) Market Value of quoted investments (before provisions) Market Value of quoted investments (before provisions) Note 9A.04: Aggregate amount of unquoted investments (before provisions) Note 9A.05: Refer Note 26.01.D for accounting policy on valuation of investments Note 9A.06 The above is to be considered as disclosure under subsection 4 13.03 for further disclosure. The Investments made for strategic) since they are no nents. of section 186 of Co	28,413.07 31,051.87 24,530.00 24,530.00 31,051.87 Refer Note 9A.04 2,69,807.83 t actively traded.	. Also refer note 1	28,413.07 31,051.87 24,530.00 24,530.00 31,051.87 Refer Note 9A.04 2,69,807.83
B) ICDS LTD. Total Provisions (Quoted) Unquoted: C) TVP CONSULTANTS LTD. (wholly owned subsidiary Company) Total Provisions (Unquoted) Note 9A.02: Also refer Note 13.03 for provision for investment in wholly owned subsidiary Company) Total Provisions (Unquoted) Note 9A.03: Aggregate amount of quoted investments (before provisions) Market Value of quoted investments (before provisions) Note 9A.04: Aggregate amount of unquoted investment is ₹ Nil (P.Y. ₹ Nil Note 9A.05 Refer Note 26.01.D for accounting policy on valuation of investm Note 9A.06 The above is to be considered as disclosure under subsection 4 € 13.03 for further disclosure. The Investments made for strategic Note 9B:) since they are no nents. of section 186 of Co	28,413.07 31,051.87 24,530.00 24,530.00 31,051.87 Refer Note 9A.04 2,69,807.83 t actively traded.	. Also refer note 1	28,413.07 31,051.87 24,530.00 24,530.00 31,051.87 Refer Note 9A.04 2,69,807.83
B) ICDS LTD. Total Provisions (Quoted) Unquoted: C) TVP CONSULTANTS LTD. (wholly owned subsidiary Company) Total Provisions (Unquoted) Note 9A.02: Also refer Note 13.03 for provision for investment in wholly owned subsidiary Company) Market Value of quoted investments (before provisions) Market Value of quoted investments (before provisions) Note 9A.04: Aggregate amount of unquoted investments (before provisions) Note 9A.05: Refer Note 26.01.D for accounting policy on valuation of investm Note 9A.06 The above is to be considered as disclosure under subsection 4 (13.03 for further disclosure. The Investments made for strategic Note 9B: LONG TERM LOANS AND ADVANCES (also refer Note 9B.01)) since they are no nents. of section 186 of Co	28,413.07 31,051.87 24,530.00 24,530.00 31,051.87 Refer Note 9A.04 2,69,807.83 t actively traded.	. Also refer note 1	28,413.07 31,051.87 24,530.00 24,530.00 31,051.87 Refer Note 9A.04 2,69,807.83
B) ICDS LTD. Total Provisions (Quoted) Unquoted: C) TVP CONSULTANTS LTD. (wholly owned subsidiary Company) Total Provisions (Unquoted) Note 9A.02: Also refer Note 13.03 for provision for investment in wholly owned subsidiary Company) Market Value of quoted investments (before provisions) Market Value of quoted investments (before provisions) Note 9A.04: Aggregate amount of unquoted investments (before provisions) Note 9A.05: Refer Note 26.01.D for accounting policy on valuation of investm Note 9A.06 The above is to be considered as disclosure under subsection 4 (13.03 for further disclosure. The Investments made for strategic Note 9B: LONG TERM LOANS AND ADVANCES (also refer Note 9B.01) Unsecured and considered good) since they are no nents. of section 186 of Co	28,413.07 31,051.87 24,530.00 24,530.00 31,051.87 Refer Note 9A.04 2,69,807.83 t actively traded.	. Also refer note 1	28,413.07 31,051.87 24,530.00 24,530.00 31,051.87 Refer Note 9A.04 2,69,807.83 3 read with Note
B) ICDS LTD. Total Provisions (Quoted) Unquoted: C) TVP CONSULTANTS LTD. (wholly owned subsidiary Company) Total Provisions (Unquoted) Note 9A.02: Also refer Note 13.03 for provision for investment in wholly owned su Note 9A.03: Aggregate amount of quoted investments (before provisions) Market Value of quoted investments (before provisions) Note 9A.04: Aggregate amount of unquoted investment is ₹ Nil (P.Y. ₹ Nil Note 9A.05 Refer Note 26.01.D for accounting policy on valuation of investm Note 9A.06 The above is to be considered as disclosure under subsection 4 (13.03 for further disclosure. The Investments made for strategic Note 9B: LONG TERM LOANS AND ADVANCES (also refer Note 9B.01) Unsecured and considered good Advance for Capital Items) since they are no nents. of section 186 of Co	28,413.07 31,051.87 24,530.00 24,530.00 31,051.87 Refer Note 9A.04 2,69,807.83 t actively traded.	. Also refer note 1	28,413.07 31,051.87 24,530.00 24,530.00 31,051.87 Refer Note 9A.04 2,69,807.83 3 read with Note
B) ICDS LTD. Total Provisions (Quoted) Unquoted: C) TVP CONSULTANTS LTD. (wholly owned subsidiary Company) Total Provisions (Unquoted) Note 9A.02: Also refer Note 13.03 for provision for investment in wholly owned subsidiary Company) Market Value of quoted investments (before provisions) Market Value of quoted investments (before provisions) Note 9A.04: Aggregate amount of unquoted investments (before provisions) Note 9A.05: Refer Note 26.01.D for accounting policy on valuation of investm Note 9A.06 The above is to be considered as disclosure under subsection 4 (13.03 for further disclosure. The Investments made for strategic Note 9B: LONG TERM LOANS AND ADVANCES (also refer Note 9B.01) Unsecured and considered good) since they are no nents. of section 186 of Co	28,413.07 31,051.87 24,530.00 24,530.00 31,051.87 Refer Note 9A.04 2,69,807.83 t actively traded.	. Also refer note 1	28,413.07 31,051.87 24,530.00 24,530.00 31,051.87 Refer Note 9A.04 2,69,807.83 3 read with Note

Other Bank Balances

capital loans etc.

a) Bank balances earmarked as Unclaimed dividends

c) In other Term Deposit with Scheduled Banks

b) Term deposits with banks pledged as Security for working

NOTES TO ACCOUNTS FORMING PART OF THE STANDALONE BALANCE SHEET AS AT 31ST MARCH, 2023

				(in Hundreds
Particulars	As at 31.0	03.2023	As at 31.0	3.2022
Note 9C: OTHER NON CURRENT ASSETS (unsecured and considered good)				
(also refer Note 9C.01 and 9C.02)				
Asset in respect of gratuity fund (maintained by LIC)		24,037.24		11,215.42
Security deposits	_	36,234.09	_	36,232.29
	=	60,271.33	=	47,447.71
Note 9C.01: Security deposit represents Rent deposit, Dealership deposit, I	Electricity depo	sit, Telephone dep	osit etc.	
Note 9C.02: No amounts are due from directors or other officers of the com no amounts are due from firms or private companies in which a				erson. Further,
Note 10:				
INVENTORIES				
(also refer Note 10.01)				
Stock in Trade		1,83,164.47		2,31,424.78
Raw Materials (Construction Materials)	-	41,163.00	-	25,457.11
	=	2,24,327.47	=	2,56,881.89
Note 10.01: For method of valuation, refer Note No. 26.01.E under the hea	ad Accounting	Policies.		
Note 11:				
TRADE RECEIVABLES				
(also refer Note 11.01 to 11.03)				
Unsecured, Considered good (considered doubtful if any duly provided for)				
a. Undisputed – considered good		7,50,564.96		6,29,710.36
b. Undisputed – considered doubtful		-		-
c. Disputed – considered good		_		_
d. Disputed – considered doubtful		_		_
'	-	7,50,564.96	-	6,29,710.36
Note 11.01: Trade receivables are subject to confirmation by customers and rece	: noiliation The C		case of obtainir	a confirmation
Note 11.02: No trade receivables are due from directors or other officers of the co	ompany either se	everally or jointly with	h any other pers	•
trade receivables are due from firms or private companies in which a Note 11.03: Ageing for Trade Receivables as at March 31,2023 and March 31	•	•		unbilled trade
receivables. Note 12:				
CASH AND CASH EQUIVALENTS				
(also refer Note 12.01 and 12.02)				
Cash and Cash Equivalents: (As per AS-3 for Cash Flow Statements)				
,	1,978.77		1,458.58	
a) Cash in hand	.,			
a) Cash in hand b) Cheque and DD's in hand	3,054.48		27,321.11	
,	,		27,321.11	

Note 12.01: Cash and Cash Equivalents (As per AS-3 for Cash Flow Statements) does not include term deposits kept, with the maturity period beyond 3 months, earmarked balances with banks and bank deposits held as a margin money or security against borrowings etc.

6,777.34

4,05,000.00

80,000.00

4,91,777.34

6,57,485.02

8,219.09

2,00,000.00 2,75,000.00

4,83,219.09

6,49,728.26

Note 12.02: The Term Deposits mentioned in "Other Bank Balances" above, represents Term Deposits maturing within 12 months amounting to ₹485000 Hundreds (P.Y. ₹475000 Hundreds) and maturing beyond 12 months amounting to ₹ Nil (P.Y. ₹ Nil) from the date of the Balance Sheet.



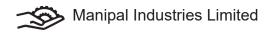


NOTES TO ACCOUNTS FORMING PART OF THE STANDALONE BALANCE SHEET AS AT 31ST MARCH, 2023

₹ (in Hundrade)

Particulars		As at 31.0	3.2023	As at 31.	(in Hundreds
Note 13:		A0 41 0 1.0		7.0 4.01.	
	RM LOANS AND ADVANCES				
(also refer N	Note 13.01 to 13.04)				
Unsecured:	,				
	to wholly owned Subsidiary Company				
	idered Doubtful	90,574.86		90,574.86	
	Provisions made	90,574.86	_	90,574.86	
Other Adv				00,074.00	
	dered Good		58,868.86		19,623.24
CONOR	40104 C004	-	58,868.86		19,623.24
Note 13.01:	Other Advances represent security deposits for work, bu course of business which are not material in nature. These		ntal deposits an	d advances made	
Note 13.02:	No Loans or advances are due from directors or other office no loan or advances are due from firms or private compan	cers of the company either	r severally or join		
Note 13.03:	The Company has also made the advance to the subsidial Company was in need of funds for liquidity and total amou amounts were advanced without any stipulation as to peri aforesaid subsidiary company is fully eroded. For this reasi its account for the advance so made as detailed in note 13 9A.01. For the reasons as given in this note, the question amounts advanced either during the year or during the com Act 2013 in addition to disclosure made under note 9A rea	nt advanced till the date o od of repayment and also on and also on prudential l above and also for investr of taking any further steps parative year. This is to be	f Balance Sheet free from chargi basis, the Comp ment in shares of	is stated in Note 1 ng of interest. The any has made the f the subsidiary as	13 above. These networth of the due provision in detailed in Note
Note 13.04:			ithout specifying	any terms or peri	od of repaymnet
Note 14:					
OTHER CU	RRENT ASSETS				
Unsecure	ed and considered good				
Intere	st Receivable on Bank Deposit and Bonds	_	2,524.72		3,560.70
			2,524.72		3,560.70
NOTES TO A	ACCOUNTS FORMING PART OF STANDALONE STATEME	ENT OF PROFIT AND LOS	SS FOR THE YE		
		ENT OF PROFIT AND LOS			(in Hundreds
Particulars				₹	(in Hundreds
Particulars Note 15: REVENUE	FROM OPERATIONS			₹	(in Hundreds
Particulars Note 15: REVENUE I	FROM OPERATIONS Note 15.01)			₹	(in Hundreds
Particulars Note 15: REVENUE (also refer N Sale of G	FROM OPERATIONS Jote 15.01) oods & Services (net of Indirect Taxes)	2022-2		₹ 2021	(in Hundreds
Particulars Note 15: REVENUE I (also refer N Sale of G Sale o	FROM OPERATIONS lote 15.01) oods & Services (net of Indirect Taxes) if Goods less returns	2022-2 34,88,572.62	23	₹ 2021: 27,64,468.92	(in Hundreds
Particulars Note 15: REVENUE I (also refer N Sale of G Sale o Consti	FROM OPERATIONS lote 15.01) oods & Services (net of Indirect Taxes) if Goods less returns ruction contract revenue recognised	2022-2 34,88,572.62	55,20,216.62	₹ 2021	(in Hundreds -22 40,67,848.38
Particulars Note 15: REVENUE Calso refer N Sale of G Sale o	FROM OPERATIONS lote 15.01) oods & Services (net of Indirect Taxes) if Goods less returns	2022-2 34,88,572.62 20,31,644.00	55,20,216.62 28,901.18	₹ 2021: 27,64,468.92	(in Hundreds -22 40,67,848.38 17,394.87
Particulars Note 15: REVENUE (also refer N Sale of G Sale o Consti	FROM OPERATIONS Jote 15.01) oods & Services (net of Indirect Taxes) if Goods less returns ruction contract revenue recognised erating Revenue	2022-2 34,88,572.62 20,31,644.00	55,20,216.62	₹ 2021: 27,64,468.92	(in Hundreds -22 40,67,848.38 17,394.87
Particulars Note 15: REVENUE I (also refer N Sale of G Sale o Consti Other Op	FROM OPERATIONS lote 15.01) oods & Services (net of Indirect Taxes) if Goods less returns ruction contract revenue recognised	2022-2 34,88,572.62 20,31,644.00	55,20,216.62 28,901.18	₹ 2021: 27,64,468.92	(in Hundreds)
Particulars Note 15: REVENUE I (also refer N Sale of G Sale o Constit Other Op Note 15.01: Note 16:	FROM OPERATIONS lote 15.01) lote 3.01 lote 3.0	2022-2 34,88,572.62 20,31,644.00	55,20,216.62 28,901.18	₹ 2021: 27,64,468.92	(in Hundreds) -22 40,67,848.38 17,394.87
Particulars Note 15: REVENUE I (also refer N Sale of G Sale o Consti Other Op Note 15.01: Note 16: OTHER INC	FROM OPERATIONS Jote 15.01) oods & Services (net of Indirect Taxes) of Goods less returns ruction contract revenue recognised erating Revenue Note No. 18.01 also forms of part of this note, which	2022-2 34,88,572.62 20,31,644.00	55,20,216.62 28,901.18 55,49,117.80	₹ 2021: 27,64,468.92	(in Hundreds -22 40,67,848.38 17,394.87 40,85,243.26
Particulars Note 15: REVENUE I (also refer N Sale of G Sale o Const Other Op Note 15.01: Note 16: OTHER INC Building IR	FROM OPERATIONS Jote 15.01) oods & Services (net of Indirect Taxes) of Goods less returns ruction contract revenue recognised erating Revenue Note No. 18.01 also forms of part of this note, which COMES (also refer Note 16.01 & 16.02) Rent	2022-2 34,88,572.62 20,31,644.00	55,20,216.62 28,901.18 55,49,117.80	₹ 2021: 27,64,468.92	(in Hundreds) -22 40,67,848.38 17,394.81 40,85,243.26
Particulars Note 15: REVENUE (also refer N Sale of G Sale of Construction Other Op Note 15.01: Note 16: DTHER INC Building F Dividend	FROM OPERATIONS lote 15.01) oods & Services (net of Indirect Taxes) if Goods less returns ruction contract revenue recognised erating Revenue Note No. 18.01 also forms of part of this note, which COMES (also refer Note 16.01 & 16.02) Rent from Non-Current Investments (Non-Trade)	2022-2 34,88,572.62 20,31,644.00	55,20,216.62 28,901.18 55,49,117.80 6,912.00 65.02	₹ 2021: 27,64,468.92	40,67,848.3 17,394.87 40,85,243.26
Particulars Note 15: REVENUE (also refer N Sale of G Sale of Constitution Other Op Note 15.01: Note 16: DTHER INC Building F Dividend Interest o	FROM OPERATIONS Jote 15.01) Sods & Services (net of Indirect Taxes) If Goods less returns ruction contract revenue recognised erating Revenue Note No. 18.01 also forms of part of this note, which COMES (also refer Note 16.01 & 16.02) Rent From Non-Current Investments (Non-Trade) In Income tax Refund	34,88,572.62 	55,20,216.62 28,901.18 55,49,117.80	₹ 2021: 27,64,468.92	40,67,848.3 17,394.87 40,85,243.26
Particulars Note 15: REVENUE i (also refer N Sale of G Sale o Consti Other Op Note 15.01: Note 16: OTHER INC Building F Dividend Interest o Interest o	FROM OPERATIONS lote 15.01) oods & Services (net of Indirect Taxes) if Goods less returns ruction contract revenue recognised erating Revenue Note No. 18.01 also forms of part of this note, which COMES (also refer Note 16.01 & 16.02) Rent from Non-Current Investments (Non-Trade)	34,88,572.62 	55,20,216.62 28,901.18 55,49,117.80 6,912.00 65.02	₹ 2021 2021 27,64,468.92 13,03,379.46	40,67,848.38 17,394.87 40,85,243.26 6,560.00 65.02 1,527.80
Particulars Note 15: REVENUE (also refer N Sale of G Sale of C Constr Other Op Note 15.01: Note 16: OTHER INC Building F Dividend Interest o Interest o Other Inte	FROM OPERATIONS lote 15.01) oods & Services (net of Indirect Taxes) if Goods less returns ruction contract revenue recognised erating Revenue Note No. 18.01 also forms of part of this note, which COMES (also refer Note 16.01 & 16.02) Rent from Non-Current Investments (Non-Trade) in Income tax Refund in Bonds held as Long Current Investment (Non-Trade erest Income Gratuity Fund Asset	34,88,572.62 20,31,644.00 may be referred to.	55,20,216.62 28,901.18 55,49,117.80 6,912.00 65.02 1,160.37	₹ 2021 2021 27,64,468.92 13,03,379.46 =	40,67,848.38 17,394.87 40,85,243.26 6,560.00 65.02 1,527.80 32,582.86 9,499.00
Particulars Note 15: REVENUE also refer N Sale of G Sale of C Constr Other Op Note 15.01: Note 16: DTHER INC Building F Dividend Interest o Interest o Other Inte	FROM OPERATIONS Jote 15.01) oods & Services (net of Indirect Taxes) of Goods less returns ruction contract revenue recognised erating Revenue Note No. 18.01 also forms of part of this note, which COMES (also refer Note 16.01 & 16.02) Rent from Non-Current Investments (Non-Trade) in Income tax Refund in Bonds held as Long Current Investment (Non-Trade) erest Income	34,88,572.62 20,31,644.00 may be referred to.	55,20,216.62 28,901.18 55,49,117.80 6,912.00 65.02 1,160.37 23,759.85 12,821.82	₹ 2021 2021 27,64,468.92 13,03,379.46 =	40,67,848.35 17,394.87 40,85,243.26 6,560.00 65.02 1,527.80 32,582.86 9,499.05 635.60
Particulars Note 15: REVENUE is also refer N Sale of G Sale of Constitution Constit	FROM OPERATIONS Jote 15.01) oods & Services (net of Indirect Taxes) of Goods less returns ruction contract revenue recognised erating Revenue Note No. 18.01 also forms of part of this note, which COMES (also refer Note 16.01 & 16.02) Rent from Non-Current Investments (Non-Trade) on Income tax Refund on Bonds held as Long Current Investment (Non-Trade erest Income Gratuity Fund Asset lale of Property Plant and Equipment	34,88,572.62 20,31,644.00 may be referred to.	55,20,216.62	₹ 2021 2021 27,64,468.92 13,03,379.46 =	40,67,848.34 17,394.87 40,85,243.26 6,560.00 65.02 1,527.80 32,582.86 9,499.05 635.60
Particulars Note 15: REVENUE also refer N Sale of G Sale of C Constr Other Op Note 15.01: Note 16: DTHER INC Building R Dividend Interest o Interest o Other Income of Profit on S Note 16.01:	FROM OPERATIONS lote 15.01) oods & Services (net of Indirect Taxes) if Goods less returns ruction contract revenue recognised erating Revenue Note No. 18.01 also forms of part of this note, which COMES (also refer Note 16.01 & 16.02) Rent from Non-Current Investments (Non-Trade) in Income tax Refund in Bonds held as Long Current Investment (Non-Trade erest Income Gratuity Fund Asset ale of Property Plant and Equipment Other Interest Income represents Interest on Bank & Othe	2022-2 34,88,572.62 20,31,644.00 may be referred to. 2350.00 21409.85 r deposits/advances etc.	55,20,216.62 28,901.18 55,49,117.80 6,912.00 65.02 1,160.37 23,759.85 12,821.82 44,719.06	27,64,468.92 13,03,379.46 = 1508.45 31074.41	40,67,848.38 17,394.87 40,85,243.26 6,560.00 65.02 1,527.80 32,582.86 9,499.08 635.60 50,870.37
Particulars Note 15: REVENUE Also refer N Sale of G Sale of C Consti Other Op Note 15.01: Note 16: DTHER INC Building F Dividend Interest o Interest o Other Inte Income of Profit on S Note 16.01: Note 16.02:	FROM OPERATIONS lote 15.01) oods & Services (net of Indirect Taxes) if Goods less returns ruction contract revenue recognised erating Revenue Note No. 18.01 also forms of part of this note, which COMES (also refer Note 16.01 & 16.02) Rent from Non-Current Investments (Non-Trade) in Income tax Refund in Bonds held as Long Current Investment (Non-Trade erest Income Gratuity Fund Asset ale of Property Plant and Equipment Other Interest Income represents Interest on Bank & Othe	2022-2 34,88,572.62 20,31,644.00 may be referred to. 2350.00 21409.85 r deposits/advances etc.	55,20,216.62 28,901.18 55,49,117.80 6,912.00 65.02 1,160.37 23,759.85 12,821.82 44,719.06	27,64,468.92 13,03,379.46 = 1508.45 31074.41	40,67,848.38 17,394.87 40,85,243.26 6,560.00 65.02 1,527.80 32,582.86 9,499.08 635.66 50,870.37
Particulars Note 15: REVENUE I Sale of G Sale of Constitution Other Op Note 15.01: Note 16: DTHER INC Building F Dividend Interest o Interest o Other Inte Income of Profit on S Note 16.01: Note 16.02: Note 17:	FROM OPERATIONS lote 15.01) oods & Services (net of Indirect Taxes) if Goods less returns ruction contract revenue recognised erating Revenue Note No. 18.01 also forms of part of this note, which COMES (also refer Note 16.01 & 16.02) Rent from Non-Current Investments (Non-Trade) in Income tax Refund in Bonds held as Long Current Investment (Non-Trade erest Income Gratuity Fund Asset ale of Property Plant and Equipment Other Interest Income represents Interest on Bank & Othe	2022-2 34,88,572.62 20,31,644.00 may be referred to. 2350.00 21409.85 r deposits/advances etc.	55,20,216.62 28,901.18 55,49,117.80 6,912.00 65.02 1,160.37 23,759.85 12,821.82 44,719.06	27,64,468.92 13,03,379.46 = 1508.45 31074.41	40,67,848.33 17,394.83 40,85,243.24 6,560.00 65.02 1,527.80 32,582.86 9,499.03 635.66 50,870.33
Particulars Note 15: REVENUE I (also refer N Sale of G Sale of C Constr Other Op Note 15.01: Note 16: OTHER INC Building R Dividend Interest o Interest o Other Inte Income of Profit on S Note 16.01: Note 16.02: Note 17:	FROM OPERATIONS lote 15.01) oods & Services (net of Indirect Taxes) if Goods less returns ruction contract revenue recognised erating Revenue Note No. 18.01 also forms of part of this note, which comes (also refer Note 16.01 & 16.02) Rent from Non-Current Investments (Non-Trade) in Income tax Refund in Bonds held as Long Current Investment (Non-Trade erest Income Gratuity Fund Asset iale of Property Plant and Equipment Other Interest Income represents Interest on Bank & Othe Income by way of Building Rent as disclosed in the above in MATERIAL CONSUMED	2022-2 34,88,572.62 20,31,644.00 may be referred to. 2350.00 21409.85 r deposits/advances etc.	55,20,216.62 28,901.18 55,49,117.80 6,912.00 65.02 1,160.37 23,759.85 12,821.82 44,719.06	27,64,468.92 13,03,379.46 = 1508.45 31074.41	40,67,848.38 17,394.87 40,85,243.26 6,560.00 65.02 1,527.80 32,582.86 9,499.08 635.66 50,870.37
Particulars Note 15: REVENUE also refer N Sale of G Sale of C Construction Other Op Note 15.01: Note 16: Dividend Interest o Other Interest o Other Interest o Other Interest o Interest o Other Interest o Other Interest o Other Interest o Interest o Other Inte	FROM OPERATIONS lote 15.01) oods & Services (net of Indirect Taxes) if Goods less returns ruction contract revenue recognised erating Revenue Note No. 18.01 also forms of part of this note, which COMES (also refer Note 16.01 & 16.02) Rent from Non-Current Investments (Non-Trade) in Income tax Refund in Bonds held as Long Current Investment (Non-Trade erest Income Gratuity Fund Asset iale of Property Plant and Equipment Other Interest Income represents Interest on Bank & Othe Income by way of Building Rent as disclosed in the above in MATERIAL CONSUMED lote 17.01)	2022-2 34,88,572.62 20,31,644.00 may be referred to. 2350.00 21409.85 r deposits/advances etc. ote, represents rent on imm	55,20,216.62 28,901.18 55,49,117.80 6,912.00 65.02 1,160.37 23,759.85 12,821.82 44,719.06 novable property	27,64,468.92 13,03,379.46 = 1508.45 31074.41	40,67,848.38 17,394.87 40,85,243.26 6,560.00 65.02 1,527.80 32,582.86 9,499.08 635.66 50,870.37
Particulars Note 15: REVENUE : (also refer N Sale of G Sale o C Constit Other Op Note 15.01: Note 16: OTHER INC Building F Dividend Interest o Interest o Other Inte Income of Profit on S Note 16.01: Note 16.02: Note 17: COST OF N Calso refer N Opening Inv	FROM OPERATIONS lote 15.01) oods & Services (net of Indirect Taxes) if Goods less returns ruction contract revenue recognised erating Revenue Note No. 18.01 also forms of part of this note, which COMES (also refer Note 16.01 & 16.02) Rent from Non-Current Investments (Non-Trade) in Income tax Refund in Bonds held as Long Current Investment (Non-Trade erest Income Gratuity Fund Asset iale of Property Plant and Equipment Other Interest Income represents Interest on Bank & Othe Income by way of Building Rent as disclosed in the above in MATERIAL CONSUMED lote 17.01)	34,88,572.62 	55,20,216.62	27,64,468.92 13,03,379.46 = 1508.45 31074.41	40,67,848.38 17,394.87 40,85,243.26 6,560.00 65.02 1,527.80 32,582.86 9,499.05 635.60 50.870.37 operating lease
Particulars Note 15: REVENUE (also refer N Sale of G Sale of C Consti Other Op Note 15.01: Note 16: OTHER INC Building F Dividend Interest o Other Inte Income of Profit on S Note 16.01: Note 16.02: Note 17: COST OF N (also refer N Opening Inv	FROM OPERATIONS lote 15.01) oods & Services (net of Indirect Taxes) if Goods less returns ruction contract revenue recognised erating Revenue Note No. 18.01 also forms of part of this note, which COMES (also refer Note 16.01 & 16.02) Rent from Non-Current Investments (Non-Trade) in Income tax Refund in Bonds held as Long Current Investment (Non-Trade erest Income Gratuity Fund Asset iale of Property Plant and Equipment Other Interest Income represents Interest on Bank & Othe Income by way of Building Rent as disclosed in the above in MATERIAL CONSUMED lote 17.01) rentory	34,88,572.62 	55,20,216.62	27,64,468.92 13,03,379.46 = 1508.45 31074.41	40,67,848.38 17,394.87 40,85,243.26 6,560.00 65.02 1,527.80 32,582.86 9,499.09 635.60 50,870.37 operating lease
Particulars Note 15: REVENUE I (also refer N Sale of G Sale of C Constit Other Op Note 15.01: Note 16: OTHER INC Building F Dividend Interest o Other Interest o Other Interest of Profit on S Note 16.01: Note 16.02: Note 17: COST OF N (also refer N Opening Inv	FROM OPERATIONS lote 15.01) oods & Services (net of Indirect Taxes) if Goods less returns ruction contract revenue recognised erating Revenue Note No. 18.01 also forms of part of this note, which COMES (also refer Note 16.01 & 16.02) Rent from Non-Current Investments (Non-Trade) in Income tax Refund in Bonds held as Long Current Investment (Non-Trade erest Income Gratuity Fund Asset iale of Property Plant and Equipment Other Interest Income represents Interest on Bank & Othe Income by way of Building Rent as disclosed in the above in MATERIAL CONSUMED lote 17.01)	2022-2 34,88,572.62 20,31,644.00 may be referred to. 2350.00 21409.85 r deposits/advances etc. ote, represents rent on imm	55,20,216.62	27,64,468.92 13,03,379.46 = 1508.45 31074.41	40,67,848.38 17,394.87 40,85,243.26 6,560.00 65.02 1,527.80 32,582.86 9,499.05 635.60 50.870.37 operating lease

materials involved in the above consumption.



NOTES TO ACCOUNTS FORMING PART OF STANDALONE STATEMENT OF PROFIT AND LOSS FOR THE YEAR ENDING 31ST MARCH, 2023

	lars		2022	-23	2021-	(in Hundreds)
Note 18			2022	-23	2021	-22
PURCH						
	refer Note 18.01)					
	nase less returns			32,49,965.02		26,83,290.90
			-	32,49,965.02	-	26,83,290.90
			=	02,43,300.02	=	20,00,200.00
Note 18	3.01: Information as to stock, purchase a	and sales			₹	(in Hundreds)
SI. No.	Particulars		Opening Stock	Purchases	Sales (Closing Stock
1.	RELATING TO GOODS:					
	Trading Stock:	Current Year	4 46 624 02	E 06 002 92	6 42 020 04	4 24 472 50
	a. Electrical Items	Previous Year	1,46,631.92 1,13,815.23	5,06,903.82 4,37,023.69	6,13,038.84 4,78,025.93	1,24,472.59 1,46,631.92
		Current Year	53,205.46	26,79,066.55	27,73,268.42	42,326.12
	b. Petrol, H S Diesel & Lubricants	Previous Year	43,127.54	21,75,363.80	22,36,115.68	53,205.46
		Current Year	31,587.40	63,994.65	1,02,265.36	16,365.76
	c. Construction Materials	Previous Year	11,294.72	70,903.41	50,327.31	31,587.40
		Current Year	2,31,424.78	32,49,965.02	34,88,572.62	1,83,164.47
	TOTAL	Previous Year	1,68,237.49	26,83,290.90	27,64,468.92	2,31,424.78
2.	RELATING TO SERVICES:					
	Construction contract revenue recognised	Current Year Previous Year			20,31,644.00 13,03,379.46	
						(in Hundreds)
Particu			2022	-23	2021	-22
Note 19						
	SES IN INVENTORY OF STOCK IN TRA	ADE				
(also re	fer Note 19.01)					
,						
Openin	g Stock					
	g Stock k in Trade			2,31,424.78		1,68,237.50
Stoc	•			2,31,424.78		1,68,237.50
Stoc	k in Trade			2,31,424.78 1,83,164.47		
Stoc	k in Trade g Stock		-		-	
Stoc Closin Stoc	k in Trade g Stock	note, which may be re	- eferred to.	1,83,164.47	- =	2,31,424.78
Stoc Closin Stoc	k in Trade g Stock k in Trade 0.01: Note 18.01 also forms part of this n	note, which may be re	- = eferred to.	1,83,164.47	- =	2,31,424.78
Stoc Closin Stoc Note 19 Note 20 EMPLO	k in Trade g Stock k in Trade 9.01: Note 18.01 also forms part of this n 1: 1: 1: 1: 1: 1: 1: 1: 1: 1	note, which may be re	- eferred to.	1,83,164.47	- =	2,31,424.78
Stoc Closin Stoc Note 19 Note 20 EMPLO (also	k in Trade g Stock k in Trade 9.01: Note 18.01 also forms part of this note 1: 1: 1: 1: 1: 1: 1: 1: 1: 1	note, which may be re	- = eferred to.	1,83,164.47	- -	2,31,424.78 (63,187.28)
Stoc Closin Stoc Note 19 Note 20 EMPLO (also	k in Trade g Stock k in Trade 9.01: Note 18.01 also forms part of this n 1: 1: 1: 1: 1: 1: 1: 1: 1: 1	note, which may be re	eferred to.	1,83,164.47	=	2,31,424.78 (63,187.28)
Stoc Closin Stoc Note 19 Note 20 EMPLO (also Salar	k in Trade g Stock k in Trade 9.01: Note 18.01 also forms part of this note 1: 1: 1: 1: 1: 1: 1: 1: 1: 1	note, which may be re	eferred to.	1,83,164.47 48,260.31	=	2,31,424.78 (63,187.28)
Note 19 Note 20 EMPLO (also Salar Sales	k in Trade g Stock k in Trade 9.01: Note 18.01 also forms part of this note 1.02: NYEES' BENEFITS EXPENSE refer Note 20.01) ies and Wages, Incentive allowances	note, which may be re	eferred to.	1,83,164.47 48,260.31 1,83,154.54	=	2,31,424.78 (63,187.28)
Note 19 Note 20 EMPLO (also Salar Sales	k in Trade g Stock k in Trade 0.01: Note 18.01 also forms part of this n 1: YEES' BENEFITS EXPENSE refer Note 20.01) ies and Wages, Incentive allowances is Incentive e encashment	note, which may be re	- eferred to.	1,83,164.47 48,260.31 1,83,154.54 13,705.90	- =	2,31,424.78 (63,187.28) 1,59,462.00
Note 19 Note 20 EMPLO (also Salar Sales Leav Bonu	k in Trade g Stock k in Trade 0.01: Note 18.01 also forms part of this n 1: YEES' BENEFITS EXPENSE refer Note 20.01) ies and Wages, Incentive allowances is Incentive e encashment	note, which may be re	eferred to.	1,83,164.47 48,260.31 1,83,154.54 13,705.90 3,269.31	=	2,31,424.78 (63,187.28) 1,59,462.00 1,315.17 9,007.86
Note 19 Note 20 EMPLO (also Salar Sales Leav Bonu Contri	k in Trade g Stock k in Trade 0.01: Note 18.01 also forms part of this n : YEES' BENEFITS EXPENSE refer Note 20.01) ies and Wages, Incentive allowances in Incentive e encashment s	note, which may be re	eferred to.	1,83,164.47 48,260.31 1,83,154.54 13,705.90 3,269.31 10,877.74	=	2,31,424.78 (63,187.28) 1,59,462.00 1,315.17 9,007.86 30,126.96
Note 19 Note 20 EMPLO (also Salar Sales Leav Bonu Contri	k in Trade g Stock k in Trade g Stock k in Trade 1.01: Note 18.01 also forms part of this n b: IYEES' BENEFITS EXPENSE refer Note 20.01) ies and Wages, Incentive allowances is Incentive e encashment s ibution to Provident and other funds uity Premium	note, which may be re	eferred to.	1,83,164.47 48,260.31 1,83,154.54 13,705.90 3,269.31 10,877.74 32,902.34 10,246.67	=	2,31,424.78 (63,187.28) 1,59,462.00 1,315.17 9,007.86 30,126.96 10,223.46
Note 19 Note 20 EMPLC (also Salar Sales Leav Bonu Contri	k in Trade g Stock k in Trade g.01: Note 18.01 also forms part of this n i: IYEES' BENEFITS EXPENSE refer Note 20.01) ies and Wages, Incentive allowances is Incentive e encashment s ribution to Provident and other funds	note, which may be re	eferred to.	1,83,164.47 48,260.31 1,83,154.54 13,705.90 3,269.31 10,877.74 32,902.34	=	1,59,462.00 - 1,315.17 9,007.86 30,126.96 10,223.46 5,216.65
Note 19 Note 20 EMPLC (also Salar Sales Leav Bonu Contri	k in Trade g Stock k in Trade g Stock k in Trade 0.01: Note 18.01 also forms part of this n b: YYEES' BENEFITS EXPENSE refer Note 20.01) ies and Wages, Incentive allowances s Incentive e encashment s iibution to Provident and other funds iity Premium iibution to ESI	note, which may be re	eferred to.	1,83,164.47 48,260.31 1,83,154.54 13,705.90 3,269.31 10,877.74 32,902.34 10,246.67 5,777.64	=	2,31,424.78 (63,187.28) 1,59,462.00 - 1,315.17 9,007.86 30,126.96 10,223.46
Note 15 Note 20 EMPLC (also Salar Sales Leave Bonu Contract Contract Staff	k in Trade g Stock k in Trade g Stock k in Trade 0.01: Note 18.01 also forms part of this n b: YYEES' BENEFITS EXPENSE refer Note 20.01) ies and Wages, Incentive allowances s Incentive e encashment s iibution to Provident and other funds iity Premium iibution to ESI		-	1,83,164.47 48,260.31 1,83,154.54 13,705.90 3,269.31 10,877.74 32,902.34 10,246.67 5,777.64 4,810.48 2,64,744.62	= = er Note No. 26.08	2,31,424.78 (63,187.28) 1,59,462.00 1,315.17 9,007.86 30,126.96 10,223.46 5,216.65 4,462.85 2,19,814.95
Note 15 Note 20 EMPLC (also Salar Sales Leav Bonu Contract Contract Staff	k in Trade g Stock k in Trade g Stock k in Trade 1.01: Note 18.01 also forms part of this n b: IYEES' BENEFITS EXPENSE refer Note 20.01) ies and Wages, Incentive allowances is Incentive e encashment s ibution to Provident and other funds uity Premium ibution to ESI Welfare Expenses 1.01: Disclosure as required under Accor		-	1,83,164.47 48,260.31 1,83,154.54 13,705.90 3,269.31 10,877.74 32,902.34 10,246.67 5,777.64 4,810.48 2,64,744.62	 er Note No. 26.08	2,31,424.78 (63,187.28) 1,59,462.00 1,315.17 9,007.86 30,126.96 10,223.46 5,216.65 4,462.85 2,19,814.95
Note 15 Note 20 EMPLC (also Salar Sales Leav Bonu Contri Staff Note 20 Note 20	k in Trade g Stock k in Trade g Stock k in Trade 1.01: Note 18.01 also forms part of this n b: IYEES' BENEFITS EXPENSE refer Note 20.01) ies and Wages, Incentive allowances is Incentive e encashment s ibution to Provident and other funds uity Premium ibution to ESI Welfare Expenses 1.01: Disclosure as required under Accor		-	1,83,164.47 48,260.31 1,83,154.54 13,705.90 3,269.31 10,877.74 32,902.34 10,246.67 5,777.64 4,810.48 2,64,744.62	= == er Note No. 26.08	2,31,424.78 (63,187.28) 1,59,462.00 1,315.17 9,007.86 30,126.96 10,223.46 5,216.65 4,462.85 2,19,814.95
Note 15 Note 20 EMPLO (also Salar Sales Leav Bonu Contr Staff Note 20 Note 21	k in Trade g Stock k in Trade g Stock k in Trade 0.01: Note 18.01 also forms part of this n b: VYEES' BENEFITS EXPENSE refer Note 20.01) ies and Wages, Incentive allowances is Incentive e encashment s ribution to Provident and other funds iffy Premium ribution to ESI Welfare Expenses 0.01: Disclosure as required under Accord		-	1,83,164.47 48,260.31 1,83,154.54 13,705.90 3,269.31 10,877.74 32,902.34 10,246.67 5,777.64 4,810.48 2,64,744.62	- - - er Note No. 26.08	2,31,424.78 (63,187.28) 1,59,462.00 1,315.17 9,007.86 30,126.96 10,223.46 5,216.65 4,462.85 2,19,814.95
Note 19 Note 20 EMPLO (also Salar Sales Leav Bonu Contr Gratu Contr Staff Note 20 Note 21 FINANC	k in Trade g Stock k in Trade g Stock k in Trade 0.01: Note 18.01 also forms part of this n b: YYEES' BENEFITS EXPENSE refer Note 20.01) ies and Wages, Incentive allowances s Incentive e encashment s inibution to Provident and other funds uity Premium ribution to ESI Welfare Expenses 0.01: Disclosure as required under Accounts EE COSTS		-	1,83,164.47 48,260.31 1,83,154.54 13,705.90 3,269.31 10,877.74 32,902.34 10,246.67 5,777.64 4,810.48 2,64,744.62 its is given under	- - er Note No. 26.08	2,31,424.78 (63,187.28) 1,59,462.00 - 1,315.17 9,007.86 30,126.96 10,223.46 5,216.65 4,462.85 2,19,814.95 3.
Note 19 Note 20 EMPLO (also Salar Sales Leav Bonu Contr Gratu Contr Staff Note 20 Note 21 FINANC	k in Trade g Stock k in Trade g Stock k in Trade 0.01: Note 18.01 also forms part of this n b: PYEES' BENEFITS EXPENSE refer Note 20.01) ies and Wages, Incentive allowances is Incentive e encashment s ribution to Provident and other funds uity Premium ribution to ESI Welfare Expenses 0.01: Disclosure as required under Accounts EE COSTS est on Bank Overdraft		-	1,83,164.47 48,260.31 1,83,154.54 13,705.90 3,269.31 10,877.74 32,902.34 10,246.67 5,777.64 4,810.48 2,64,744.62 its is given under	= er Note No. 26.08	2,31,424.78 (63,187.28) 1,59,462.00 1,315.17 9,007.86 30,126.96 10,223.46 5,216.65 4,462.85 2,19,814.95
Note 15 Note 20 EMPLO (also Salar Sales Leav Bonu Contr Staff Note 20 Note 21 FINANC	k in Trade g Stock k in Trade g Stock k in Trade 0.01: Note 18.01 also forms part of this n b: VYEES' BENEFITS EXPENSE refer Note 20.01) ies and Wages, Incentive allowances s Incentive e encashment s ibution to Provident and other funds uity Premium ribution to ESI Welfare Expenses 0.01: Disclosure as required under Accounts ECE COSTS est on Bank Overdraft Charges		-	1,83,164.47 48,260.31 1,83,154.54 13,705.90 3,269.31 10,877.74 32,902.34 10,246.67 5,777.64 4,810.48 2,64,744.62 its is given under	- - er Note No. 26.08 - =	2,31,424.78 (63,187.28) 1,59,462.00 1,315.17 9,007.86 30,126.96 10,223.46 5,216.65 4,462.85 2,19,814.95
Note 15 Note 15 Note 15 Note 20	k in Trade g Stock k in Trade g Stock k in Trade 0.01: Note 18.01 also forms part of this n b: VYEES' BENEFITS EXPENSE refer Note 20.01) ies and Wages, Incentive allowances s Incentive e encashment s ibution to Provident and other funds uity Premium ribution to ESI Welfare Expenses 0.01: Disclosure as required under Accounts ECE COSTS est on Bank Overdraft Charges	unting Standard 15 i.	-	1,83,164.47 48,260.31 1,83,154.54 13,705.90 3,269.31 10,877.74 32,902.34 10,246.67 5,777.64 4,810.48 2,64,744.62 its is given under	= er Note No. 26.08	2,31,424.78 (63,187.28) 1,59,462.00 1,315.17 9,007.86 30,126.96 10,223.46 5,216.65 4,462.85 2,19,814.95 3.
Note 15 Note 20 EMPLC (also Salar Sales Leav Bonu Contract Contract Staff Note 20 Note 21 FINANC Interest Bank Note 22 DEPRE	k in Trade g Stock k in Trade g Stock k in Trade 9.01: Note 18.01 also forms part of this note in the state of the state	unting Standard 15 i.	-	1,83,164.47 48,260.31 1,83,154.54 13,705.90 3,269.31 10,877.74 32,902.34 10,246.67 5,777.64 4,810.48 2,64,744.62 its is given under	= er Note No. 26.08	2,31,424.78 (63,187.28) 1,59,462.00 1,315.17 9,007.86 30,126.96 10,223.46 5,216.65 4,462.85 2,19,814.95 3.



NOTES TO ACCOUNTS FORMING PART OF STANDALONE STATEMENT OF PROFIT AND LOSS FOR THE YEAR ENDING 31ST MARCH, 2023

₹ (in Hundreds)

Particulars	2022-2	:3	2021-	·22
Note 23:				
OTHER EXPENSES				
(also refer Note 23.01)				
Freight Inwards		3,125.35		1,813.55
Wages & Other Constructions Expenses		6,87,253.93		4,96,776.55
Repairs & Maintenance:				
Building Repairs	298.73		91.05	
Other Repairs	18,421.14	18,719.87	20,445.88	20,536.93
Payment to Auditor		_		
Statutory Audit	4,000.00		3,750.00	
Taxation Matters	750.00		720.00	
GST	855.00	5,605.00	804.60	5,274.60
Insurance		1,291.03		1,417.38
Directors' Sitting fees		120.00		120.00
Indirect Taxes		24.57		29.02
Bad debt written off		2,866.18		-
Printing & Stationery		4,200.17		3,623.27
Light & Water Charges		3,738.32		3,422.38
Rent		3,870.00		3,600.00
Rates, Taxes and Filing Fees		2,844.62		3,237.52
Travelling Expenses		460.87		271.19
Telephone Charges		732.72		2,029.09
Legal and Professional Charges		10,405.38		8,689.95
Other Expenses	_	32,865.70	_	27,163.04
TOTAL	_	7,78,123.71	_	5,78,004.47
Note 23.01: Rent as disclosed in the above note, represents ren	t on immovable property	y on the cancella	able operating le	ease.
Note 24: EXCEPTIONAL ITEMS				

	••	•		•											
ΕX	С	E	P	TI	C	10	14	١L	_	ľ	T	E	N	S	

EXCEPTIONAL EXPENSES: Provision for Contingonolog

EXPENSES ote 25:	<u>-</u> _	(16,846.29)
Provision for Contingencies		16,846.29

EXPENSES	-	(16,846.29)
Note 25:		
EARNING PER EQUITY SHARE (Also refer Note 25.01)		
a) Net Profit available for equity shareholders	52165.49	42254.35
(Used as numerator)		
b) Weighted average No. of Equity Shares	17,48,698	17,48,698
(Used as denominator)		
c) Basic Earnings per share (a/b) in ₹ Ps.	2.98	2.42
d) No. of Equity Shares (diluted)	22,47,830	22,47,830
(Used as denominator)		
e) Diluted Earnings per share (a/d) in ₹ Ps.	2.32	1.88

Note 25.01: There are no extra-ordinary items and therefore the question of calculating earning per share after adjusting such items does not arise. Out of the above 22,47,830 No. of shares 10,00,000 No. of shares are of ₹10 each fully paid and 12,47,830 No. of shares are of ₹10

NOTES TO STANDALONE BALANCE SHEET & STATEMENT OF PROFIT & LOSS FOR THE YEAR ENDING 31ST MARCH, 2023

NOTE 26: Corporate Information, Summary of Significant Accounting Policies and Other Disclosures Corporate Information:

The Registered office of Manipal Industries Limited (the "Company") is at Manipal (State: Karnataka). The Company is registered as a Public limited company. The main business of the Company is to undertake and execute civil construction contracts, to trade in electronic goods, Petrol/Diesel, Lubricants and related items etc. The Company is having one wholly owned subsidiary company i.e., M/s TVP Consultants Limited, having its registered office at Chennai. Though the Company has become the Small and Medium Sized Company during the comparative year i.e year ending 31st March 2022, it continues to follow the Accounting Standard as applicable to Companies other than the "Small and Medium Sized Company", in accordance with rule 5 of the Companies (Accounting Standards) Rules 2021.

The amounts in financial statement rounded off to hundreds with two decimals thereof, except otherwise stated.

The Balance Sheet and the Statement of Profit and Loss have been prepared and presented in the format prescribed in Division I of Schedule III to Companies Act, 2013 after including therein the heads, to the extent applicable to the Company. The Statement of Cash Flows has been prepared as per the requirements of AS 3 "Cash Flows Statement". The disclosures as prescribed in Division I of Schedule III to the Companies Act, 2013 have been presented by way of notes forming part of the financial statements along with other disclosures required under Company (Accounting Standard) Rules 2021. The disclosures both under Schedule III to Companies Act 2013 and Accounting Standard are being made to the extent applicable to the

26.01 Accounting Policies:

A. Basis of Accounting and Revenue Recognition:

The Standalone Financial statements of the Company have been prepared in accordance with the Generally Accepted Accounting Principles in India to comply with the Accounting Standards specified under Section 133 of the Companies Act, 2013, read with Rule 7 of the Companies (Accounts) Rules, 2014 i.e., the Companies (Accounting Standard) Rules 2021 and the relevant provisions of the Companies

The accounts are prepared under historical cost convention and all significant items of income and expenditure are accounted on accrual system of accounting. The accounting policies adopted in the preparation of the standalone financial statements are consistent with those followed in the previous year.

Revenue from "Fixed Price" construction contracts recognised under "Percentage of Completion Method", is measured by reference to the percentage of work completed up to the date of the Balance Sheet, to the total value of work for each contract. Work-in-Progress, if any, comprises of cost incurred for such contract/s, wherever such work is in the initial stages. Accordingly, the amounts due to/from customer's for contract work are being arrived at. Such dues are being disclosed as "Trade Receivables" under the head "Current Assets" or as "Advance from Customers", under the head "Current Liabilities" as the case may be. There are no other type of construction contracts.

Revenue from "Sale of Goods" is recognized when significant risks and rewards in respect of ownership are transferred to customers. Income of the nature "Interest" is recognised on the time proportionate method. "Dividend income" is recognised when the unconditional right to receive the income is established. Income by way of "Rent on Building" in respect of cancellable operating lease is recognized on accrual basis over the period of lease under time proportion method.

The preparation of Standalone Financial Statements in conformity with Generally Accepted Accounting Principles requires management to make estimates and assumptions that affect the reported amounts of assets & liabilities and disclosure of contingent liabilities at the date of the Standalone Financial Statements and the results of operations during the reporting period end. Although these estimates are based upon management's best knowledge of current events and actions, actual results could differ from these estimates. The difference between the actual results and estimates are being recognised in the period in which the results are known/materialized.

Property, Plant and Equipment & Depreciation:

The Company is following "Cost Model" to disclose Property, Plant and Equipment.

Freehold land is carried at historical cost. All other items of 'Property. Plant and Equipment' are stated at historical cost less accumulated depreciation and accumulated impairment losses if any. Historical cost includes expenditure that is directly attributable to the acquisition of the items such as purchase price, freight, duties and levies. Such cost includes the cost of replacing parts of the 'Property, Plant and Equipment' and the borrowing cost till the date of installation of qualifying asset and any attributable cost of bringing the asset to its working condition for its intended use.

Subsequent costs are included in the asset's carrying amount or recognized as a separate asset, as appropriate, only when it is probable that future economic benefits associated with the item will flow to the Company and the cost of the item can be measured reliably. The carrying amount of any component accounted for as a separate asset is derecognized when replaced. All other repairs and maintenance are charged to profit and loss during the reporting period in which they are incurred.

An item of 'Property, Plant and Equipment' and any significant part initially recognized is derecognized upon disposal or when no future economic benefits are expected from its use or disposal. Any gain or loss arising on de-recognition of the asset (calculated as the difference between the net disposal proceeds and the carrying amount of the asset) is included in the Statement of Profit and Loss when the asset is

Further, when each major inspection is performed, its cost is recognized in the carrying amount of the item of 'Property, Plant and Equipment' as a replacement if the recognition criteria are satisfied. Machinery spares if any, which are specific to a particular item of 'Property, Plant and Equipment' and whose use is expected to be irregular are capitalized as 'Property, Plant and Equipment'.

Spare parts if any, are capitalized when they meet the definition of 'Property, Plant and Equipment' i.e., when the Company intends to use these for more than a period of 12 months.

The Fixed Tangible Assets held by the Company does not involve decommissioning cost and the cost of removal of such assets is not material considering the size of the Company. Considering this aspect, the Company has not made any policies for capitalizing the

Depreciation on 'Property, Plant & Equipment' generally is provided on the straight-line method over the useful lives of the assets in terms of Schedule II of the Companies Act, 2013. Depreciation for the assets purchased/sold during the period is proportionately charged. Improvements to buildings are amortized over the period of remaining useful life of the building. The residual values, useful lives and methods of depreciation of 'Property, Plant and Equipment' are reviewed at each financial year end and adjusted prospectively, if appropriate and under such circumstances the appropriate disclosure will be made in the notes to accounts.

Long Term Investments are stated at cost. Cost includes the amount of direct expenses incurred to acquire the Investment. The Company has the policy of making provisions for diminution in the value of investments to recognize decline, other than temporary. The Company does not own any immovable property held as investments and accordingly has not made any policies for such investments.

Inventory:
Stock of Inventory i.e., Raw Materials, Work-in-Progress, Trading materials etc. are valued at lower of cost or net realisable value adopting First in First Out Method (i.e., FIFO). Cost of inventories shall comprise all costs of purchase, costs of conversion and other costs incurred in bringing the inventories to their present location and condition. Cost also includes expenses incurred towards wages and other related items. Spare parts which do not meet definition of Property Plant and Equipment, i.e., when the company intends to use these during the period of 12 months or less, are being considered as Inventory. The FIFO formula assumes that the items of inventory that were purchased or produced first are sold or utilised first, and consequently the items remaining in inventory at the end of the period are those most recently purchased or produced. Cost of work-in-progress (if any) is determined on the basis of cost attributable to the contract.

F. Tax on Income:

The Company has charged off the Current Income Tax to the Statement of Profit and Loss. Deferred Tax Assets/Liabilities recognised/provided are in accordance with the Accounting Standard 22. Deferred tax is measured based on the tax rates and the tax laws enacted or substantively enacted at the Balance Sheet date, on the timing differences being the difference between the taxable income and accounting income that originate in one period and are capable of reversal in one or more subsequent period. Deferred tax Asset is recognised, subject to the considerations of prudence. Deferred tax asset so recognised, is being netted off to deferred tax liability or vice versa. Advance Income Tax Paid including Tax deducted at source, tax paid on self-assessment or otherwise) and provision for current Income Tax (if any) are presented in the Balance Sheet after setting off the same against each other.

Employee Benefits:

The Company's "Retirement Benefit Plan" & "Other Benefit Plans" comprises of Contribution to Provident Fund, Employee State Insurance, and Gratuity and Leave Encashment.

Contribution to Provident Fund and Employee State Insurance is being made at pre-determined rates and are charged to the Statement of Profit & Loss. The Company's Liability to Gratuity to employees is covered by Group Gratuity policy of Life Insurance Corporation of India and accordingly the premium paid, is charged to the Statement of Profit & Loss. Deficit/Surplus of present value of obligations (under Gratuity policy) over the fair value of Gratuity plan asset duly charged/recognized to the Statement of Profit & Loss, on year-to-year basis. Provision for leave encashment is being made on estimated basis

There are no other retirement & employee benefits being provided by the Company.

Borrowing Costs:

Borrowing costs are recognized as an expense in the year in which they are incurred except those which are directly attributable to acquisition/ construction of qualifying fixed assets (as defined under Accounting Standard 16), till the time such assets are ready for use, in which case the borrowing costs are capitalized as part of the cost of the asset.

Contingent Liabilities/Assets:

Provisions involving substantial degree of estimation in measurement are recognised when there is a present obligation as a result of past events and it is probable that there will be an outflow of resources. Provisions not made in the account (which otherwise should have been made) are disclosed by way of appropriate note. Contingent liabilities (if any) are not recognized but are disclosed in the notes. Contingent assets are neither recognized nor disclosed in the standalone Financial Statements.

Impairment of Assets:

The Company has framed the policy of impairing the asset, when carrying value of the assets exceeds its recoverable amount, under the circumstances when the Company is having the sources of information (whether internal or external) that an impairment loss may have occurred. Accordingly, impairment losses will be charged to Statement of Profit and Loss in the year in which an asset is identified as impaired. The impairment losses recognised in prior accounting periods is reversed if there has been a change in the estimate of the recoverable amount.

Earnings per Share:

Basic earnings per share is calculated by dividing the net profit or loss for the year attributable to equity shareholders (after deducting attributable taxes) by the weighted average number of equity shares outstanding during the year. Diluted earnings per share, if any, is computed using the weighted average number of equity shares and dilutive potential equity share outstanding during the period except when the results would be

Rent paid/payable on cancellable operating lease, is charged to the Statement of profit and loss on accrual basis over the term of the lease on straight line basis. Rent received/receivable on the cancellable operating lease, is recognised as income on accrual basis, over the term of the lease on straight line basis.

Operating Cycle:

Based on the nature of activities of the Company, the Company has determined its operating cycle as 12 months for the purpose of classification of its assets and liabilities as current and non-current.

Cash Flow Statement

The Company has prepared the Cash Flow Statement in compliance with the Section 129 read along with the Section 2(40) of the Companies Act, 2013. Cash flows are reported using the indirect method, whereby profit/(loss) after tax is adjusted for the effects of transactions of non-cash nature and any deferrals or accruals of past or future cash receipts or payments. The cash flows from operating, investing and financing activities of the Company are segregated based on the available information. Cash comprises cash in hand and demand deposits with banks. Cash equivalents are short-term balances (with an original maturity of three months or less from the date of acquisition) and highly liquid investments that are readily convertible into known amounts of cash and which are subject to insignificant risk of changes in value.

Segment Reporting

The Company is required to prepare Consolidated financial statement to incorporate financials of subsidiary Company. Accordingly, the segment information is being furnished on the basis of Consolidated Financial Statements in notes to Consolidated Financial Statements.

Events occurring after the Balance Sheet Date:

Dividends if any, pertaining to the financial year, but declared after the Balance Sheet, are not recognized as a liability and the same is being disclosed in the notes to accounts.

26.02 Contingent and Other Liability:

There are no contingent liabilities as on 31st March 2023.

26.03 List of related parties with whom the transactions have taken place during the year:

- Subsidiary Company (wholly owned): TVP Consultants Limited, Chennai Key Management Personnel: Sri T Harish Pai, Manipal (the Technical Director)
- Relative of Key Management Personnel: Smt. Kanchana Pai Sri Ramakrishna Theatre Limited, Udupi (Associate Company)
- Academy of General Education, Manipal (Major Shareholder)

The details of transactions are as follows:

₹ (in Hundreds)

Г	Particulars	Current Year	Previous Year
A.	Advances, Deposits and loans to related parties by the Company, which is due as on the Balance Sheet Date	90574.86	90574.86
	Related to Subsidiary Company:		
	TVP Consultants Limited		

₹ (in Hundreds)

	Particulars	Current Year	Previous Year
B.	Remuneration Paid during the year (including Management contribution to PF, perquisites etc.) Key Management Personnel: Sri T. Harish Pai Technical Director	16727.33	13781.32
C.	Professional charges paid during the year Relative of Key Management Personnel: Smt. Kanchana Pai	1200.00	1200.00
D.	Construction revenue accrued during the year From Major Share Holder Academy of General Education	39481.82	25484.68
E.	Amount of Trade Receivables as on reporting date From Major Share Holder Academy of General Education	1788.53	2374.42
F.	Investments held as on the Balance Sheet Date: a) In equity shares of Subsidiary Company TVP Consultants Limited- 2453 hundreds (PY 2453 hundreds) equity shares of ₹10 each fully paid ₹24530 hundreds (PY ₹24530 hundreds) b) In equity shares of Associate Company Sri Ramakrishna Theatre Limited 139418 equity shares of ₹10 each fully paid ₹190074.32 Hundreds (PY ₹190074.32 Hundreds)	214604.32	214604.32
G.	Total Provisions as on the date of Balance Sheet: a) In respect of Investments in Subsidiary Company ₹24530 Hundreds (PY ₹24530 Hundreds) b) Advance to Subsidiary Company ₹90574.86 Hundreds (PY ₹90574.86 Hundreds) (Both the cases: TVP Consultants Limited)	115104.80	115104.80

Related Party Transactions given above are as identified by the Management.

Commitments with related parties:

As at year end March 31, 2023, there is no commitment outstanding with any of the related parties,

The remuneration to KMPs do not include provisions for gratuity as separate actuarial valuation are not available.

The transactions from related parties are made on terms equivalent to those that prevail in arm's length transactions. Outstanding balances at the year-end are unsecured and settlement will occur in cash.

- 26.04 The management is of the opinion that the carrying cost of the assets does not exceed its recoverable amount. Further the Company does not have any information whether internal or external, that indicates that "impairment loss may have occurred". Accordingly, the question of impairment of assets does not arise.
- 26.05 The Board is of the opinion that the assets other than Fixed Assets and Non-Current Investments (as included under Note No. 9B to 14) have in the ordinary course of business, value equal to the amount at which they are stated in the Balance Sheet.
- 26.06 The Company has, in all material respects, an adequate internal financial controls system over financial reporting and such internal financial controls over financial reporting were operating effectively as on 31st March 2023.
- 26.07 a) The Company has not granted any Loans or Advances in the nature of loans to promotors, directors, Key Managerial personnel and related parties (as defined under Companies Act 2013) at any time during year or at any time during the comparative year. However, the loans granted to subsidiary company (duly provided for) was granted during the earlier year/s from time to time, as disclosed in note 13 read with note 13.03 and 26.14 of financial statement.
 - b) The Company has not borrowed any amount from Banks and Financial Institutions on the basis of security of current assets other than the short-term borrowings on pledge of term deposits. The Company has not borrowed any amount from Banks and Financial Institutions for any specific purpose. The Company has not committed any default in repayment of Borrowings (including interest thereof) from Banks and Financial Institutions. The Company has not been declared as wilful defaulter by any Bank or Financial Institution or any lender. The Company has not created any charge against the assets of the Company.
 - c) The Company has not entered into any transactions with the Companies struck off under section 248 of Companies Act 2013 either during the year or during comparative year.
 - d) No proceedings pending against the Company for holding any benami property under the Benami Transactions (Prohibition) Act 1988 and rules made thereunder. There are no transactions not recorded in the books of accounts, which necessitated the surrender or disclosure of income during the year in income tax assessments under Income Tax Act 1961. The Company has not traded and or invested in Crypto Currency or Virtual Currency during the financial year. Accordingly, the question of making any disclosure in respect of aforesaid aspects does not arise.
 - e) The management of the company hereby represents that to the best of its knowledge and belief, no funds have been advanced or loaned or invested (either from borrowed funds or share premium or any other sources or kind of funds) by the company to or in any other person(s) or entity, including foreign entity, with the understanding, whether recorded in writing or otherwise, that the intermediary shall whether directly or indirectly lend or invest in other persons or entities identified in any manner whatsoever by or on behalf of the company (ultimate beneficiaries) or provide any guarantee, security or the like on behalf of the ultimate beneficiaries.
 - f) The management has also hereby represents that, to the best of its knowledge and belief, no funds have been received by the company from any persons or entities, including foreign entities, with the understanding, whether recorded in writing or otherwise, that the company shall, whether directly or indirectly lend or invest in other persons or entities identified in any manner whatsoever by or on behalf of the funding party (Ultimate beneficiaries) or provide any guarantee, security or the like on behalf of the Ultimate Beneficiaries.

26.08 Employee Benefits

Brief description of the Plans:

a) The Company has two schemes for long-term benefits namely provident fund and gratuity. In case of funded schemes, the funds are recognized by the Income tax authorities and administered through trustees/appropriate authorities. The Company's defined contribution



plan is employees' provident fund (under the provisions of the Employees' Provident Funds and Miscellaneous Provisions Act, 1952) wherein the Company has no further obligation beyond making the contributions.

The Company is also contributing towards Employee State Insurance Plan, as per statutory requirements, wherein the Company has no further obligation beyond making the contributions.

The Company is also providing employee benefit by way of encashment of earned leave. The provision for the same has been made on estimated basis. The amount involved thereon is not material, considering the size of the Company. The Company has not opted for actuarial valuation, considering the cost involved and also the concept of materiality.

The Company's defined benefit plan is gratuity.

b) Charge to the Statement of Profit and Loss based on contributions:

The Company's contribution to Provident Fund charged to Statement of Profit and Loss during the year is ₹32902.34 Hundreds (PY: ₹30126.96 Hundreds) (which includes other charges such administration charges etc.)

The Company's Contribution to Employee State Insurance Plan charged to Statement of Profit and Loss during the year is ₹5777.64 Hundreds (PY ₹5216.65 Hundreds)

The details of provision for leave encashment are as under: Provision as on 1st day of April 2022 is ₹11200.15 Hundreds (PY: ₹11558.03 Hundreds). Amount charged to the Statement of profit & loss during the year is ₹3269.31 Hundreds (PY: ₹1315.17 Hundreds). Actual payment during the year: ₹1084.60 Hundreds (PY: ₹1673.05 Hundreds) Provision as on 31st day of March 2023 ₹13384.86 Hundreds (PY: ₹11200.15 Hundreds).

The amount of premium contributed to LIC of India towards Group Gratuity Premium is ₹10246.67 Hundreds (PY: ₹10223.46 Hundreds).

c) Disclosures for defined gratuity benefits plans based on actuarial reports obtained from Life Insurance Corporation of India as on 31.03.2023:

₹ (in Hundreds)

		2022-23	2021-22
1	Principal actuarial assumptions used:		
	Discount rate (p.a.)	7.25%	7.00%
	Salary Escalation	4.21%	5.00%
2	Changes in present value of obligation:		
	Opening value of obligations	74647.24	86494.44
	Current service cost	3469.34	4144.04
	Interest cost	5411.92	6054.61
	Actuarial loss/(gain)	(5209.40)	(4068.31)
	Benefits paid	(7782.98)	(17977.50)
	Closing value of obligations	70536.12	74647.24
3	Changes in Fair Value of Assets:		
	Opening fair value of plan assets	85862.65	88210.77
	Expected/Actual return on plan assets	6244.51	6149.57
	Contributions by employer	10249.17	9479.82
	Benefits paid	(7782.98)	(17977.50)
	Closing fair value of plan assets	94573.35	85862.66
4	Fair value of Assets:		
	Fair value of plan assets as at Beginning of the Year	85862.65	88210.77
	Actual return on plan assets	6244.51	6149.57
	Contributions	10249.17	9479.82
	Benefits Paid	(7782.98)	(17977.50)
	Fair value of plan assets as at year end	94573.35	85862.66
	Funded Status	24037.23	11215.42
5	Actuarial Gain/Loss recognized		
	Actuarial (Gain)/Loss on Obligations	5209.40	4068.31
	Actuarial (Gain)/Loss for the year- plan assets	Nil	Nil
	Actuarial (Gain)/Loss on Obligations	(5209.40)	(4068.31)
	Actuarial (Gain)/Loss recognized in the year	(5209.40)	(4068.31)
6	Amount Recognized in the Balance Sheet:	(=====)	(1000101)
	Present value of obligations as at year end	70536.12	74647.24
	Fair value of plan assets as at year end	94573.35	85862.66
	Funded Status	24037.23	11215.42
	Net asset/(liability) recognized	24037.23	11215.42
7	Expenses Recognized in the Statement of Profit and Loss:	2 1001 120	11210112
•	Current service cost	3469.34	4144.00
	Interest Cost	5411.92	6054.61
	Expected return on plan assets	(6244.51)	(6149.57)
	Net actuarial loss/(gain) recognized in the current year	(5209.40)	(4068.31)
	Effect of the limit in Para 59(b) of AS 15	(3203.40)	*
	Total expense	(2572.65)	(192.70)
/±\ I	formation not furnished by Life Incurance Corporation of India	(23, 2.03)	(132.70)

(*) Information not furnished by Life Insurance Corporation of India.

The Company has written to Life Insurance Corporation of India to furnish information of the Defined Gratuity Benefit Plan, in the manner required under Accounting Standard 15. Accordingly, the Life Insurance Corporation of India has given the information as given above, which has been relied by the Auditors.

The details of Funded status (net Asset/liability recognised etc) for the last five financial years is as below:

₹ (in Hundreds)

Particulars	2022-2023	2021-2022	2020-2021	2019-2020	2018-2019
Closing value of obligation	70536.12	74647.24	86494.44	84518.82	86776.70
Closing fair value of plan assets	94573.35	85862.66	88210.77	80366.10	75553.13
Net asset/(liability) recognized	24037.23	11215.42	1716.33	(4152.72)	(11223.57)

26.09 The ratio analysis as required under Division I of Schedule III of Companies Act 2013 disclosed as below:

Name of the ratio	Numerator	Denominator	FY 2022-23	FY 2021-22	% of Variance	Reasons for Variance
Current Ratio:	Current Assets	Current Liabilities	2.98	3.35	(11.04)	Not Applicable
Debt equity Ratio:	Total Debt	Shareholders' Equity	NA	NA	NA	Not Applicable
Debt service coverage Ratio (refer note below)	Earnings available for debt service	Debt service	NA	NA	NA	Not applicable
Return on equity Ratio:	Profit for the year	Average Shareholders Equity	0.0346	0.0290	19.59	Not Applicable
Inventory or stock turnover ratio:	Cost of goods sold/ sales	Average inventory	18.54	15.27	21.44	Not applicable
Receivables Turnover Ratio:	Net credit sales	Average account receivables	8.04	7.64	5.31	Not applicable
Payable Turnover Ratio:	Net credit purchase	Average trade payables	23.68	20.05	18.11	Not applicable
Net capital Turnover Ratio:	Net sales	Working capital	4.93	3.73	32.05	Rate of Increase in Sales is more than the rate of increase in working capital
Net profit Ratio:	Profit for the year	Net sales	0.0094	0.0103	(9.11)	Not Applicable
Return on capital employed Ratio:	Profit before interest on Long Term Borrowings if any	Capital employed	0.0356	0.0322	10.48	Not Applicable
Return on investment:	Income generated from investments	Time weighted average investments	0.008	0.0056	43.49	Due to increase in return earned on bonds

Note:

- a) Ratios as above are being disclosed as Number of Times and the variance is being disclosed in terms of percentage.
- b) Reason for variance is being given, where the percentage of variance is 25% or more. The Company has arrived at the ratios as above, considering the nature of activities that being carried on by the Company.
- c) The debt equity ratio and Debt Coverage ratio are considered to be not applicable, since there are no long-term debts.
- d) Capital employed is sum total of Tangible net worth, Long Term debt if any and Deferred tax liability as reduced by deferred tax asset if any.
- e) Average Investments are being arrived at before considering the diminution in the value of investments.
- 26.10 The Company during the year is operating under one geographical segment. Hence, segment reporting on geographical basis is not applicable. However, the Company is operating under two business segments namely Trading and Construction. However, the Company Financial Statement of the Company contains both consolidated financial statement and the separate financial statement. Accordingly, the segment information is being presented on the basis of the consolidated financial statement and disclosed in notes to consolidated financial statement.
- 26.11 Impact of Covid-19 Global Pandemic:

The activity of the Company is not affected by the outbreak of Corona Virus (Covid-19), considering the fact that the Corona Virus is totally controlled in India due to the timely action taken by the Government and also due to effective Vaccination Program

26.12 The ageing schedule of Trade receivables as at March 2023 and March 2022 are given as below:

a. As at March 2023 ₹ (in Hundreds)

(11114141040)							
	Out						
Particulars of Trade Receivables	< 6 Months	6 Months to 1 Year	1-2 Years	2-3 Years	More than 3 Years	Total	
i) Undisputed - Considered good	746075.07	3180.62	640.08	0.00	669.19	750564.96	
ii) Undisputed - Considered Doubtful	-	-	-	-	-	-	
iii) Disputed - Considered good	-	-	-	-	-	-	
iv) Disputed - Considered doubtful	-	-	-	-	-	-	
	746075.07	3180.62	640.08	0.00	669.19	750564.96	

b. As at 31st March 2022 ₹ (in Hundreds)

	Outs					
Particulars of Trade Receivables	< 6 Months	6 Months to 1 Year	1-2 Years	2-3 Years	More than 3 Years	Total
i) Undisputed - Considered good	624063.28	737.21	1647.27	57.66	3204.94	629710.36
ii) Undisputed - Considered Doubtful	-	-	-	-	-	-
iii) Disputed - Considered good	-	-	-	-	-	-
iv) Disputed - Considered doubtful	-	-	-	-	-	-
	624063.28	737.21	1647.27	57.66	3204.94	629710.36

Note: For the purposes of disclosure as above (for both the years), the date of transaction is considered as "Due day of Payment" where there is no due date of payment. (₹ in Hundreds)



26.13 The ageing schedule of Trade Payables at March 2023 and March 2022 are given as below:

a. As at March 2023

₹ (in Hundreds)

	Outstanding fro				
Particulars for Trade Payables	Less than 1 year	1-2 years	2-3 years	More than 3 years	Total
i) MSME	-	-	-	-	-
ii) Others	145641.32	0.00	0.00	4968.11	150609.43
iii) Disputed - MSME	-	-	-	-	-
iv) Disputed - Others	-	-	-	-	-
Total	145641.32	0.00	0.00	4968.11	150609.43

b. As at March 2022

₹ (in Hundreds)

	Outstanding fr				
Particulars of Trade Payables	Less than 1 year	1-2 Years	2-3 Years	More than 3 years	Total
i) MSME	-	-	-	-	-
ii) Others	215877.31	108.24	544.41	5573.45	222103.41
iii) Disputed - MSME	-	-	-	-	-
iv) Disputed - Others	-	-	-	-	-
Total	215877.31	108.24	544.41	5573.45	222103.41

Note: For the purposes of disclosure as above (for both the years), the date of transaction is considered as "Due day of Payment" where there is no due date of payment.

26.14 The details of Loans or Advances in the nature of Loans granted, without specifying any terms or period of repayment:

₹ (in Hundreds)

(minaraco)							
	Currer	nt Year	Previous Year				
Type of Borrower	Amount of Loan or Advance in the nature of Loan outstanding	Percentage of total Loans and Advances in the nature of Loans	Amount of Loan or Advance in the nature of Loan outstanding	Percentage of total Loans and Advances in the nature of Loans			
Promotors	Nil	Nil	Nil	Nil			
Directors	Nil	Nil	Nil	Nil			
KMPs	Nil	Nil	Nil	Nil			
Related Parties	90574.86	100%	90574.86	100%			

Note: The Company has provided as doubtful debts the whole of ₹90574.86Hundreds during the earlier year/s. The aforesaid Loan was granted to the subsidiary company as detailed in Note 13 read with Note 13.03 of financial statement.

- 26.15 There are no pending litigations that would impact the financial position of the Company in the standalone Financial Statements.
- 26.16 The Company did not have any long-term contracts including derivatives contracts for which there were any material foreseeable losses.
- 26.17 No amounts are required to be transferred to the credit of Investor education and Protection Fund, except the unclaimed divided of ₹1435.33 hundreds (PY ₹1759.22 hundreds) which the Company has remitted to the aforesaid fund within the prescribed time.
- 26.18 The previous year's amounts are regrouped/reclassified/rearranged wherever necessary.

26.19 The Consolidated Financial Statement incorporating therein therelevant financial information of Subsidiary Company and the Associate Company prepared separately and annexed with this standalone financial statement.

As per our report of even date For **PAI NAYAK & ASSOCIATES** Chartered Accountants Registration Number: 009090S

Sd/-T. Ashok Pai Director DIN: 00104379 Sd/-T. Harish Pai Technical Director DIN: 00332817 Sd/-CA AMMUNJE VENKATESH NAYAK Partner

Membership Number: 204685

Place: MANIPAL
Date: 28th August 2023

INDEPENDENT AUDITOR'S REPORT

To The Members of Manipal Industries Limited, Manipal

Report on the Consolidated Financial Statements

Opinion

We have audited the accompanying consolidated financial statement of Manipal Industries Limited (CIN: U45201KA1961PLC001430) (hereinafter referred to as "the Holding Company") and its subsidiary (the Holding Company and its Subsidiary together referred to as "the Group") and its associate (the "Group" and the "Associate" together referred to as "the Companies"), comprising of the consolidated Balance Sheet as at 31st March 2023, the consolidated Statement of Profit and Loss, the Consolidated Cash Flow Statement for the year then ended, and a summary of significant accounting policies and other explanatory information (hereinafter referred to as "The Consolidated Financial Statement").

In our opinion and to the best of our information and according to the explanations given to us, the aforesaid consolidated financial statements give the information required by the Companies Act, 2013 (the "Act") in the manner so required and give a true and fair view in conformity with the Companies Accounting Standards Rules prescribed under section 133 of the Act read with the Companies (Accounting Standards) Rules, 2021 ("AS") and of ther accounting principles generally accepted in India, of the consolidated state of affairs of the Company as at March 31, 2023, the consolidated profit and its consolidated cash flows for the year ended on that date.

Basis for Opinion

We conducted our audit of the Consolidated Financial Statements in accordance with the Standards on Auditing (SAs) specified under section 143(10) of the Companies Act, 2013. Our responsibilities under those Standards are further described in the Auditors' Responsibilities for the Audit of the Consolidated Financial Statements section of our report. We are independent of the Company in accordance with the Code of Ethics issued by the Institute of Chartered Accountants of India (ICAI) together with the ethical requirements that are relevant to our audit of the Consolidated Financial Statements under the provisions of the Companies Act, 2013 and the Rules thereunder, and we have fulfilled our other ethical responsibilities in accordance with these requirements and the Code of Ethics. We believe that the audit evidence we have obtained is sufficient and appropriate to provide a basis for our opinion on the Financial Statements.

Emphasis of Matter/Other Matters

- a) We have audited the financial statements of the Subsidiary Company M/s TVP Consultants Limited and issued the qualifying report, since the net worth of the Subsidiary Company is fully eroded thereby raising a doubt about the Subsidiary Company to continue as a going concern. However, the Holding Company has considered the whole of the loss incurred by the Subsidiary Company, by making the full provision in its standalone financial statement on year to year basis. The net worth of the Holding Company after considering the provision as aforesaid is positive. Therefore, the question of making the similar qualification in this report does not arise. These aspects have been disclosed by the Company vide Note 26.08 of the consolidated financial statements. Our opinion is not qualified in this matter.
- b) The Consolidated Financial Statements also includes Group's share of profit of ₹344.73 hundreds for the year ended March 31st ,2023 (Previous Year Loss ₹1752.07 hundreds), in respect of the Associate Company The Ramakrishna Theatre Limited whose financial statements/ financial information have not been audited by us. As per the information given to us and as evident from the evidence produced before us, the financial statements as aforesaid have been audited by the firm of other Chartered Accountants and our opinion on the consolidated financial statements, in so far as it relates to the amounts and disclosures included in respect of the associate and our report in terms of sub-section (3) of section 143 of the Act, in so far as it relates to aforesaid Associate Company, is based solely on such audited financial statements. In our opinion and according to the information and explanations given to us by the Management, the share of loss of the financial statements not material to the Group. Our opinion is not qualified in this matter.

Our opinion on the consolidated financial statements, and our report on Other Legal and Regulatory Requirement below, is not modified in respect of the above matters with respect to our reliance on the work done and the reports of the other auditors and the financial statements/financial information certified by the management.

Other Information (other than the Consolidated Financial Statements & Auditors' report thereon)

The Company's Board of Directors is responsible for the other information. The other information comprises the information included in the Board's Report including Annexures to Board's Report but does not include the Consolidated Financial Statements and our auditors' report thereon. The Board's Report including Annexures to Board's Report is expected to be made available to us after the date of this auditors' report.

Our opinion on the Consolidated Financial Statements does not cover the other information and we will not express any form of assurance conclusion thereon

In connection with our audit of the Consolidated Financial Statements, our responsibility is to read the other information identified above when it becomes available and, in doing so, consider whether the other information is materially inconsistent with the Consolidated Financial Statements or our knowledge obtained in the audit or otherwise appears to be materially misstated.

When we read the Board's Report including Annexures to Board's Report, if we conclude that there is a material misstatement therein, we are required to communicate the matter to those charged with governance.

Responsibility of the Management for the Consolidated Financial Statements

The Company's Board of Directors is responsible for the matters stated in section 134(5) of the Act with respect to preparation of these consolidated financial statements that give a true and fair view of the consolidated financial position, consolidated financial performance, and consolidated final flows of the Group in accordance with the accounting principles generally accepted in India. This responsibility also includes maintenance of the adequate accounting records in accordance with the provisions of the Act for safeguarding the assets of the Group and for preventing and detecting frauds and other irregularities; selection and application of appropriate accounting policies, making judgments and estimates that are reasonable and prudent; and design, implementation and maintenance of adequate internal financial controls, that were operating effectively for ensuring the accuracy and completeness of the accounting records, relevant to the preparation and presentation of the consolidated financial statements that give a true and fair view and are free from material misstatement, whether due to fraud or error.

In preparing the consolidated financial statements, the Board of Directors are responsible for assessing the Group's ability to continue as a going concern, disclosing, as applicable, matters related to going concern and using the going concern basis of accounting unless the Board of Directors either intends to liquidate the Group or to cease operations, or has no realistic alternative but to do so. The Board of Directors are also responsible for overseeing the financial reporting process of the Group.

Auditor's Responsibilities for the Audit of the Consolidated Financial Statements

Our objectives are to obtain reasonable assurance about whether the consolidated financial statements as a whole are free from material misstatement, whether due to fraud or error, and to issue an auditor's report that includes our opinion. Reasonable assurance is a high level of assurance, but is not a guarantee that an audit conducted in accordance with SAs will always detect a material misstatement when it exists. Misstatements can arise from fraud or error and are considered material if, individually or in the aggregate, they could reasonably be expected to influence the economic decisions of users taken on the basis of these consolidated financial statements.

As part of an audit in accordance with SAs, we exercise professional judgment and maintain professional skepticism throughout the audit. We also:

- Identify and assess the risks of material misstatement of the consolidated financial statements, whether due to fraud or error, design and perform audit procedures
 responsive to those risks, and obtain audit evidence that is sufficient and appropriate to provide a basis for our opinion. The risk of not detecting a material misstatement
 resulting from fraud is higher than for one resulting from error, as fraud may involve collusion, forgery, intentional omissions, misrepresentations, or the override of internal
 control.
- Obtain an understanding of internal financial controls relevant to the audit in order to design audit procedures that are appropriate in the circumstances. Under section 143(3)(i) of the Act, we are also responsible for expressing our opinion on whether the Company and its subsidiary company has adequate internal financial controls system in place and the operating effectiveness of such controls.
- · Evaluate the appropriateness of accounting policies used and the reasonableness of accounting estimates and related disclosures made by management.
- · Conclude on the appropriateness of management's use of the going concern basis of accounting and, based on the audit evidence obtained, whether a material uncertainty

exists related to events or conditions that may cast significant doubt on the ability of the Group to continue as a going concern. If we conclude that a material uncertainty exists, we are required to draw attention in our auditor's report to the related disclosures in the consolidated financial statements or, if such disclosures are inadequate, to modify our opinion. Our conclusions are based on the audit evidence obtained up to the date of our auditor's report. However, future events or conditions may cause the Group to cease to continue as a going concern.

Evaluate the overall presentation, structure and content of the consolidated financial statements, including the disclosures, and whether the consolidated financial statements represent the underlying transactions and events in a manner that achieves fair presentation.

Materiality is the magnitude of misstatements in the consolidated financial statements that, individually or in aggregate, makes it probable that the economic decisions of a reasonably knowledgeable user of the financial statements may be influenced. We consider quantitative materiality and qualitative factors in (i) planning the scope of our audit work and in evaluating the results of our work; and (ii) to evaluate the effect of any identified misstatements in the financial statements.

We communicate with those charged with governance regarding, among other matters, the planned scope and timing of the audit and significant audit findings, including any significant deficiencies in internal control that we identify during our audit.

We also provide those charged with governance with a statement that we have complied with relevant ethical requirements regarding independence, and to communicate with them all relationships and other matters that may reasonably be thought to bear on our independence, and where applicable, related safeguards.

Report on Other Legal and Regulatory Requirement

A. As required by the Companies (Auditor's Report) Order, 2020 ("the Order"), issued by the Central Government of India in terms of sub-section (11) of section 143 of the Companies Act, 2013, on the basis of examination of books of accounts and according the information and explanations given to us by the management of the Company, we report as under on the matters specified in paragraphs 3(xxi) and 4 of the Order:

We have audited the financial statements of both the Holding Company and Subsidiary Company for the financial year as stated above and issued reports on the matters covered under paragraph 3(i) to 3(xx) of the above stated order. We have not made any qualifications or adverse remarks in the aforesaid reports, except as detailed below: We have made qualifications vide Paragraph xix of the report (Paragraph 3 (xix) of the Order) in the case of subsidiary M/s TVP Consultants Limited having its registered office in the state of Tamil Nadu (CIN: UT4210TN1999PLC017726)

The audit of the Associate Company has been audited by other firm of Chartered Accountants and as evident from the records produced before us, they have not made any qualifications or adverse remarks on any of the paragraph 3(i) to 3(xx) of the order.

- B. As required by section 143(3) of the Act, we report that:
 - a) We have sought and obtained all the information and explanations which to the best of our knowledge and belief were necessary for the purposes of our audit.
 - b) In our opinion proper books of account as required by law have been kept by the Companies so far as it appears from our examination of those books.
 - c) The Consolidated Balance Sheet, the Consolidated Statement of Profit and Loss, and the Consolidated Cash Flow Statement dealt with by this Report are in agreement with the books of account.
 - d) In our opinion, the aforesaid Consolidated Financial Statements comply with the Accounting Standards specified under Section 133 of the Act, read with Rule 7 of the Companies (Accounts) Rules, 2014.
 - e) The matters described in clause (a) to (c) of "Emphasis of Matter/Other Matters" paragraph above, in our opinion, may not have an adverse effect on functioning of the group.
 - f) On the basis of written representations received from the directors as on 31st March 2023, taken on record by the Board of Directors, none of the directors is disqualified as on 31st March 2023, from being appointed as a director in terms of Section 164(2) of the Act.
 - q) Our observation on maintenance of books of the subsidiary company has been disclosed vide clause (a) under "Emphasis of Matter/Other Matters" paragraph above.
 - h) With respect to the adequacy of the internal financial controls over financial reporting of the Companies and the operating effectiveness of such controls, refer to our separate report in 'Annexure';
 - i) With respect to the other matters to be included in Auditors' Report in accordance with the requirements of section 197(16) of the Act, as amended: In our opinion and to the best of our information and according to the explanations given to us, the remuneration paid by the Holding Company to its directors during the year is in accordance with the provisions of section 197 of the Act. As evident from the financial statements of the subsidiary & associate company, the companies have not paid any amount as remuneration to directors and therefore the question of making any reports therein does not arise.
 - j) With respect to the other matters to be included in the Auditor's Report in accordance with Rule 11 of the Companies (Audit and Auditors)Rules, 2014,in our opinion and to the best of our information and according to the explanations given to us:
 - I. The Group and its Associate does not have any pending litigations which would impact its financial position.
 - II. The Group and its Associate did not have any long-term contracts including derivatives contracts for which there were any material foreseeable losses.
 - III. There are no amounts which are required to be transferred to the Investor Education and Protection Fund by the Group and its Associate, except an amount of ₹1435.33 hundred which the Company has remitted to the aforesaid fund within the prescribed time, as detailed in note 26.20 of financial statement.
 - IV. The management has represented that, to the best of its knowledge and belief, other than as disclosed in notes to accounts (if any), no funds have been advanced or loaned or invested (either from borrowed funds or share premium or any other sources or kind of funds) by the Group to or in any other persons or entities, including foreign entities ("Intermediaries"), with the understanding, whether recorded in writing or otherwise, that the Intermediary shall, whether directly or indirectly lend or invest in other persons or entities identified in any manner whatsoever ("Ultimate Beneficiaries") by or on behalf of the Group or provide any guarantee, security or the like to or on behalf of the Ultimate Beneficiaries.
 - V. The management has represented that, to the best of its knowledge and belief, other than as disclosed in notes to accounts (if any), no funds have been received by the Group from any persons or entities, including foreign entities ("Funding Parties"), with the understanding, whether recorded in writing or otherwise, that the Group shall, whether directly or indirectly, lend or invest in other persons or entities identified in any manner whatsoever ("Ultimate Beneficiaries") by or on behalf of the Funding Party or provide any guarantee, security or the like from or on behalf of the Ultimate Beneficiaries;
 - VI. Based on such audit procedures as considered reasonable and appropriate in the circumstances, nothing has come to our notice that has caused us to believe that the representations under sub-clause (IV) and (V) contain any material misstatement.
 - VII. The Group has not declared or paid or distributed any amount as Dividend during the year and therefore the question of further reporting on this aspect does not arise.
 - VIII. As proviso to rule 3(1) of the Companies (Accounts) Rules 2014 is applicable for the Group only with effect from 1st April 2023, reporting under this clause is not applicable.

For PAI NAYAK & ASSOCIATES

Chartered Accountants Firm's Registration No. 009090S

CA AMMUNJE VENKATESH NAYAK
Partner

Membership No. 204685 UDIN: 23204685BGVLYE5300

Place: MANIPAL Date: 28th August 2023

ANNEXURE TO THE INDEPENDENT AUDITOR'S REPORT OF EVEN DATE ON THE CONSOLIDATED FINANCIAL STATEMENTS OF MANIPAL INDUSTRIES LIMITED, MANIPAL REFERRED TO IN PARAGRAPH B(h) UNDER THE HEADING "REPORT ON OTHER LEGAL AND REGULATORY REQUIREMENTS" OF EVEN DATE Report on the Internal Financial Controls under Clause (i) of Sub-section 3 of Section 143 of the Companies Act, 2013 ("the Act")

In conjunction with our audit of the consolidated financial statements of the Company as of and for the year ended March 31, 2023, we have audited the internal financial controls over Financial reporting of MANIPAL INDUSTRIES LIMITED, Manipal (hereinafter referred to as "the Holding Company") and its subsidiary company and its associate company, which are companies incorporated in India as of that date.

Management's Responsibility for Internal Financial Controls

The respective Board of Directors of the Holding company, its subsidiary company and its associate company which are companies incorporated in India, are responsible for establishing and maintaining internal financial controls based on "the internal control over financial reporting criteria established by the Company considering the essential components of internal control stated in the Guidance Note on Audit of Internal Financial Controls Over Financial Reporting issued by the Institute of Chartered Accountants of India (ICAI)". These responsibilities include the design, implementation and maintenance of adequate internal financial controls that were operating effectively for ensuring the orderly and efficient conduct of its business, including adherence to the respective company's policies, the safeguarding of its assets, the prevention and detection of frauds and errors, the accuracy and completeness of the accounting records, and the timely preparation of reliable financial information, as required under the Companies Act, 2013.

Auditor's Responsibility

Our responsibility is to express an opinion on the Company's internal financial controls over financial reporting based on our audit. We conducted our audit in accordance with the Guidance Note on Audit of Internal Financial Controls Over Financial Reporting (the Guidance Note') issued by the ICAI and the Standards on Auditing, issued by ICAI and deemed to be prescribed under section 143(10) of the Companies Act, 2013, to the extent applicable to an audit of internal financial controls, both issued by the Institute of Chartered Accountants of India. Those Standards and the Guidance Note require that we comply with ethical requirements and plan and perform the audit to obtain reasonable assurance about whether adequate internal financial controls over financial reporting was established and maintained and if such controls operated effectively in all material respects. Our audit involves performing procedures to obtain audit evidence about the adequacy of the internal financial controls over financial reporting and their operating effectiveness. Our audit of internal financial controls over financial reporting and their operating effectiveness. Our audit of internal financial controls over financial reporting internal financial controls over financial reporting and their operating effectiveness. Our audit of internal financial controls over financial reporting and their operating effectiveness.

We believe that the audit evidence we have obtained and the audit evidence obtained by the other auditors in terms of their reports referred to in the Other Matters paragraph below, is sufficient and appropriate to provide a basis for our audit opinion on the Company's internal financial controls system over financial reporting.

Meaning of Internal Financial Controls Over Financial Reporting

A company's internal financial control over financial reporting is a process designed to provide reasonable assurance regarding the reliability of financial reporting and the preparation of consolidated financial statements for external purposes in accordance with generally accepted accounting principles. A company's internal financial control over financial reporting includes those policies and procedures that

- (1) pertain to the maintenance of records that, in reasonable detail, accurately and fairly reflect the transactions and dispositions of the assets of the company;
- (2) provide reasonable assurance that transactions are recorded as necessary to permit preparation of consolidated financial statements in accordance with generally accepted accounting principles, and that receipts and expenditures of the company are being made only in accordance with authorizations of management and directors of the company; and
- (3) provide reasonable assurance regarding prevention or timely detection of unauthorized acquisition, use, or disposition of the company's assets that could have a material effect on the consolidated financial statements.

Inherent Limitations of Internal Financial Controls over Financial Reporting

Because of the inherent limitations of internal financial controls over financial reporting, including the possibility of collusion or improper management override of controls, material misstatements due to error or fraud may occur and not be detected. Also, projections of any evaluation of the internal financial controls over financial reporting to future periods are subject to the risk that the internal financial control over financial reporting may become inadequate because of changes in conditions, or that the degree of compliance with the policies or procedures may deteriorate.

Opinion

In our opinion, the Holding Company, its subsidiary company, and its associate company, which are companies incorporated in India, have, in all material respects, an adequate internal financial controls system over financial reporting and such internal financial controls over financial reporting were operating effectively as at March 31, 2023, based on "the internal control over financial reporting criteria established by the Company considering the essential components of internal control stated in the Guidance Note on Audit of Internal Financial Controls Over Financial Reporting issued by the Institute of Chartered Accountants of India"

Other Matters

Our aforesaid reports under Section 143(3)(i) of the Act on the adequacy and operating effectiveness of the internal financial controls over financial reporting insofar as it relates to associate company Sri Ramakrishna Theatre Limited which is a company incorporated in India, is based on the corresponding reports of the auditors of such company incorporated in India.

For PAI NAYAK & ASSOCIATES CHARTERED ACCOUNTANTS Registration No. 009090S

Place: MANIPAL Date: 28th August 2023

CA AMMUNJE VENKATESH NAYAK
PARTNER
Membership No. 204685





CIN: U45201KA1961PLC001430

CO	DNSOLIDATED BALANCE SHEET AS AT 31ST MARCH, 2023			23 ₹ (in H 31.03.2022		
	Particulars	No.	31.03.	2023	31.03.	2022
	EQUITY AND LIABILITIES:					
	Shareholders Funds a) Share Capital	1	1,74,219.60		1,74,219.60	
	b) Reserves & Surplus	2	13,77,706.83	15,51,926.43	13,25,233.68	14,99,453.28
	,	_	13,77,700.03	15,51,520.45	13,23,233.00	14,99,400.20
	2. Non-Current Liabilities					
	a) Deferred Tax Liability (Net)	3A		7,132.39		5,500.03
	b) Long term provisions	3B		13,384.86		11,200.15
	3. Current Liabilities					
	a) Short term borrowings	4		2,84,098.86		1,35,180.03
	b) Trade Payables					
	i) Total outstanding dues of Micro					
	Enterprises and Small Enterprises (Refer Note 5.02)		-		-	
	ii) Total outstanding dues of creditors other					
	than Micro Enterprises and Small					
	Enterprises c) Other Current Liabilities	5 6	1,50,704.83	1,50,704.83 1,17,029.94	2,22,204.13	2,22,204.13 91,564.72
	d) Short Term Provisions	7		16,846.29		16,846.29
	TOTAL	,		21,41,123.60	-	19,81,948.63
R	ASSETS:		:	21,41,123.00	=	19,01,940.03
	1. Non-Current Assets					
	a) Property, Plant & Equipment and Intangible Assets					
	i) Property, Plant & Equipment	8	76,348.41		74,728.69	
	b) Goodwill on consolidation		5.22		5.22	
	c) Non-current Investments	9A	2,64,803.46		2,64,458.73	
	d) Long term loans & advances	9B	45,865.56		35,702.85	
	e) Other Non-Current Assets	9C _	60,271.33	4,47,293.98	47,447.71	4,22,343.20
	2. Current Assets					
	a) Inventories	10	2,24,327.47		2,56,881.89	
	b) Trade Receivables	11	7,50,564.96		6,29,710.36	
	c) Cash and Cash equivalents	12	1,65,766.27		1,66,610.16	
	d) Other Bank Balances	12	4,91,777.34		4,83,219.09	
	e) Short term Loans & Advances	13	58,868.86		19,623.23	
	f) Other Current Assets	14	2,524.72	16,93,829.62	3,560.70	15,59,605.43
	TOTAL			21,41,123.60		19,81,948.63
	Corporate Information, Summary of significant Accounting Policies and Other Disclosures	26				

The notes 1 to 26 are an integral part of these financial statements.

As per our Report of Even Date

For PAI NAYAK & ASSOCIATES

Chartered Accountants
Registration Number: 009090S

 Sd/ Sd/

 T. Ashok Pai
 T. Harish Pai

 Director
 Technical Director

 DIN: 00104379
 DIN: 00332817

Sd/CA AMMUNJE VENKATESH NAYAK
Partner

Place: MANIPAL Partner

Date: 28th August, 2023 Membership No.: 204685

CIN: U45201KA1961PLC001430 CONSOLIDATED STATEMENT OF PROFIT AND LOSS FOR THE YEAR ENDED 31ST MARCH, 2023

					₹ (in Hundreds)
Particulars	Note No.	2022	-23	2021	-22
I. INCOME					
Revenue from Operations	15		55,49,117.80		40,85,243.26
Other Income	16		44,719.06		50,870.38
TOTAL INCOME			55,93,836.86		41,36,113.64
II. EXPENSES				•	
Cost of materials consumed	17		11,63,022.82		6,25,362.56
Purchases	18		32,49,965.02		26,83,290.90
Changes in inventories of stock in trade	19		48,260.31		(63,187.28)
Employee Benefit Expenses	20		2,64,744.62		2,19,814.95
Finance Costs	21		11,587.26		6,464.39
Depreciation	22		8,682.48		7,031.11
Other Expenses	23		7,78,160.79		5,78,048.18
TOTAL			55,24,423.30		40,56,824.81
Profit before Exceptional and Extraordinary items and Tax			69,413.56	•	79,288.83
Exceptional Items : Income (Expense) (Net)	24		-		(16,846.29)
Profit before Extraordinary items and Tax		•	69,413.56	•	62,442.54
Extraordinary items			-		-
Profit before Tax		•	69,413.56	•	62,442.54
Tax Expense					
Current Income Tax		14,688.38		19,431.33	
Income Tax - earlier year/s (reversed)		964.41		-	
	_	15,652.79	_	19,431.33	
Deferred Tax Adjustment		1,632.36	17,285.15	800.57	20,231.90
Profit for the year			52,128.41		42,210.64
Profit (Loss) from Associate Companies			344.73		(1,752.07)
Profit for the year (Consolidated)			52,473.14		40,458.57
(10,00,000 number of shares of ₹10 each fully paid and 12,47,830 number of shares of ₹10 Each ₹6 paid)	25				
Earning Per Equity Share (Equity share of ₹10/- each Refer Note 25.01)					
Basic Earning per share (₹ Ps)			3.00		2.31
Diluted Earning per share (₹ Ps)			2.33		1.80
Corporate Information, Summary of Significant Accounting Policies and Other Disclosures	26				

The notes 1 to 26 are an integral part of these financial statements.

As per our Report of Even Date

For PAI NAYAK & ASSOCIATES

Chartered Accountants

Registration Number: 009090S

 Sd/ Sd/

 T. Ashok Pai
 T. Harish Pai

 Director
 Technical Director

 DIN: 00104379
 DIN: 00332817

Sd/CA AMMUNJE VENKATESH NAYAK
Partner

Membership No.: 204685

Place: MANIPAL Date: 28th August, 2023

36



CIN: U45201KA1961PLC001430 CONSOLIDATED CASH FLOW STATEMENT FOR THE YEAR ENDING 31ST MARCH, 2023

₹ (in Hun		₹ (in Hundreds)
Particulars	2022-23	2021-22
A. CASH FLOW FROM OPERATING ACTIVITIES		
Profit for the year	52,473.14	40,458.57
Adjustment: Profit/(Loss) from Associate Company	344.73	(1,752.07)
	52,128.41	42,210.64
Adjustments:		
Tax Expense	17,285.15	20,231.90
Depreciation	8,682.48	7,031.11
Interest Paid	10,482.75	5,546.62
(Profit)/Loss on Sale of Assets (Net)	-	(635.60)
Interest Income	(23,759.85)	(32,600.66)
Dividend Income	(65.02)	(65.02)
Provision for Contingencies	-	16,846.29
Income from Gratuity Fund Asset	(12,821.82)	(9,499.09)
Operating Profit before working capital changes	51,932.10	49,066.18
(Increase)/Decrease in Trade Receivables	(1,20,854.60)	(1,89,342.43)
(Increase)/Decrease in Inventories	32,554.42	(88,644.39)
(Increase)/Decrease in Loans & Advances & Other Current Assets	(38,857.42)	(12,442.25)
Increase/(Decrease) in Trade Payables and Other Current Liabilities	(40,965.86)	1,37,529.02
Cash generated from operations	(1,16,191.35)	(1,03,833.87)
Less : Income tax paid (Net of Refund)	26,205.50	17,408.90
Cash Flow from Operating Activities (A)	(1,42,396.86)	(1,21,242.77)
B. CASH FLOW FROM INVESTING ACTIVITIES		
Acquistion of Property Plant and Equipment - Tangible Assets	(10,302.20)	(13,181.55)
Proceeds from sale of Property Plant and Equipment - Tangible Assets	-	635.60
Redemption (Investment) of Bonds held as Non Current Investment	_	(47,000.00)
Term Deposit (placed with Bank)/Encashed	(10,000.00)	1,17,000.00
Interest on Bonds held as Non Current Investment Non Trade	2,350.00	1,508.45
Interest received	22.445.83	33.166.43
Dividends received on Non Current Investment Non Trade	65.02	65.02
Net Cash Flow from Investing Activities (B)	4,558.65	92,193.95
• • • • • • • • • • • • • • • • • • • •	4,000.00	32,130.30
C. CASH FLOW FROM FINANCING ACTIVITIES		
Increase/(Decrease) in Short Term Borrowings	1,48,918.83	28,610.49
Interest Paid	(10,482.75)	(5,546.62)
Dividend Paid (earlier year/s)	(1,435.33)	(1,759.22)
Amount of unclaimed dividend remitted to Investor Education and Protection Fund	(6.43)	(4.50)
Net Cash Flow from Financing Activities (C)	1,36,994.32	21,300.15
Net Increase/(Decrease) in Cash & Cash equivalents (A+B+C)	(843.89)	(7,748.66)
Cash & Cash Equivalents at the beginning of the period	1,66,610.16	1,74,358.82
Cash & Cash Equivalents at the end of the period	1,65,766.27	1,66,610.16
The second secon	7 , 7	,,. ,

Notes: 1) Cash Flow Statement is prepared under Indirect Method as prescribed under Accounting Standard 3.

As per our Report of Even Date

For PAI NAYAK & ASSOCIATES

Chartered Accountants
Registration Number: 009090S

Sd/-

 Sd/ Sd/

 T. Ashok Pai
 T. Harish Pai

 Director
 Technical Director

 DIN: 00104379
 DIN: 00332817

CA AMMUNJE VENKATESH NAYAK
Partner

Place: MANIPAL Partner

Date: 28th August, 2023 Membership No.: 204685

Cash Balance of Cash & Cash Equivalents does not include deposit with Scheduled Banks with maturity period beyond 3 months.
 Previous year's amounts have been arranged, regrouped and reclassified wherever necessary.

The notes 1 to 26 are an integral part of these financial statements.

NOTES TO ACCOUNTS FORMING PART OF THE CONSOLIDATED BALANCE SHEET AS AT 31ST MARCH, 2023

		₹ (in Hundreds)
Particulars	As at 31.03. 2023	As at 31.03.2022
Note 1:		
SHARE CAPITAL		
(also refer Note 1.01 to 1.04 below)		
Authorised:		
1,00,00,000 Equity Shares of ₹10/- each	10,00,000.00	10,00,000.00
20,00,000 Cumulative Redeemable Preference Shares of ₹10/- each	2,00,000.00	2,00,000.00
	12,00,000.00	12,00,000.00
Issued:	 -	
50,00,000 (P.Y.: 50,00,000) Equity Shares of ₹10/- each	5,00,000.00	5,00,000.00
Subscribed and Paid-up:		4 00 000 00
10,00,000 (P.Y. 10,00,000) Equity Shares of ₹10/- each fully paid	1,00,000.00	1,00,000.00
12,47,830 (P.Y. 12,47,830) Equity Shares of ₹10/- each ₹6/- paid	74,869.80	74,869.80
	1.74.869.80	1.74.869.80

(650.20)

(₹) in

Number of

1,74,219.60

Number of

(650.20)

(₹) in

1,74,219.60

Note 1.01: Reconciliation of number of Equity shares of ₹10/- each

Less: Allotment money and calls-in-arrears from persons other than Directors

_	Shares	Hundreds	Shares	Hundreds
Balance as at the beginning of the year (net of calls in arrears)				
Full paid-up	10,00,000	99,425.60	10,00,000	99,425.60
₹6 paid	12,47,830	74,794.00	12,47,830	74,794.00
· -	22,47,830	1,74,219.60	22,47,830	1,74,219.60
Adjustment during the year	-	-	-	_
Balance as at the end of the year (net of calls in arrears)				
Full paid-up	10,00,000	99,425.60	10,00,000	99,425.60
₹6 paid	12,47,830	74,794.00	12,47,830	74,794.00
· -	22,47,830	1,74,219.60	22,47,830	1,74,219.60

Note 1.02: Rights, preferences and restrictions attached to shares Equity shares:

Equity shares have a par value of ₹10 per share. Each shareholder is eligible for one vote for each share held. The dividend proposed by the Board of Directors is subject to the approval of the shareholders in the ensuing Annual General Meeting, except in the case of interim dividend. In the event of liquidation, the equity shareholders are eligible to receive the remaining assets of the Company (after distribution of all preferential amounts) in proportion to their shareholding and also after considering the paid up value of the shares. The partly paid equity shares are entitled for the dividend at the rate as calculated on the paid up value of the shares.

Preference Shares

Preference shares have a par value of ₹10 per share. Shares are cumulative and therefore the shareholders are entitled to carry forward the dividend of a year/s to the forth coming year/s, in case the same is not declared in a year. In the event of liquidation, such shareholders are eligible to receive the face value (after distribution of all preferential amounts) before the distribution of assets to the Equity Shareholders. However the Company has not issued the Preference shares and therefore the question of making any other disclosure does not arise.

Note 1.03: Details of shares held by shareholders holding more than 5% of the aggregate shares in the company

			h 31, 2023	As at March	n 31, 2022
Equity shares		Number of Shares	Percentage	Number of Shares	Percentage
Academy of General Education, Manipal					
Equity shares of ₹10 each, ₹6 paid	11,65,540				
Equity shares of ₹10 each, fully paid-up	2,86,465	14,52,005	64.60%	14,52,005	64.60%

Note 1.04: Details of shares held by Promoters (the information inclues both fully paid up and partly paid up equity shares)

Name	As at	As at March 2023		As at March 2022		
Name	No. of Shares	% of Shareholding	No. of Shares	% of Shareholding	during the Year	
Sharath Investments Ltd.	12800	0.57	12800	0.57	0	
Manipal Media Network Ltd	4600	0.20	4600	0.20	0	
Academy of General Educaiton	1452005	64.60	1452005	64.60	0	



NOTES TO ACCOUNTS FORMING PART OF THE CONSOLIDATED BALANCE SHEET AS AT 31ST MARCH, 2023

Name	As at	As at March 2023		As at March 2022		
Name	No. of Shares	% of Shareholding	No. of Shares	% of Shareholding	during the Year	
Academy school of Music and Fine Arts	11550	0.51	11550	0.51	0	
Teaching Fraternity	67230	2.99	67230	2.99	0	
Dr.T M A Pai Foundation	30000	1.33	30000	1.33	0	
Usha	8933	0.40	8933	0.40	0	
Kusuma P Pai	15480	0.69	15480	0.69	0	
Vasanti R Shenoy	14275	0.64	14275	0.64	0	
Suniti P Nayak	10235	0.46	10235	0.46	0	
Indumathi Bai	9150	0.41	9150	0.41	0	
Asha Pai T	24250	1.08	24250	1.08	0	
Mohandas Pai T	1305	0.06	1305	0.06	0	
Narayan M Pai T	20595	0.92	20595	0.92	0	
Rajesh Pai	6213	0.28	6213	0.28	0	
Shanthi R Pai	3500	0.16	3500	0.16	0	
Asha S Pai	1660	0.07	1660	0.07	0	
Ashok Pai T	7475	0.33	7475	0.33	0	
T Harish Pai	4173	0.19	4173	0.19	0	
Jayanthi R Pai	5135	0.23	5135	0.23	0	
T Ramdas Pai	3305	0.15	3305	0.15	0	
Alka Pai B	80	0.00	80	0.00	0	
T Vijayalaxmi N Pai	13175	0.59	13175	0.59	0	
K Mohan Kamath	500	0.02	500	0.02	0	
Ranjan R Pai	3985	0.18	3985	0.18	0	
Sanjay N Pai	233	0.01	233	0.01	0	
Neeta N Pai	233	0.01	233	0.01	0	
Sunil N Pai	232	0.01	232	0.01	0	
Sachin A Pai	233	0.01	233	0.01	0	
Madhav A Pai	233	0.01	233	0.01	0	
Vindhya Pai	232	0.01	232	0.01	0	
Ranjana Shenoy Nathan	555	0.02	555	0.02	0	
Indumathi B Pai	555	0.02	555	0.02	0	
Asha K Pai	555	0.02	555	0.02	0	
Radhika Pai T	140	0.01	140	0.01	0	
T Satish U Pai	2740	0.12	2740	0.12	0	
Total	1737550	77.32	1737550	77.32	0	

Note: There are no changes in percentage changes of promoters shareholding either in the current year or in the previous year.

₹ (in Hundreds)

			` (iii iiuiiuieus)
Particulars	As at 31.	03. 2023	As at 31	.03.2022
Note 2:				
RESERVES AND SURPLUS				
(also refer Note 2.01 and 2.02)				
Capital Reserve		46,955.36		46,955.36
General Reserve				
Opening Balance	2,02,663.37		2,02,663.37	
Add: Transferred during the year	-	2,02,663.37	-	2,02,663.37
Securities Premium		1,86,985.00		1,86,985.00
Surplus in the statement of Profit and Loss				
Balance at the beginning of the year	8,88,629.96		8,48,171.39	
Add: Profit for the year	52,473.14	9,41,103.10	40,458.57	8,88,629.96
		13,77,706.83	-	13,25,233.68

Note 2.01: General reserve a above, is being created from time to time by way of transfer of profits from retained earnings, without any specific purpose.

Note 2.02: No dividend declared/distributed/paid/proposed out of profits of the current reporting period as well as the previous reporting period.

NOTES TO ACCOUNTS FORMING PART OF THE CONSOLIDATED BALANCE SHEET AS AT 31ST MARCH, 2023

₹ (in Hundreds)

			(III Hanareas)
Particulars		As at 31.03. 2023	As at 31.03.2022
Note 3A: DEFERRED TAX ASSET/LIABILITY (also refer Note 3 Deferred Tax Assets:	A.01 and 3A.02)		
On Account of Disallowances under Income Tax Total	Act, 1961	<u>5,376.60</u> 5.376.60	<u>4,356.17</u> 4,356.17
Deferred Tax Liability: On Account of Depreciation On Account of Gratuity Assets		6,459.30 6,049.69	7,033.50 2,822.70
Total Deferred Tax Asset (Liability)(net)	В А-В	<u>12,508.99</u> <u>(7,132.39)</u>	9,856.20 (5,500.03)

Note 3A.01:As per accounting standard (AS-22) on Accounting for taxes on Income, the major components of deferred tax arising on timing differences are given in the above Note 3A. Also refer Note 26.14.g

Note 3A.02: Accordingly deferred tax adjustment charged of Rs. 1632.36 Hundreds (PY: Rs.800.57 Hundreds) during the year in the Statement of Profit and Loss.

Note 3B:

LONG TERM PROVISIONS (also refer Note 3B.01)

Provision for Leave encashment	13,384.86	11,200.15
	13,384.86	11,200.15

Note 3B.01: The liability in respect of leave encashment: Provision is made on an estimated basis, considering the fact that the amount involved therein is not material.

Note 4:

SHORT TERM BORROWINGS (also refer Note 4.01 and 4.02)

Working Capital Loans - Secured From Banks:

Against of Term Deposit of Bank ,84,098.86 2,84,098.86 2,84,098.86

180 03 Note 4.01: Working Capital loans against Term Deposits represents Overdraft facility upto the limit of Rs.405000.00 Hundreds (PY Rs.200000.00 Hundreds) against the pledge of Term Deposit.

Interest on overdraft against term deposits is Deposit Rate+0.75%, i.e., varying from 5.00% to 7.15% (PY Deposit Rate+0.75%, i.e., varying from 5.00% to 7.15%) as on 31st March 2023.

Note 5:

TRADE PAYABLES (also refer Note 5.01 to 5.03)

Micro Enterprises & Small Enterprises

a) For Goods

b) For Services

Other than Micro Enterprises & Small Enterprises

a) For Goods

1.34.416.35 206426.33 b) For Services 16,288.48 1,50,704.83 15777.80 2.22,204.13 1,50,704.83 2,22,204.13

Note 5.01: Trade payables are subject to confirmation by vendors and reconciliation. The Company is in the process of obtaining confirmation. There are no outstanding dues at any time during the year and also at any time during the comparative year, to Micro and Small Enterprises. Accordingly there are no other disclosures required to be made, as required under Para FA to "General Instructions for preparation of Balance Sheet" of Division I of Schedule III to Companies Act, 2013. The status of Micro and Note 5.02: Small Enterprises have been determined to the extent such parties have been identified on the basis of information collected by the Management. This has been relied upon by the auditors.

Note 5.03: Ageing for Trade Payables outstanding as on March 31, 2023 and March 31, 2022 is disclosed in Note No. 26.19. There are no unbilled trade payables

Note 6:

OTHER CURRENT LIABILITIES

TIER CORREIT EIABIETTES		
Unclaimed dividends	6,777.16	8,219.09
Other Payables:		
Dealership Deposits	745.00	1,045.00
Statutory Dues payable	81,402.92	58,026.91
Employee Benefits payable	28,104.86	24,273.72
	1.17.029.94	91 564 72

Note 7:

SHORT TERM PROVISIONS (Refer Note 7.01 below)

Provision for Contingencies	16,846.29	16,846.29
	16.846.29	16.846.29

Note 7.01: The Company has made the provision as above in relation to amount due towards refund of Income Tax paid of earlier years. The Company has already taken the steps to get the amount refunded. However the provision is being done as a matter of prudence.



NOTES TO ACCOUNTS FORMING PART OF THE CONSOLIDATED BALANCE SHEET AS AT 31ST MARCH 2023

NOTE 8 : PROPERTY, PLANT & EQUIPMENT (Tangible Assets) (also refer Note 8.01 to 8.05) (Previous Year figures have been given in separate table)

(in Hundreds)

As on 31.03.2022 21,395.46 74,728.69 12,865.32 32,906.89 3,127.69 1,947.62 2,485.70 **NET BLOCK** As on 31.03.2023 4,453.15 12,865.32 6,351.66 17,309.69 76,348.41 2,091.31 33,277.27 10,771.73 36,010.55 28,670.04 105,436.75 Total up to 31.03.2023 9,726.87 20,257.57 Deductions DEPRECIATION 719.62 370.79 Depreciation 544.54 2,883.20 4,164.33 8,682.48 Normal Total up to 31.03.2022 10,052.11 9,356.08 17,374.37 24,505.71 96.754.27 35,466.01 181,785.16 Cost as on 31.03.2023 44,049.00 40,463.70 11,818.18 26,609.23 45,979.73 12,865.32 Deductions **GROSS BLOCK** 514.48 78.56 1,090.00 6,749.16 1,870.00 10.302.20 Additions 171,482.96 Cost as on 31.03.2022 12,865.32 42,959.00 38,593.70 11,303.70 19,860.07 45,901.17 Plant & Machinery and Asset Description **Buildings-Freehold** Furniture & Office Land-Freehold Equipments Equipments Computers Vehicles TOTAL

		GROSS	GROSS BLOCK			DEPRECIATION	7		NET BLOCK	
Asset Description	Cost as on 31.03.2021	Additions	Additions Deductions	Cost as on 31.03.2022	Total up to 31.03.2021	Total up to Normal 31.03.2021 Depreciation	Deductions	Total up to 31.03.2022	Total up to As on As on 31.03.2022 31.03.2021	As on 31.03.2021
Land-Freehold	12,865.32	ľ		12,865.32	'		'		12,865.32	12,865.32
Buildings-Freehold	42,959.00	•		42,959.00	9,385.87	666.24		10,052.11	32,906.89	33,573.13
Plant & Machinery and Equipments	38,593.70			38,593.70	34,986.42	479.59	,	35,466.01	3,127.69	3,607.28
Furniture & Office Equipments	11,185.70	118.00		11,303.70	9,066.58	289.50	,	9,356.08	1,947.62	2,119.13
Computers	18,289.15	1,570.92		19,860.07	15,966.42	1,407.95		17,374.37	2,485.70	2,322.73
Vehicles	38,303.67	11,492.63	3,895.13	45,901.17	24,213.00	4,187.83	3,895.13	24,505.71	21,395.46	14,090.67
TOTAL	162,196.54	162,196.54 13,181.55		3,895.13 171,482.96	93,618.29	7,031.11		96,754.27	3,895.13 96,754.27 74,728.69	68,578.26

Note 8.01: Note 26.04 relating to impairment of Assets also forms part of this note.

Building Free hold includes the part of the Building given on rent, the income of which is disclosed in Note 16. There are no other Charges on Property Plant and Equipment. Note 8.02:

Borrowing cost capitalised during the year to "Property Plant and Equipment" is Rs. Nil (P Y: Rs. Nil) Note 8.03:

Note No 26.04.E, may also be referred to for the disclosure of accounting policy on Property, Plant and Equipment i. e measurement, depreciation method, useful life etc. Note 8.04:

The Company has not revalued the property and accordingly the question of disclosure with regard to revaluation of property does not arise. The title deeds of the immovable property as disclosed above, are being held in the name of the Company. Note 8.05:

NOTES TO ACCOUNTS FORMING PART OF THE CONSOLIDATED BALANCE SHEET AS AT 31ST MARCH, 2023

₹ (in Hundreds)

Particulars		As at 31.0	03. 2023	As at 31.0	03.2022
Note 9A:					
NON-CURRENT INVESTMENTS (OTHER THAN TRADE)				
(also refer Note 9A.01 to 9A.06)					
INVESTMENT IN SECURITIES (UNQUOTED)					
470 (PY. 470) Secured Non Covertible Non cumulative			47,000.00		47,000.00
Redeemable Taxable Bonds of ₹10000 each Indian Railw	ay				
Finance Corporation Limited					
Rate of interest-5.00% p.a (P.Y. 5.00%) (Date of Maturity 31st August 2026)					
TOTAL	Α	-	47,000.00	-	47,000.00
NVESTMENT IN EQUITY INSTRUMENTS AT COST		=	,,,,,,,,,,,,,,,,,,,,,,,,,,,,,,,,,,,,,,,	=	,
(i) Quoted - Fully Paid (other than Trade Investment)					
MANIPAL FINANCE CORPORATION LIMITED					
6,84,875 (P.Y.: 6,84,875) Equity Shares of ₹10/- each			1,36,616.17		1,36,616.17
ICDS LIMITED					
48,387 (P.Y. 48,387) Equity Shares of ₹10/- each		_	28,413.07	_	28,413.07
TOTAL	В		1,65,029.24		1,65,029.24
ii) Unquoted - Fully Paid					
a. In Associate Company:					
SRI RAMAKRISHNA THEATRE LIMITED					
1,39,418 (P.Y. 1,39,418) Equity Shares of ₹10/- eac	h	1,47,279.26		1,46,934.53	
Add: Goodwill on Consolidation	_	62,321	2,09,599.95	62,321	2,09,255.22
b. Others:					
MANIPAL CO-OPERATIVE BANK LIMITED					
1 (P.Y. 1) Equity Shares of ₹25/- each		0.25		0.25	
KARNATAKA RUBBERS LIMITED				400.00	
100 (P.Y. 100) Equity Shares of ₹100/- each		100.00		100.00	
MANIPAL HOUSING FINANCE SYNDICATE LIMIT	ΕD	4 000 00		4 000 00	
10,000 (P.Y. 10,000) Equity Shares of ₹10/- each		1,000.00		1,000.00	
MPL ENTERPRISES LIMITED		7 402 26	0 202 54	7 102 26	0.000 5
12,096 (P.Y. 12,096) Equity Shares of ₹10/- each TOTAL	С	7,103.26	8,203.51 2,17,803.46	7,103.26	8,203.51 2,17,458.73
(A) + (B) +	_	=		=	
Less: Provision for diminution in the value of Investments	. ,		4,29,832.70 1,65,029.24		4,29,487.97 1,65,029.24
TOTAL	,	-	2,64,803.46	-	2,64,458.73
Note 9A.01: The Company has made due provision for t	سالم ما	: 			

Note 9A.01: The Company has made due provision for the diminution in the value of the Investments, as a prudential policy adopted by the management. The management is of the opinion that the provisions so made, are adequate which are as follows:

Quoted:

A) MANIPAL FINANCE CORPORATION LTD.	1,36,616.17	1,36,616.17
B) ICDS LTD.	28,413.07	28,413.07
Total Provisions (Quoted)	1,65,029.24	1,65,029.24
Note 9A.02: Aggregate amount of quoted investments (before provisions)	1,65,029.24	1,65,029.24
Market Value of quoted investments	Refer Note 9A.03	Refer Note 9A.04
Aggregate amount of unquoted investments (before provisions)	2,64,803.46	2,64,458.73

Note 9A.03: Aggregate Market value of Quoted investment is ₹Nil (P.Y. ₹Nil) since they are not actively traded.

Note 9A.04: Refer Note 26.04.D for accounting policy on valuation of investments.

Note 9A.05: The above is to be considered as disclosure under subsection 4 of section 186 of Companies Act, 2013. The Investments made for strategic purposes. Also refer note 26.14.a for further disclosure under the aforesaid Section, in respect of Inter Corporate Loans/Advances.



NOTES TO ACCOUNTS FORMING PART OF THE CONSOLIDATED BALANCE SHEET AS AT 31ST MARCH, 2023

NOTE 9B: LONG TERM LOANS AND ADVANCES (also refer Note 9B.01) Unsecured and considered good Advance for Capital Items Advance Tax Paid and Tax deducted at source (net of Provision Note 9B.01: No Loans or advances are due from directors or other person. Further, no loan or advances are due partner, a director or member. NOTE 9C: OTHER NON-CURRENT ASSETS (unsecured and considered good (also refer Note 9C.01 and (9C.02)	45,865.56 her officers of the company either se from firms or private companies	
LONG TERM LOANS AND ADVANCES (also refer Note 9B.01) Unsecured and considered good Advance for Capital Items Advance Tax Paid and Tax deducted at source (net of Provision Note 9B.01: No Loans or advances are due from directors or other person. Further, no loan or advances are due partner, a director or member. NOTE 9C: OTHER NON-CURRENT ASSETS (unsecured and considered general considered general capital considered general capital cap	ons) 44,820.56 45,865.56 ner officers of the company either se from firms or private companies	34,267.85 35,702.85 everally or jointly with any
Unsecured and considered good Advance for Capital Items Advance Tax Paid and Tax deducted at source (net of Provision Note 9B.01: No Loans or advances are due from directors or other person. Further, no loan or advances are due partner, a director or member. NOTE 9C: OTHER NON-CURRENT ASSETS (unsecured and considered general contents)	ons) 44,820.56 45,865.56 ner officers of the company either se from firms or private companies	34,267.85 35,702.85 everally or jointly with any
Unsecured and considered good Advance for Capital Items Advance Tax Paid and Tax deducted at source (net of Provision Note 9B.01: No Loans or advances are due from directors or other person. Further, no loan or advances are due partner, a director or member. NOTE 9C: OTHER NON-CURRENT ASSETS (unsecured and considered general description)	ons) 44,820.56 45,865.56 ner officers of the company either se from firms or private companies	34,267.85 35,702.85 everally or jointly with any
Advance for Capital Items Advance Tax Paid and Tax deducted at source (net of Provision Note 9B.01: No Loans or advances are due from directors or other person. Further, no loan or advances are due partner, a director or member. NOTE 9C: OTHER NON-CURRENT ASSETS (unsecured and considered general partner).	ons) 44,820.56 45,865.56 ner officers of the company either se from firms or private companies	34,267.85 35,702.85 everally or jointly with any
Note 9B.01: No Loans or advances are due from directors or oth other person. Further, no loan or advances are due partner, a director or member. NOTE 9C: OTHER NON-CURRENT ASSETS (unsecured and considered g	45,865.56 her officers of the company either se from firms or private companies	35,702.85
other person. Further, no loan or advances are due partner, a director or member. NOTE 9C: OTHER NON-CURRENT ASSETS (unsecured and considered g	ner officers of the company either se from firms or private companies	everally or jointly with any
other person. Further, no loan or advances are due partner, a director or member. NOTE 9C: OTHER NON-CURRENT ASSETS (unsecured and considered g	e from firms or private companies	
OTHER NON-CURRENT ASSETS (unsecured and considered g	rood)	
•	nood)	
(also refer Note 9C 01 and (9C 02)	,00a)	
(also refer Note 90.01 and (90.02)		
Asset in respect of gratuity fund (maintained by LIC)	24,037.24	11,215.42
Security deposits	36,234.09	36,232.29
	60,271.33	47,447.71
Note 10: INVENTORIES (also refer Note 10.01) Stock in Trade Raw Materials (Construction Materials)	1,83,164.47 41,163.00 2,24,327.47	2,31,424.78 25,457.11 2,56,881.89
N. 40.04 F		2,50,001.09
Note 10.01: For method of valuation, refer Note No. 26.04.E und	der the head Accounting Policies.	
Note 11:		
TRADE RECEIVABLES		
(also refer Note 11.01 to 11.03)		
Unsecured, Considered good (considered doubtful duly provide	d for)	
a. Undisputed – considered good	7,50,564.96	6,29,710.36
b. Undisputed – considered doubtful	-	-
c. Disputed – considered good	-	-
d. Disputed – considered doubtful		
	7,50,564.96	6,29,710.36
Note 11.01: Trade receivables are subject to confirmation by cu of obtaining confirmation.	ustomers and reconciliation. The C	company is in the process

43

Note11.03: Ageing for Trade Receivables as at March 31, 2023 and March 31, 2022 is provided in Note No. 26.18. There are

partner, a director or a member.

no unbilled trade receivables.

other person. Further, no trade receivables are due from firms or private companies in which any director is a

NOTES TO ACCOUNTS FORMING PART OF THE CONSOLIDATED BALANCE SHEET AS AT 31ST MARCH, 2023

₹ (in Hundreds)

Particulars	As at 31.0	3. 2023	As at 31.	03.2022
Note 12:				
CASH AND CASH EQUIVALENTS				
(also refer Note 12.01 and 12.02)				
Cash & Cash Equivalents:				
(As per AS-3 for Cash Flow Statements)				
a) Cash in hand	1,978.77		1,458.58	
b) Cheque and DD's in hand	3,054.48		27,321.11	
c) Balance with Banks				
In Current Account	1,60,733.02	1,65,766.27	1,37,830.47	1,66,610.16
Other Bank Balances		_		
a) Bank balances earmarked as Unclaimed dividends	6,777.34		8,219.09	
 b) Term deposits with Banks pledged as Security for working capital loans etc. 	4,05,000.00		2,00,000.00	
c) In other Term Deposit with Scheduled Banks	80,000.00	4,91,777.34	2,75,000.00	4,83,219.09
		6,57,543.61	_	6,49,829.25

Note 12.01: Cash and Cash Equivalents (As per AS-3 for Cash Flow Statements) does not include term deposits kept, with the maturity period beyond 3 months, earmarked balances with banks and bank deposits held as a margin money or security against borrowings etc.

Note 12.02: The Term Deposits mentioned in "Other Bank Balances" above, represents Term Deposits maturing within 12 months amounting to ₹4,85,000 Hundreds (P.Y. ₹4,75,000 Hundreds) and maturing beyond 12 months amounting to ₹ Nil (P.Y. ₹ Nil) from the date of the Balance Sheet.

Note 13:

SHORT TERM LOANS AND ADVANCES

(also refer Note 13.01 to 13.02)

Unsecured:

Considered Good	58,868.86	19,623.23
	58,868.86	19,623.23

Note 13.01: Other Advances represent security deposits for work, building deposits, departmental deposits and advances made in the ordinary course of business which are not material in nature. These advances are subject to confirmation

Note 13.02: No Loans or advances are due from directors or other officers of the company either severally or jointly with any other person. Further, no loan or advances are due from firms or private companies in which any director is a partner, a director or a member.

Note 13.03: Details of Loans or Advances in the nature of Loans granted to related parties etc., without specifying any terms or period of repaymnet given as Note 26.14(a).

Note 14:

OTHER CURRENT ASSETS

Unsecured and considered good
Interest Receivable on Bank Deposit and Bonds

2,524.72	3,560.70
2,524.72	3,560.70



NOTES TO ACCOUNTS FORMING PART OF CONSOLIDATED STATEMENT OF PROFIT AND LOSS FOR THE YEAR ENDING 31ST MARCH, 2023

₹ (in Hundreds) **Particulars** 2022-23 2021-22 Note 15: REVENUE FROM OPERATIONS (also refer Note 15.01) Sale of Goods & Services (net of Indirect Taxes) Sale of Goods less returns 34,88,572.62 27,64,468.92 Construction contract revenue recognised 20.31.644.00 55.20.216.62 13.03.379.46 40.67.848.38 Other Operating Revenue 28,901.18 17,394.87 55.49.117.80 40,85,243.26 Note 15.01: Note No. 18.01 also forms part of this note, which may be referred to. Note 16: OTHER INCOMES (also refer Note 16.01 & 16.02) **Building Rent** 6.912.00 6.560.00 Dividend from Non-Current Investments (Non-Trade) 65.02 65.02 Interest on Income Tax Refund 1.160.37 1.510.00 Interest on Bonds held as Non Current Investment (Non-Trade) 2.350.00 1.508.45 23,759.85 Other Interest Income 21 409 85 31,092.21 32,600.66 Income of Gratuity Fund Asset 12,821.82 9,499.09 Profit on Sale of Property Plant and Equipment 635.60 44.719.06 50,870.38 Note 16.01: Interest Income represents Interest on Bank & Other deposits/advances etc. Note 16.02: Income by way of Building Rent as disclosed in the above note, represents rent on immovable property on the cancellable operating lease. Note 17: **COST OF MATERIAL CONSUMED** (also refer Note 17.01) Opening Inventory 25,457.11 11.78.728.70 6.50.819.67 Purchases 12,04,185.81 6.50.819.67 41,163.00 Less: Closing Inventory 25.457.11 11,63,022.82 6,25,362.56 Note 17.01: Raw Material Consumed as above, represents Construction Materials consumed in execution of Contract work. There are no other materials involved in the above consumption. Note 18: **PURCHASES** (also refer Note 18 01) Purchase less returns 32.49.965.02 26.83.290.90 32,49,965.02 26,83,290.90 ₹ (in Hundreds) Note 18.01: Information as to stock, purchase and sales Opening SI. No. Particulars **Purchases** Sales Closing Stock Stock **RELATING TO GOODS:** 1. Trading Stock: Current Year 1.46.631.92 5.06.903.82 6.13.038.84 1.24.472.59 a. Electrical Items Previous Year 1.13.815.23 4.37.023.69 4.78.025.93 1.46.631.92 Current Year 53,205.46 26,79,066.55 27,73,268.42 42,326.12 b. Petrol, H S Diesel & Lubricants Previous Year 43.127.54 21,75,363.80 22.36.115.68 53.205.46 Current Year 31,587.40 63,994.65 1,02,265.36 16,365.76 c. Construction Materials Previous Year 11.294.72 70.903.41 50.327.31 31.587.40

2,31,424.78

1.68.237.49

32,49,965.02

26.83.290.90

34,88,572.62

27,64,468.92

20.31.644.00

13,03,379.46

1,83,164.47

2.31.424.78

Current Year

Previous Year

Current Year

Previous Year

TOTAL

recognised

RELATING TO SERVICES:

Construction contract revenue



NOTES TO ACCOUNTS FORMING PART OF CONSOLIDATED STATEMENT OF PROFIT AND LOSS FOR THE YEAR ENDING 31ST MARCH, 2023

31ST MARCH, 2023				₹ (in Hundrode)
Particulars	202	2-23	2021	₹ (in Hundreds) I-22
Note 19: CHANGES IN INVENTORY OF STOCK IN TRADE				
(also refer Note 19.01)				
Opening Stock				
Stock in Trade		2,31,424.78		1,68,237.50
Closing Stock		, , ,		,,
Stock in Trade		1,83,164.47 48,260.31	-	2,31,424.78 (63,187.28)
Note 19.01: Note 18.01 also forms part of this note, which may be refe	erred to.		=	(12)
Note 20:				
EMPLOYEES' BENEFITS EXPENSE				
(also refer Note 20.01)				
Salaries and Wages, Incentive allowances		1,83,154.54		1,59,462.00
Sales Incentive Leave encashment		13,705.90		1 215 17
Bonus		3,269.31 10,877.74		1,315.17 9,007.86
Contribution to Provident and other funds		32,902.34		30,126.96
Gratuity Premium		10,246.67		10,223.46
Contribution to ESI		5,777.64		5,216.65
Staff Welfare Expenses		4,810.48		4,462.85
'		2,64,744.62	_	2,19,814.95
Note 20.01: Disclosure as required under Accounting Standard 15 i.e.	. Employee bene	fits is given unde	er Note No. 26.1	5.
Note 21:				
FINANCE COSTS				
Interest on Bank Overdraft		10,482.75		5,546.62
Bank Charges		1,104.51		917.76
Bank Ghargoo		11,587.26	-	6,464.39
Note 22:				
DEPRECIATION & AMORTIZATION EXPENSES				
		0.000.40		7 024 44
Depreciation on Tangible Assets (refer Note 8)		8,682.48 8,682.48	_	7,031.11 7,031.11
Note 23:				
OTHER EXPENSES				
(Also refer Note 23.01)				
Freight Inwards		3,125.35		1,813.55
Wages & Other Constructions Expenses		6,87,253.93		4,96,776.55
Repairs & Maintenance:		0,07,200.00		4,50,770.55
·	000 70		04.05	
Building Repairs	298.73	40 = 40 0=	91.05	00 500 00
Other Repairs	18,421.14	18,719.87	20,445.88	20,536.93
Payment to Auditor				
Statutory Audit	4,030.00		3,784.50	
Taxation Matters	750.00		720.00	
GST	860.40	5,640.40	817.04	5,315.32
Insurance		1,291.03		1,417.38
Directors' Sitting fees		120.00		120.00
Indirect taxes		24.57		29.02
				29.02
Bad debt written off		2,866.18		
Printing & Stationery		4,200.17		3,623.27
Light & Water Charges		3,738.32		3,422.38
Rent		3,870.00		3,600.00
Rates, Taxes and Filing Fees		2,844.62		3,237.52
Travelling Expenses		460.87		271.19
Telephone Charges		732.72		2,029.09
Legal and Professional Charges		10,405.38		8,689.95
Other Expenses		32,867.38		27,166.03
TOTAL		7,78,160.79	-	5,78,048.18
IVIAL		1,10,100.19	. =	5,10,040.18

Note 23.01: Rent as disclosed in the above note, represents rent on immovable property on the cancellable operating lease.

NOTES TO ACCOUNTS FORMING PART OF CONSOLIDATED STATEMENT OF PROFIT AND LOSS FOR THE YEAR ENDING 31ST MARCH, 2023

		₹ (in Hundreds)
Particulars	2022-23	2021-22
Note 24:		
EXCEPTIONAL ITEMS		
EXCEPTIONAL EXPENSES:		
Provision for contingencies		16,846.29
EXPENSES	-	(16,846.29)
Note 25:		
EARNING PER EQUITY SHARE		
(Also refer Note 25.01)		
a) Net Profit available for Equity shareholders	52,473.14	40,458.57
(Used as numerator)		
b) Weighted average No. of Equity Shares	17,48,698	1748698
(Used as denominator)		
c) Basic Earnings per share (a/b) in ₹ Ps.	3.00	2.31
d) No. of Equity Shares (diluted)	22,47,830	22,47,830
(Used as denominator)		
e) Diluted Earnings per share (a/d) in ₹ Ps.	2.33	1.80

Note 25.01: There are no extra ordinary items and therefore the question of calculating earning per share after adjusting such items does not arise. Out of the above 22,47,830 no of shares 10,00,000 no. of shares are of ₹10 each fully paid and 12,47,830 no of shares are of ₹10 each, ₹6 paid.

NOTES TO CONSOLIDATED BALANCE SHEET & STATEMENT OF PROFIT & LOSS FOR THE YEAR ENDING 31ST MARCH, 2023 Note 26: CORPORATE INFORMATION, SUMMARY OF SIGNIFICANT ACCOUNTING POLICIES AND OTHER DISCLOSURES

The Registered Office of Manipal Industries Limited (the "Company") is at Manipal (State: Karnataka). The main business of the Company is to undertake and execute civil construction contracts, to trade in electronic goods, Petrol/Diseel, Lubricants and related items etc. The details of Subsidiary and Associate Companies of the Company disclosed vide note 26.03. Though the Group and Associate has become the Small and Medium Sized Company during the comparative yeari.e year ending 31st March 2022, it continues to follow the Accounting Standard as applicable to Companies other than the "Small and Medium Sized Company", in accordance with rule 5 of the Companies (Accounting Standards) Rules 2021.

The amounts in this consolidated financial statement rounded off to the nearest Hundreds with two decimals thereof, except otherwise stated.

In this consolidated financial statement, the term "Group", "Group and Associate", "Holding Company" and the "Company" has been used interchangeably.

The Balance Sheet and the Statement of Profit and Loss have been prepared and presented in the format prescribed in Division I of Schedule III to Companies Act, 2013 after including therein the heads, to the extent applicable to the Company. The Statement of Cash Flows has been prepared as per the requirements of AS 3 "Cash Flows Statement". The disclosures as prescribed in Division I of Schedule III to the Companies Act, 2013 have been presented by way of notes forming part of the financial statements along with other disclosures required under Company (Accounting Standard) Rules 2021. The disclosures both under Schedule III to Companies Act 2013 and Accounting Standard are being made to the extent applicable to the Company.

26.01 Principles of Consolidation

The Consolidated Financial Statements related to Manipal Industries Limited and its Subsidiary (herein after collectively referred to as "the Group") and its Associate has been prepared on the following basis:

- i) The financial statements of the Company and its subsidiary have been combined on a line-by-line basis by adding together the book value of like items of assets, liabilities, income and expenses after fully eliminating inter-company balances and transactions and unrealized profits or losses in accordance with the Accounting Standard 21 "Consolidated Financial Statements"
- ii) Investment in subsidiary is eliminated and difference if any, between cost of investment over the net assets on the date of investment, or on the date of the financial statements immediately preceding the date of investment in subsidiary will be recognized as Goodwill or Capital Reserve as the case may be.
- iii) The difference if any, between the proceeds from disposal of investment in a subsidiary and the proportionate carrying amount of its assets less liabilities as on the date of disposal is recognized in the Consolidated Statement of Profit and Loss as the profit or loss on disposal of investment in subsidiaries.
- iv) In case of Associates (where the Company directly or indirectly through its subsidiaries holds 20% or more of equity investments), the equity investment is accounted by using "Equity Method" in accordance with Accounting Standard 23 "Accounting for Investments in Associates in Consolidated Financial Statements". The Company accounts for its share in the change in the net assets of the Associate, post-acquisition, after eliminating unrealized profits and losses resulting from transactions between the Company and its Associate to the extent of its share, through its Statement of Profit and Loss to the extent such change is attributable to the Associate's Statement of Profit and Loss, based on the available information. The difference if any, between the cost of investment in the Associate and the share of net assets at the time of acquisition of shares in the Associate is identified in the Financial Statements as Goodwill or Capital Reserve as the case may be.



- v) As per "Equity method", if the Company's share of losses of the Associate equals or exceeds the carrying amount of the Investment, the Company ordinarily discontinues recognizing its share of further losses and the Investment is reported at NIL Value. Additional losses are provided for to the extent the Company has incurred obligations or made payments on behalf of the Associate to satisfy obligations of the Associate that the Company has guaranteed or to which the Company is otherwise committed. If the Associate subsequently reports profits, the Company resumes including its share of those profits only after its share of the profits equals the share of net losses that have not been recognized.
- vi) As far as possible, the Consolidated Financial Statements are prepared using uniform accounting policies for like transactions and other events in similar circumstances and are presented in the same manner as the Company's Standalone Financial Statements

26.02 Investments other than in Subsidiary and Associate are accounted as per Accounting Standard-13 "Accounting for Investments".

26.03 Basis of preparation of Consolidated Financial Statements

a) The Subsidiary Company considered for Consolidation is:

	Name of the Company	State/Country of Incorporation and CIN	Extent of Holding and Voting Power	
			As on 31st March, 2023	As on 31st March, 2022
	TVP Consultants Limited	Tamil Nadu, India CIN: U74210TN1989PLC017726	100%	100%
)	The Associate Company co	onsidered for Consolidation is:		
	Name of the Company	State/Country of Incorporation and CIN	Extent of Holding	and Voting Power
			As on 31st March, 2023	As on 31st March, 2022

c) The Financial Statements of the Company and its Subsidiary & Associate used in consolidation are drawn up to the same reporting date as that of the Parent company, i.e. year ended March 31, 2023.

30.98%

30.98%

Karnataka, India

CIN: U09214KA1941PLC001222

26.04 Other Significant Accounting Policies

Sri Ramakrishna

Theatre Limited

b)

These policies are set out under "Significant Accounting Policies" as below:

A. Basis of Accounting and Revenue Recognition:

The Consolidated financial statements of the Group and Associate have been prepared in accordance with the Generally Accepted Accounting Principles in India to comply with the Accounting Standards specified under Section 133 of the Companies Act, 2013, read with Rule 7 of the Companies (Accounts) Rules, 2014 i.e. the Companies (Accounting Standard) Rules 2021 and the relevant provisions of the Companies Act, 2013.

The accounts are prepared under historical cost convention and all significant items of income and expenditure are accounted on accrual system of accounting. The accounting policies adopted in the preparation of the consolidated financial statements are consistent with those followed in the previous year.

Revenue from "Fixed Price" construction contracts recognized under "Percentage of Completion Method", is measured by reference to the percentage of work completed up to the date of the Balance Sheet, to the total value of work for each contract. Work-in-Progress if any, comprises of cost incurred for such contract/s, wherever such work are in the initial stages. Accordingly, the amounts due to/ from customers for contract work is being arrived at. Such dues are being disclosed as "Trade Receivables" under the head "Current Assets" or as "Advance from Customers", under the head "Current Liabilities" as the case may be.

Revenue from "Sale of Goods" is recognized when significant risks and rewards in respect of ownership are transferred to customers. Income of the nature "Interest" is recognized on the time proportionate method. "Dividend income" is recognized when the unconditional right to receive the income is established. Income by way of "Rent on Building" in respect of cancellable operating lease is recognized on accrual basis over the period of lease.

B. Use of Estimates:

The preparation of standalone financial statements in conformity with generally accepted accounting principles requires management to make estimates and assumptions that affect the reported amounts of assets & liabilities and disclosure of contingent liabilities at the date of the consolidatedfinancial statements and the results of operations during the reporting period end. Although these estimates are based upon management's best knowledge of current events and actions, actual results could differ from these estimates. The difference between the actual results and estimates are being recognized in the period in which the results are known/ materialized.

C. Tangible Assets & Depreciation (i.e. Property, Plant and Equipment):

The Group is following "Cost Model" to disclose Property, Plant and Equipment.

Freehold land is carried at historical cost. All other items of 'Property, Plant and Equipment' are stated at historical cost less accumulated depreciation and accumulated impairment losses if any. Historical cost includes expenditure that is directly attributable to the acquisition of the items such as purchase price, freight, duties and levies. Such cost includes the cost of replacing parts of the 'Property, Plant and Equipment' and the borrowing cost till the date of installation of qualifying asset and any attributable cost of bringing the asset to its working condition for its intended use.

Subsequent costs are included in the asset's carrying amount or recognized as a separate asset, as appropriate, only when it is probable that future economic benefits associated with the item will flow to the Group and the cost of the item can be measured reliably. The carrying amount of any component accounted for as a separate asset is derecognized when replaced. All other repairs and maintenance are charged to profit and loss during the reporting period in which they are incurred.

An item of 'Property, Plant and Equipment' and any significant part initially recognized is derecognized upon disposal or when no future economic benefits are expected from its use or disposal. Any gain or loss arising on recognition of the asset (calculated as the difference between the net disposal proceeds and the carrying amount of the asset) is included in the statement of profit and loss when the asset is derecognized.

Further, when each major inspection is performed, its cost is recognized in the carrying amount of the item of 'Property, Plant and Equipment' as a replacement if the recognition criteria are satisfied. Machinery spares if any, which are specific to a particular item of 'Property, Plant and Equipment' and whose use is expected to be irregular are capitalized as 'Property, Plant and Equipment'.

Spare parts if any, are capitalized when they meet the definition of 'Property, Plant and Equipment' i.e., when the Group intends to use these for more than a period of 12 months.

The Fixed Tangible Assets held by the Group does not involve decommissioning cost and the cost of removal of such assets is not material considering the size of the Group. Considering this aspect, the Group has not made any policies for capitalizing the decommissioning cost.

Depreciation on 'Property, Plant & Equipment' generally is provided on the straight line method over the useful lives of the assets in terms of Schedule II of the Companies Act, 2013. Depreciation for the assets purchased / sold during the period is proportionately charged. Improvements to buildings are amortized over the period of remaining useful life of the building. The residual values, useful lives and methods of depreciation of 'Property, Plant and Equipment' are reviewed at each financial year end and adjusted prospectively, if appropriate and under such circumstances the appropriate disclosure will be made in the notes to accounts.

D. Investments

Long Term Investments are stated at cost. Cost includes the amount of direct expenses incurred to acquire the Investment. The Group has the policy of making provisions for diminution in the value of investments to recognize decline, other than temporary. The Group does not own any immovable property held as investments and accordingly has not made any policies for such investments.

E. Inventory:

Stock of Inventory I.e. Raw Materials, Work-in-Progress, trading materials etc.are valued at lower of cost or netrealizable value adopting First in First Out Method (i.e., FIFO). Cost of inventories shall comprise all costs of purchase, costs of conversion and other costs incurred in bringing the inventories to their present location and condition. Cost also includes expenses incurred towards wages and other related items. Spare parts which do not meet definition of Property Plant and Equipment, i.e. when the Group intends to use these during the period of 12 months or less, are being considered as Inventory. The FIFO formula assumes that the items of inventory that were purchased or produced first are sold or utilized first, and consequently the items remaining in inventory at the end of the period are those most recently purchased or produced. Cost of work-in-progress (If any) is determined on the basis of cost attributable to the contract.

F. Tax on Income:

The Group has charged off the Current Income Tax to the Statement of Profit and Loss. Deferred Tax Assets/Liabilities recognized/ provided are in accordance with the Accounting Standard 22. Deferred tax is measured based on the tax rates and the tax laws enacted or substantively enacted at the Balance Sheet date, on the timing difference being the difference between the taxable income and accounting income that originate in one period and are capable of reversal in one or more subsequent period. Deferred tax Asset is recognized, subject to the considerations of prudence. Deferred tax asset so recognized, is being netted off to deferred tax liability or vice versa. Advance Income Tax Paid (including Tax deducted at source, tax paid on self-assessment or otherwise) and provision for current Income Tax (if any) are presented in the Balance Sheet after setting off the same against each other.

G. Employee Benefits:

The Group's "Retirement Benefit Plan" & "other Benefit plans" comprises of Contribution to Provident Fund, Employee State Insurance, and Gratuity and leave encashment. Contribution to provident fund and Employee State Insurance is being made at pre-determined rates and are charged to the Statement of Profit & Loss. The Group's Liability to Gratuity to employees is covered by Group Gratuity policy of Life Insurance Corporation of India and accordingly the premium paid, is charged to the Statement of Profit & Loss. Deficit/Surplus of present value of obligations (under Gratuity policy) over the fair value of Gratuity plan asset duly charged/recognized to the Statement of Profit & Loss, on year-to-year basis. Provision for leave encashment is being made on estimated basis. There are no other retirement & employee benefits being provided by the Group.

H. Borrowing Costs:

Borrowing costs are recognized as an expense in the year in which they are incurred except those which are directly attributable to acquisition/construction of qualifying fixed assets (as defined under Accounting Standard 16), till the time such assets are ready for use, in which case the borrowing costs are capitalized as part of the cost of the asset.

I. Contingent Liabilities/Assets:

Provisions involving substantial degree of estimation in measurement are recognized when there is a present obligation as a result of past events and it is probable that there will be an outflow of resources. Provisions not made in the account (which otherwise should have been made) are disclosed by way of appropriate note. Contingent liabilities (if any) are not recognized but are disclosed in the notes. Contingent assets are neither recognized nor disclosed in the consolidatedFinancial Statements.

J. Impairment of Assets:

The Group has framed the policy of impairing the asset, when carrying value of the assets exceeds its recoverable amount, under the circumstances when the Group is having the sources of information (whether internal or external) that an impairment loss may have occurred. Accordingly, impairment losses will be charged to Statement of Profit and Loss in the year in which an asset is identified as impaired. The impairment losses recognized in prior accounting periods is reversed if there has been a change in the estimate of the recoverable amount.

K. Earnings per Share:

Basic earnings per share is calculated by dividing the net profit or loss for the year attributable to equity shareholders (after deducting attributable taxes) by the weighted average number of equity shares outstanding during the year. Diluted earnings per share, if any, is computed using the weighted average number of equity shares and dilutive potential equity share outstanding during the period except when the results would be anti-dilutive.

L. Lease Transactions:

Rent paid/payable on cancellable operating lease, charged to the Statement of profit and loss on accrual basis over the term of the lease on straight line basis. Rent received/receivable on the cancellable operating lease, recognized as income on accrual basis, over the term of the lease on straight line basis.

M. Operating Cycle:

Based on the nature of activities, the Group has determined its operating cycle as 12 months for the purpose of classification of its assets and liabilities as current and non-current.

N. Cash Flow Statement:

The Group has prepared the Cash Flow Statement in compliance with the Section 129 read along with the Section 2(40) of the Companies Act, 2013. Cash flows are reported using the indirect method, whereby profit / (loss) after tax is adjusted for the effects of transactions of non-cash nature and any deferrals or accruals of past or future cash receipts or payments. The cash flows from operating, investing and financing activities of the Group are segregated based on the available information. Cash comprises cash in hand and demand deposits with banks. Cash equivalents are short-term balances (with an original maturity of three months or less from the date of acquisition) and highly liquid investments that are readily convertible into known amounts of cash and which are subject to insignificant risk of changes in value.

O. Segment Reporting:

Segment information is being decided by the management of the Company after considering the nature of business that being carried on by the Company and accordingly disclosed in this consolidated financial statement. The Company is operating in one geographical segment and accordingly furnishing of segment information on the basis of geographical basis not applicable.

P. Events occurring after the Balance Sheet Date:

Dividends if any pertaining to the financial year, but declared after the Balance Sheet, not recognized as a liability and the same is being disclosed in the notes to accounts.

26.05 Disclosure as required under Schedule III to Companies Act, 2013 is given as below:

(Amount in ₹ Hundreds)

Time and Name of the Entity	Share in Net Assets (Total Assets – Total Liabilities)		Share in Profit or (Loss)	
Type and Name of the Entity	As % of Consolidated Net Assets	Amount (₹)	As % of Consolidated Profit or Loss	Amount (₹)
PARENT				
Indian 1. Manipal Industries Ltd.	98.742 [P.Y. 98.72]	1532437.61 [P.Y. 1480272.11]	99.41 [P.Y. 104.45]	52165.50 [P.Y. 42254.35]
SUBSIDIARY	[[]	[6]	[1220 1100]
Indian	(0.002)	(36.81)	(0.07)	(37.08)
TVP Consultants Ltd.	[P.Y. 0.001]	[P.Y. 0.27]	[P.Y. (0.11)]	[P.Y. (43.71)]
ASSOCIATE	-	-	- , ,-	- , /-
Indian	1.26	19525.63	0.66	344.73
Sri Ramakrishna Theatre Ltd.	[P.Y. 1.279]	[P.Y. 19180.90]	[P.Y. (4.34)]	[P.Y. (1752.07)]
TOTAL	100 [P.Y. 100]	1551926.43 [1499453.28]	100 [P.Y. 100]	52473.15 [P.Y. 40458.57]

26.06 Details of valuation of Investments in Associate Companies as required by AS-23 "Accounting for Investments in Associates in Consolidated Financial Statements" are as follows:

(Amount in ₹ Hundreds)

	,	,
Particulars	2022-23	2021-22
Name of the Associate: Sri Ramakrishna Theatre Ltd.		
Ownership Interest	30.98%	30.98%
Original Cost of Investments	190074.32	190074.32
Amount of Goodwill on Consolidation	62321	62321
Share of Post-Acquisition Profits	19525.63	19180.90
Carrying value of investments (without considering Goodwill) in the Balance Sheet	147279.26	146934.53
Carrying value of Investments in the Balance Sheet	209599.95	209255.22

- 26.07 Goodwill on Consolidation represents amount attributable to Subsidiary Company ₹5.22 Hundreds (P.Y.: ₹5.22 Hundreds). Goodwill on Consolidation in respect ofAssociate Company amounting to ₹62321 Hundreds (P.Y.: ₹62321 Hundreds), disclosed separately as addition to carrying cost of investments in Note9A.
- 26.08 The net worth of the Subsidiary Company is fully eroded due to the losses, since the Subsidiary Company has made due provisions for reduction in the value of investment, during the earlier years. However, the Subsidiary Company has prepared the Financial Statement on a Going Concern Basis, considering the future plans of action of the investee Company. Accordingly, the management of the subsidiary company is of the opinion that the losses as aforesaid will not adversely affect the financial position of the Subsidiary Company. However, the Holding Company has made full provision for the investment made in the subsidiary company, which fully covers the loss incurred by the aforesaid Company. Considering the same, no further provision is required in the consolidated financial statements. The net worth of the Company after considering the aforesaid provision is positive. Therefore, the loss incurred by the subsidiary company will not have further financial effect on the Group.

26.09 Contingent Liability:

There are no contingent liabilities as on 31st March 2023.



26.10 List of related parties with whom the transactions have taken place during the year:

Holding Company: M/s Manipal Industries Limited and Subsidiary Company M/s TVP Consultants Limited

- Key Management Personnel: Sri T. Harish Pai, Manipal (the Technical Director)
- Relative of Key Management Personnel: Smt. Kanchana Pai
- Sri Ramakrishna Theatre Limited, Udupi (Associate Company)
- Academy of General Education, Manipal (Major Shareholder)

The details of transactions are as follows:

(Amount in ₹ Hundreds)

	Particulars	Current Year	Previous Year
A.	Remuneration paid during the year (including		
	Management contribution to PF, perquisites etc.)		
	Key Management Personnel:		
	Sri T. Harish Pai, Technical Director	16727.33	13781.32
В.	Professional charges paid during the year		
	Relative of Key Management Personnel:		
	Smt. Kanchana Pai	1200.00	1200.00
С.	Construction revenue accrued during the year		
	From Major Shareholder		
	Academy of General Education	39481.82	25484.68
D.	Amount of Trade Receivables as on reporting date		
	From Major Shareholder		
	Academy of General Education	1788.53	2374.42
Ε.	Investments held as on the Balance Sheet Date:		
	In equity shares of Associate Company		
	Sri Ramakrishna Theatre Limited		
	1,39,418 equity shares of ₹10 each fully paid		
	₹190074.32 Hundreds (P.Y.: ₹190074.32 Hundreds)	190074.32	190074.32

Related Party Transactions given above are as identified by the Management and is being arrived at after eliminating inter Company balances and transaction, as stated below:

- Investment by the Holding Company in the Subsidiary M/s TVP Consultants Limited 24,53,000 (P.Y. ₹24,53,000) equity shares of ₹10 each fully paid ₹24530 Hundreds (P.Y. ₹24530 Hundreds).
- II. Advance by the Holding Company in the Subsidiary M/s TVP Consultants Limited ₹90574.86 Hundreds (P.Y. ₹90574.86 Hundreds)
- III. Total Provisions made by the Holding Company as on the date of the Balance Sheet ₹115104.80 Hundreds (P.Y. ₹115104.80 hundreds) as below.
 - a. In respect of Investment in Subsidiary Company M/s TVP Consultants Limited ₹24530 Hundreds (P.Y. ₹24530 Hundreds) b. In respect of Advance to Subsidiary Company M/s TVP Consultants Limited Rs.90574.86 hundreds (P.Y. ₹90574.86)

Commitments with related parties:

As at year end March 31, 2023, there is no commitment outstanding with any of the related parties.

The remuneration to KMPs do not include provisions for gratuity as separate actuarial valuation are not available.

The transaction from related parties are made on terms equivalent to those that prevail in arm's length transactions. Outstanding balances at the year-end are unsecured and settlement occurs in cash.

- 26.11 The management is of the opinion that the carrying cost of the assets does not exceed its recoverable amount. Further the Group does not have any information whether internal or external, that indicates that "impairment loss may have occurred". Accordingly, the question of impairment of assets does not arise.
- 26.12 The Board is of the opinion that the assets listed under "Current and Non-Current Assets" (as included under Note No. 9B to 14) have in the ordinary course of business, value equal to the amount at which they are stated in the Balance Sheet.
- **26.13** The Group during the year is operating under one geographical segment. Hence, segment reporting on geographical basis is not applicable. However, the Group is operating under two business segments namely Trading and Construction. The business-wise segment reporting is disclosed as below:

(Amount in ₹ Hundreds)

PARTICULARS		TRADING	CONSTRUCTION	OTHERS	TOTAL
REVENUE					
External	CY	3517473.80	2031644.00	-	5549117.80
External	PY	2781863.80	1303379.46	-	4085243.26
Internal	CY	-	-	-	-
Internal	PY	-	-	-	-
TOTAL	CY	3517473.80	2031644.00	-	5549117.80
TOTAL	PY	2781863.80	1303379.46	-	4085243.26
RESULT					
Segment Result	CY	203286.31	148898.45	(37.08)	352148.18
Segment Result	PY	147464.29	151768.74	(43.71)	299189.32
Unallocable Expenditure	CY	-	-	-	271147.35
Unallocable Expenditure	PY	-	-	-	230282.41
Operating Drofit (EDIT)	CY	-	-	-	81000.83
Operating Profit (EBIT)	PY	-	-	-	68906.91
latarant 8 Financial Observa	CY	-	-	-	11587.27
Interest & Financial Charges	PY	-	-	-	6464.38

(Amount in ₹ Hundreds)

PARTICULARS		TRADING	CONSTRUCTION	OTHERS	TOTAL
Desta Defense Terr (DDT)	CY	-	-	-	69413.56
Profit Before Tax (PBT)	PY	-	-	-	62442.53
Provision for Current Tax	CY	-	-	-	14688.38
Provision for Current lax	PY	-	-	-	19431.33
(Excess)/Short Provision for Tax of	CY	-	-	-	964.41
earlier years	PY	-	-	-	-
Adjustment for Deferred Toy	CY	-	-	-	1632.36
Adjustment for Deferred Tax	PY	-	-	-	800.57
Des 64 office Tour	CY	-	-	-	52128.41
Profit after Tax	PY	-	-	-	42210.63
Ob and of Destit (Lana) of Associate	CY	-	-	-	344.73
Share of Profit (Loss) of Associate	PY	-	-	-	(1752.07)
0	CY	-	-	-	52473.14
Consolidated Profit	PY	-	-	-	40458.57
OTHER INFORMATION					
0 1	CY	281510.57	840500.08	-	1122010.65
Segment Assets	PY	317685.75	596414.43	-	914100.18
Unallocated Assets	CY	-	-	-	1019112.94
Unallocated Assets	PY	-	-	-	1067848.45
Total Assets	CY	-	-	-	2141123.59
Total Assets	PY	-	-	-	1981948.63
Commont Linkilities	CY	555.72	133860.61	95.40	134511.73
Segment Liabilities	PY	20.71	206405.62	100.72	206527.05
Unallocated Liabilities	CY	-	-	-	454685.42
Unallocated Liabilities	PY	-	-	-	275968.29
Total Liabilities	CY	-	-	-	589197.15
Total Liabilities	PY	-	-	-	482495.34
Depreciation included in	CY	-	-	-	8682.48
Segment Result	PY	-	-	-	7031.11
Significant Non-Cash Expenses (other	CY	-	-	-	
than depreciation) unallocated	PY	-	-	-	16846.29

- 26.14 a) The Groupand Associate has not granted any Loans or Advances in the nature of loans to promoters, directors, Key Managerial Personnel and related parties (as defined under Companies Act 2013) at any time during year or at any time during the comparative year-However, loans given (without any terms or period of repayment) by Holding Company to Subsidiary Company viz. M/s TVP Consultants Limited Rs.90574.86hundred (P Y Rs.90574.86hundreds)(duly provided for by the Holding Company during earlier year/s) got eliminated on consolidation. The Loans as aforesaid was given during the earlier years. This amount is being duly provided in full, in the books of accounts of the Holding Company. This amount was given without any stipulation as to terms of repayment and no interest is payable on the amount advanced. This is to be considered as disclosure as required under subsection 4 of section 186 of Companies Act 2013.
 - b) The Groupand Associate has not borrowed any amount from Banks and Financial Institutions on the basis of security of current assets other than the short-term borrowings on pledge of term deposits. The Group has not borrowed any amount from Banks and Financial Institutions for any specific purpose. The Group and Associate has not committed any default in repayment of Borrowings (including interest thereof) from Banks and Financial Institutions. The Group and Associate has not been declared as willful defaulter by any Bank or Financial Institution or any lender.
 - c) The Group and Associate has not entered into any transactions with the Companies struck off under section 248 of Companies Act 2013 either during the year or during comparative year.
 - d) No proceedings pending against the Group and Associate for holding any benami property under the Benami Transactions (Prohibition) Act 1988 and rules made thereunder. There are no transactions not recorded in the books of accounts, which necessitated the surrender or disclosure of income during the year in income tax assessments under Income Tax Act 1961. The Group has not traded and or invested in Crypto Currency or Virtual Currency during the financial year. Accordingly, the question of making any disclosure in respect of aforesaid aspects does not arise.
 - e) The management hereby represents that to the best of its knowledge and belief, no funds have been advanced or loaned or invested (either from borrowed funds or share premium or any other sources or kind of funds) by the groupor associate to or in any other person(s) or entity, including foreign entity, with the understanding, whether recorded in writing or otherwise, that the intermediary shall whether directly or indirectly lend or invest in other persons or entities identified in any manner whatsoever by or on behalf of the company (ultimate beneficiaries) or provide any guarantee, security or the like on behalf of the ultimate beneficiaries.
 - f) The management has also hereby represents that, to the best of its knowledge and belief, no funds have been received by the group and associate from any persons or entities, including foreign entities, with the understanding, whether recorded in writing or otherwise, that the group and associate shall, whether directly or indirectly lend or invest in other persons or entities identified in any manner whatsoever by or on behalf of the funding party (Ultimate beneficiaries) or provide any guarantee, security or the like on behalf of the Ultimate Beneficiaries.
 - g) The subsidiary company has not recognized the deferred tax asset and Mat Credit as a matter of prudence.



26.15 Employee Benefit:

Brief description of the Plans:

a) The Holding Company has two schemes for long-term benefits such as provident fund and gratuity. In case of funded schemes, the funds are recognized by the Income tax authorities and administered through trustees/appropriate authorities. The Holding Company's defined contribution plan is employees' provident fund (under the provisions of the Employees' Provident Funds and Miscellaneous Provisions Act, 1952) wherein the Holding Company has no further obligation beyond making the contributions.

The Holding Company is also contributing towards Employee State Insurance Plan, as per statutory requirements, wherein the Holding Company has no further obligation beyond making the contributions.

The Holding Company is also providing employee benefit by way of encashment of earned leave. The provision for the same has been made on estimated basis. The amount involved thereon is not material, considering the size of the Holding Company. The Holding Company has not opted for actuarial valuation, considering the cost involved and also the concept of materiality.

The Holding Company's defined benefit plan is gratuity.

There is no employee cost in the Subsidiary Company and accordingly all the information in this note pertains to Holding Company.

b) Charge to the Statement of Profit and Loss based on contributions:

The Holding Company's contribution to Provident Fund charged to Statement of Profit and Loss during the year is ₹32902.34 Hundreds(P.Y.: ₹30126.96Hundreds) (which includes other charges such administration charges etc.)

The Holding Company's Contribution to Employee State Insurance Plan charged to Statement of Profit and Loss during the year is ₹5777.64Hundreds(P.Y.: ₹5216.65 Hundreds)

The details of provision for leave encashment of Holding Company are as under: Provision as on 1st day of April 2022 is ₹11200.15 Hundreds (P.Y.: ₹11558.03 Hundreds). Amount charged to the Statement of profit &loss during the year is ₹3269.31 Hundreds (P.Y.: ₹1315.17 Hundreds). Actual payment during the year: ₹1084.60 Hundreds (P.Y.: ₹1673.05 Hundreds) Provision as on 31st day of March 2023 ₹13384.86 Hundreds (P.Y.: ₹11200.15 Hundreds).

The amount of premium contributed to LIC of India towards Group Gratuity Premium is ₹10246.67 Hundreds (P.Y.: ₹10223.46 Hundreds).

c) The disclosures for defined gratuity benefit plans based on actuarial reports obtained from Life Insurance Corporation of India as on 31.03.2023 is given as under: (Amount in ₹ Hundreds)

2022-23 2021-22 Principal actuarial assumptions used: Discount rate (p.a.) 7.25% 7.00% Salary Escalation 4.21% 5.00% ₹ Changes in present value of obligation: Opening value of obligations 74647.24 86494 44 41444.04 Current service cost 3469.34 6054.61 Interest cost 5411 92 Actuarial loss/(gain) (5209.40)(4068.31)Benefits paid (7782.98) (17977.50) Closing value of obligations 70536.12 74647 24 Changes in Fair Value of Assets: Opening fair value of plan assets 85862 65 88210 77 Expected/Actual return on plan assets 6244.51 6149.57 Contributions by employer 9479.82 10249.17 Benefits paid (7782.98)(17977.50)Closing fair value of plan assets 94573.35 85862.66 Fair value of Assets: 85862.65 88210.77 Fair value of plan assets as at beginning of the Year 6149.57 Actual return on plan assets 6244.51 Contributions 10249.17 9479.82 Benefits Paid (7782.98) (17977.50) Fair value of plan assets as at year end 85862 66 94573.35 Funded Status 11215.42 24037.23 Actuarial Gain/Loss recognized Actuarial (Gain)/Loss on Obligations 5209.40 4068.31 Actuarial (Gain)/Loss for the year- plan assets Nil Actuarial (Gain)/Loss on Obligations (4068.31) (5209.40) Actuarial (Gain)/Loss recognized in the year (5209.40)(4068.31)Amount Recognized in the Balance Sheet: 74647.24 Present value of obligations as at year end 70536.12 Fair value of plan assets as at year end 94573.35 85862.66 Funded Status 11215.425 24037 23 Net asset/(liability) recognized 24037.23 11215.42 Expenses Recognized in the Statement of Profit and Loss: 3469.34 4144 00 Current Service cost Interest Cost 5411.92 6054 61 (6149.57) Expected return on plan assets (6244.51)Net actuarial loss/(gain) recognized in the current year (5209.40) (4068.31) Effect of the limit in Para 59(b) of AS 15 Total expense (2572.65 (192.70)

(*) Information not furnished by Life Insurance Corporation of India.

The Holding Company has written to Life Insurance Corporation of India to furnish information of the Defined Gratuity Benefit Plan, in the manner required under Accounting Standard 15. Accordingly, the Life Insurance Corporation of India has given the information as given above, which has been relied by the Auditors.

The details of Funded status (net Asset/Liability recognised etc.) for the last five financial years is as below: (Amount in ₹ Hundreds)

Particulars	2022-23	2021-22	2020-21	2019-20	2018-19
Closing value of obligation	70536.12	74647.24	86494.44	84518.82	86776.70
Closing fair value of plan assets	94573.35	85862.66	88210.77	80366.10	75553.13
Net asset/(liability) recognized	24037.23	11215.42	1716.33	(4152.72)	(11223.57)

26.16 The ratio analysis as required under Division I of Schedule III of Companies Act, 2013 disclosed as below:

Name of the ratio	Numerator	Denominator	FY 2022-23	FY 2021-22	% of Variance	Reasons for Variance
Current Ratio:	Current Assets	Current Liabilities	2.98	3.35	(11.04)	Not Applicable
Debt equity Ratio:	Total Debt	Shareholders Equity	NA	NA	NA	Not applicable
Debt service coverage Ratio (refer note below)	Earnings available for debt service	Debt service	NA	NA	NA	Not applicable
Return on equity Ratio:	Profit for the year	Average Shareholders Equity	0.0344	0.0374	(7.92)	Not applicable
Inventory or stock turnover Ratio:	Cost of goods sold/ sales	Average inventory	18.54	15.27	21.44	Not applicable
Receivables Turnover Ratio:	Net credit sales	Average account receivables	8.04	7.64	5.31	Not applicable
Payable Turnover Ratio:	Net credit purchase	Average trade payables	23.67	20.05	18.04	Not applicable
Net capital Turnover Ratio:	Net sales	Working capital	4.93	3.73	32.05	Rate of Increase in Sales is more than the rate of increase in working capital
Net profit Ratio:	Profit for the year	Net sales	0.00946	0.00990	(4.52)	Not Applicable
Return on capital employed Ratio:	Profit before interest on Long Term Borrowings if any	Capital employed	0.0337	0.0269	25.20	Rate of increase in profit is more than rate of increase in Capital employed
Return on investment:	Income generated from investments	Time weighted average investments	0.00448	0.00303	47.91	Due to increase in return earned on bonds

Notes:

- a) Ratios as above are being disclosed as Number of Times and the variance is being disclosed in terms of percentage.
- b) Reason for variance is being given, where the percentage of variance is 25% or more. The Company has arrived at the ratios as above, considering the nature of activities that being carried on by the Company.
- c) The Debt Equity Ratio and Debt Coverage Ratio are considered to be not applicable, since there are no long-term debts.
- d) Capital employed is sum total of Tangible net worth, Long Term debt if any and Deferred tax liability as reduced by deferred tax asset if any.
- e) Average Investments are being arrived at before considering the diminution in the value of investments and after considering the elimination.
- 26.17 Impact of COVID-19 Global Pandemic:

The activity of the Company is not effected by the outbreak of Corona Virus (Covid-19), considering the fact that the Corona Virus is totally controlled in India due to the timely action taken by the Government and also due to effective Vaccination Program.

26.18 The ageing schedule of Trade Receivables at March 2023 and March 2022 are given as below:

a) As at March 2023

(Amount in ₹ Hundreds)

	Ou					
Particulars of Trade Receivables	< 6 Months	6 Months to 1 Year	1-2 Years	2-3 Years	More than 3 Years	Total
i) Undisputed-Considered good	746075.07	3180.62	640.08	0.00	669.19	750564.96
ii) Undisputed-Considered Doubtful	-	-	-	-	-	-
iii) Disputed-Considered good	-	-	-	-	-	-
iv) Disputed-Considered doubtful	-	-	-	-	-	-
	746075.07	3180.62	640.08	0.00	669.19	750564.96

b) As at March 2022

(Amount in ₹ Hundreds)

	Ou					
Particulars of Trade Receivables	< 6 Months	6 Months to 1 Year	1-2 Years	2-3 Years	More than 3 Years	Total
i) Undisputed-Considered good	624063.28	737.21	1647.27	57.66	3204.94	629710.36
ii) Undisputed-Considered Doubtful	-	-	-	-		-
iii) Disputed-Considered good	-	-		-	-	-
iv) Disputed-Considered doubtful	-	-		-	-	-
	624063.28	737.21	1647.27	57.66	3204.94	629710.36



26.19 The ageing schedule of Trade Payables at March 2023 and March 2022 are as below:

a) As at March 2023

(Amount in ₹ Hundreds)

Particulars for Trade	Outstanding	Outstanding from following periods from due date of payment					
Payables	Less than 1 year	Less than 1 year 1-2 years 2-3 years More than 3 years					
i) MSME	-	-	-	-	-		
ii) Others	145676.72	-	-	5028.11	150704.83		
iii) Disputed-MSME	-	-	-	-	-		
iv) Disputed-Others	-	-	-	-	-		
Total	145676.72			5028.11	150704.83		

b) As at March 2022

Particulars of Trade Payables	Outstanding	Total			
Farticulars of Trade Payables	Less than 1 year	1-2 Years	2-3 Years	More than 3 years	Iotai
i) MSME	-	-	-	-	-
ii) Others	215918.03	108.24	544.41	5633.45	222204.13
iii) Disputed-MSME	-	-	-	-	-
iv) Disputed-Others	-	-	-	-	-
Total	215918.03	108.24	544.41	5633.45	222204.13

- 26.20 No amounts are required to be transferred to the credit of Investor education and Protection Fund, except the unclaimed divided of ₹1435.33 Hundreds (P.Y.: ₹1759.22 Hundreds) which the Company has remitted to the aforesaid fund within the prescribed time.
- **26.21** The Group and its Associate has, in all material respects, an adequate internal financial controls system over financial reporting and such internal financial controls over financial reporting were operating effectively as on 31st March 2023.
- 26.22 There are no pending litigations that would impact the financial position of the Group and the Associate in the financial statement.
- 26.23 The Group and its Associate did not have any long-term contracts including derivatives contracts for which there were any material foreseeable losses.
- 26.24 The salient features of the Subsidiary and Associate as required under Section 129(3) of Companies Act 2013 read with rule 5 of Companies (Accounts) Rules 2014 in form AOC-1 is given separately.
- 26.25 Previous year's figures are regrouped, re-arranged or reclassified wherever necessary or relevant.

As per our report of even date For PAI NAYAK & ASSOCIATES

Chartered Accountants
Registration Number: 009090S

 Sd/ Sd/

 T. Ashok Pai
 T. Harish Pai

 Director
 Technical Director

 DIN: 00104379
 DIN: 00332817

CA AMMUNJE VENKATESH NAYAK

Partner

Sd/-

Membership Number: 204685

Place: MANIPAL Date: 28th August, 2023



FORM NO. AOC - 1

(Pursuant to sub-section (3) of Section 129 of the Act and Rule 5 of the Companies (Accounts) Rules, 2014) Statement containing the salient features of financial statements of Subsidiary/Associate Companies

Part "A": Subsidiaries

(Amount in ₹ Hundreds)

Reserves & Surplus (115141.67) Total Assets 58.59 Total Liabilities 90670.26 Investments See note below Turnover Nii Profit/(Loss) before Tax (37.08) Provision for Tax 0 Profit/(Loss) after Tax (37.08) Proposed Dividend -		
Reserves & Surplus (115141.67) Total Assets 58.59 Total Liabilities 90670.26 Investments See note below Turnover Nii Profit/(Loss) before Tax (37.08) Provision for Tax 0 Profit/(Loss) after Tax (37.08) Proposed Dividend -	Name of Subsidiary Company	T V P Consultants Ltd.
Total Assets 58.59 Total Liabilities 90670.26 Investments See note below Turnover Nil Profit/(Loss) before Tax (37.08) Provision for Tax 0 Profit/(Loss) after Tax (37.08) Proposed Dividend -	Issued & Subscribed Capital	24530.00
Total Liabilities 90670.26 Investments See note below Turnover Nil Profit/(Loss) before Tax (37.08) Provision for Tax 0 Profit/(Loss) after Tax (37.08) Proposed Dividend -	Reserves & Surplus	(115141.67)
Investments See note below Turnover Nil Profit/(Loss) before Tax (37.08) Provision for Tax 0 Profit/(Loss) after Tax (37.08) Proposed Dividend -	Total Assets	58.59
Turnover Nil Profit/(Loss) before Tax (37.08) Provision for Tax 0 Profit/(Loss) after Tax (37.08) Proposed Dividend -	Total Liabilities	90670.26
Profit/(Loss) before Tax (37.08) Provision for Tax 0 Profit/(Loss) after Tax (37.08) Proposed Dividend -	Investments	See note below
Provision for Tax 0 Profit/(Loss) after Tax (37.08) Proposed Dividend -	Turnover	Nil
Profit/(Loss) after Tax (37.08) Proposed Dividend -	Profit/(Loss) before Tax	(37.08)
Proposed Dividend -	Provision for Tax	0
	Profit/(Loss) after Tax	(37.08)
% of shareholding 100.00%	Proposed Dividend	-
	% of shareholding	100.00%

Note: Investments made ₹1,33,97,737/- is not disclosed since the company has made full provision for the diminution in the value.

Part "B": Associates and Joint Ventures

(Amount in ₹ Hundreds)

Name of Associate Company	Sri Ramakrishna Theatre Limited
Latest audited Balance Sheet Date	31.03.2023
2. Shares of Associate held by the company on the year end:	
Number of shares	1,39,418
Amount of Investment in Associate	190.08
Extent of Holding %	30.98%
3. Description of how there is significant influence	Due to percentage of Share Capital
4. Reason why the associate is not consolidated	NA
5. Networth attributable to shareholding as per latest audited Balance Sheet	147279.26
6. Profit/Loss for the year:	
i. Considered in Consolidation	344.73
ii. Not considered in Consolidation	NA-

Sd/- Sd/-

T. Harish Pai
Technical Director
DIN: 00332817

T. Ashok Pai
Director
DIN: 00104379

Place: MANIPAL Date: 28.08.2023

BOOK-POST

Annual Report 2022 - 2023 **60**th

If undelivered, please return to :

MANIPAL INDUSTRIES LIMITED REGD. OFFICE: MANIPAL HOUSE MANIPAL – 576 104